
2015 Budget

County of Greene, Missouri



Greene County Commission

Robert Cirtin Presiding Commissioner Commissioner District 1 Commissioner District 2

Harold Bengsch

Roseann Bentley

Appropriation Order



IT IS FURTHER ORDERED, of the \$2,087,397 anticipated revenues, \$2,186,656 is hereby appropriated, apportioned, and set aside for the payment of proposed expenditures of the Developmentally Disabled Fund.

IT IS FURTHER ORDERED, of the \$13,247,838 anticipated revenues, \$14,754,976 is hereby appropriated, apportioned, and set aside for the payment of proposed expenditures of the Springfield – Greene County Library Fund.

Done this 30th day of January, 2015 in Springfield, Missouri, County of Greene.

THE GREENE COUNTY COMMISSION

Robert Cirtin Harold Bengsch Roseann Bentley
Presiding Commissioner Commissioner District 1 Commissioner District 2

ORDER OF THE GREENE COUNTY COMMISSION SPRINGFIELD, MISSOURI

DATE ISSUED: January 30, 2015

SUBJECT: APPROPRIATION ORDER

WHEREAS, the Greene County Commission has reviewed the budget recommendations of the Greene County Budget Officer: and

WHEREAS, the Greene County Commission held two duly advertised public hearings on November 13, 2014 and January 30, 2015 regarding the proposed 2015 budget; and

WHEREAS, the Greene County Commission considered the 2015 budget recommendations and public comments;

IT IS HEREBY ORDERED, that the tentative tax rate for the year 2015 be set at \$.1288 per \$100 of assessed valuation for the General Revenue Fund. This tax levy should generate estimated property tax revenue for \$6,651,900. This revenue along with sales tax, transfers, and other revenues should generate \$35,669,947 available for appropriation in 2015.

IT IS FURTHER ORDERED, adjudged and decreed that \$37,780,114 is hereby appropriated, apportioned, and set aside for the payment of proposed expenditures of the General Revenue Fund, Fund 101.

IT IS FURTHER ORDERED, that the tentative tax rate for the year 2015 be set at \$.1288 per \$100 of assessed valuation for the Road and Bridge Fund. This tax levy should generate estimated property tax revenue for \$6,651,900. This revenue along with sales tax, transfers, and other revenues should generate \$25,928,549 available for appropriation in 2015.

IT IS FURTHER ORDERED, adjudged and decreed that \$26,646,267 is hereby appropriated, apportioned, and set aside for the payment of proposed expenditures of the Road and Bridge Fund, Fund 201.

IT IS FURTHER ORDERED, of the \$1,992,736 anticipated revenues, \$1,992,736 is hereby appropriated, apportioned, and set aside for the payment of proposed expenditures of the Assessment Fund, Fund 202.

IT IS FURTHER ORDERED, of the \$681,000 anticipated revenues plus prior year surplus \$515,000, \$1,196,000 is hereby appropriated, apportioned, and set aside for the payment of proposed expenditures of the Real Property Improvement Fund, Fund 203.

IT IS FURTHER ORDERED, of the \$5,950,600 anticipated revenues, \$5,814,000 is hereby appropriated, apportioned, and set aside for the payment of proposed expenditures of the E-911 Fund, Fund 204.

IT IS FURTHER ORDERED, of the \$1,329,397 anticipated revenues, \$272,582 is hereby appropriated, apportioned, and set aside for the payment of proposed expenditures of the Sewer District Fund, Fund₃205.

IT IS FURTHER ORDERED of the \$13,839,950 anticipated revenues, \$13,839,950 is hereby appropriated, apportioned, and set aside for the payment of proposed expenditures of the Law Enforcement Sales Tax I (LEST I) Fund, Fund 206.

IT IS FURTHER ORDERED, of the \$11,938,915 anticipated revenues plus prior year surplus of \$209,279, \$12,148,194 is hereby appropriated, apportioned, and set aside for the payment of proposed expenditures of the Parks Fund, Fund 207.

IT IS FURTHER ORDERED, of the \$2,225,700 anticipated revenues plus prior year surplus of \$250,000, \$2,475,700 is hereby appropriated, apportioned, and set aside for the payment of proposed expenditures of the Senior Services Fund, Fund 208.

IT IS FURTHER ORDERED, of the \$6,385,537 anticipated revenues, \$6,210,621 is hereby appropriated, apportioned, and set aside for the payment of proposed expenditures of the Law Enforcement Sales Tax II (LEST II) Fund, Fund 216.

IT IS FURTHER ORDERED, of the \$425,050 anticipated revenues, \$425,000 is hereby appropriated, apportioned, and set aside for the payment of proposed expenditures of the Drug Court Fund, Fund 222.

IT IS FURTHER ORDERED, of the \$92,000 anticipated revenues, \$0 is hereby appropriated, apportioned, and set aside for the payment of proposed expenditures of the 31st Judicial Circuit Surcharge Fund, Fund 223.

IT IS FURTHER ORDERED, of the \$35,000 anticipated revenues, \$35,000 is hereby appropriated, apportioned, and set aside for the payment of proposed expenditures of the Circuit Court Office Fund, Fund 224.

IT IS FURTHER ORDERED, of the \$332,550 anticipated revenues, \$136,342 is hereby appropriated, apportioned, and set aside for the payment of proposed expenditures of the Inmate Security Fund, Fund 227.

IT IS FURTHER ORDERED, of the \$10 anticipated revenues, \$0 is hereby appropriated, apportioned, and set aside for the payment of proposed expenditures of the Family Dependency Treatment Fund, Fund 229.

IT IS FURTHER ORDERED, of the \$62,010 anticipated revenues plus prior year surplus \$7,190, \$69,200 is hereby appropriated, apportioned, and set aside for the payment of proposed expenditures of the LEPC Fund, Fund 232.

IT IS FURTHER ORDERED, of the \$380,100 anticipated revenues, \$576,064 is hereby appropriated, apportioned, and set aside for the payment of proposed expenditures of the Collector Tax Maintenance Fund, Fund 233.

IT IS FURTHER ORDERED, of the \$68,605 anticipated revenues, \$43,378 is hereby appropriated, apportioned, and set aside for the payment of proposed expenditures of the PA Administrative Handling Cost Fund, Fund 234.

IT IS FURTHER ORDERED, of the \$50,972 anticipated revenues, \$49,145 is hereby appropriated, apportioned, and set aside for the payment of proposed expenditures of the Prosecuting Attorney Delinquent Tax Fund, Fund 235.

IT IS FURTHER ORDERED, of the \$3,770 anticipated revenues plus prior year surplus \$2,230, \$6,000 is hereby appropriated, apportioned, and set aside for the payment of proposed expenditures of the Prosecuting Attorney Training Fund, Fund 236.

IT IS FURTHER ORDERED, of the \$167,104 anticipated revenues, \$142,800 is hereby appropriated, apportioned, and set aside for the payment of proposed expenditures of the Recorders User Fund, Fund 237.

IT IS FURTHER ORDERED, of the \$1,000 anticipated revenues, \$1,000 is hereby appropriated, apportioned, and set aside for the payment of proposed expenditures of the Courthouse Administration Fund, Fund 238.

IT IS FURTHER ORDERED, of the \$42,000 anticipated revenues, \$42,000 is hereby appropriated, apportioned, and set aside for the payment of proposed expenditures of the Shelter for Victims Fund, Fund 239.

IT IS FURTHER ORDERED, of the \$96,500 anticipated revenues, \$96,500 is hereby appropriated, apportioned, and set aside for the payment of proposed expenditures of the Sheriff Fee Fund, Fund 241.

IT IS FURTHER ORDERED, of the \$159,315 anticipated revenues, \$161,695 is hereby appropriated, apportioned, and set aside for the payment of proposed expenditures of the Sheriff Federal Grants Fund, Fund 242.

IT IS FURTHER ORDERED, of the \$16,000 anticipated revenues, \$16,000 is hereby appropriated, apportioned, and set aside for the payment of proposed expenditures of the Sheriff DARE Project Fund, Fund 243.

IT IS FURTHER ORDERED, of the \$77,704 anticipated revenues, \$25,000 is hereby appropriated, apportioned, and set aside for the payment of proposed expenditures of the Sheriff Justice Forfeiture Fund, Fund 244.

IT IS FURTHER ORDERED, of the \$20,000 anticipated revenues, \$20,000 is hereby appropriated, apportioned, and set aside for the payment of proposed expenditures of the Sheriff K-9 Fund, Fund 245.

IT IS FURTHER ORDERED, of the \$20,000 anticipated revenues, \$20,000 is hereby appropriated, apportioned, and set aside for the payment of proposed expenditures of the Sheriff Training Fund, Fund 246.

IT IS FURTHER ORDERED, of the \$6,636 anticipated revenues plus prior year surplus \$364, \$7,000 is hereby appropriated, apportioned, and set aside for the payment of proposed expenditures of the Sheriff POST Commission Fund, Fund 247.

IT IS FURTHER ORDERED, of the \$333,295 anticipated revenues, \$425,073 is hereby appropriated, apportioned, and set aside for the payment of proposed expenditures of the Sheriff Revolving Fund, Fund 248.

IT IS FURTHER ORDERED, of the \$104,508 anticipated revenues, \$78,400 is hereby appropriated, apportioned, and set aside for the payment of proposed expenditures of the Election Services Fund, Fund 251.

IT IS FURTHER ORDERED, of the \$3,601,200 anticipated revenues, \$3,601,200 is hereby appropriated, apportioned, and set aside for the payment of proposed expenditures of the School Fund, Fund 254.

IT IS FURTHER ORDERED, of the \$3,021,427 anticipated revenues, \$3,152,053 is hereby appropriated, apportioned, and set aside for the payment of proposed expenditures of the Bond Fund, Fund 301.

Greene County Information



History of Greene County, Missouri and Seal

History

When Greene County was organized on January 2, 1833 it was on the edge of the frontier, bordered by the vast unsettled lands known as the Indian Territory. Its original limits were the western and southern boundaries of the state, the Gasconade River on the east, and the Osage River on the north. The County's name came from Revolutionary War hero, Nathanael Greene.

The first session of the Greene County court was convened in 1833 in John Polk Campbell's cabin. In 1837, the county court approved an appropriation of \$3,250 for the construction of a two-story stone building in the center of the public square.

By 1858, the County had again outgrown the small courthouse and a site on the northwest corner was selected for a new courthouse. During the Civil War, troops from both Union and Confederate Armies used the courthouse as a hospital, prison, and barrack.

As Greene County moved into the 20th century, plans were made to build a new courthouse on the northeast corner of Boonville Avenue and Central Street. Moving the courthouse from its traditional public square location aroused controversy. The new building was opened in 1912.

Eighty years later the 1912 courthouse could no longer house the services of a modern county government. County Commissioners prepared to construct a Judicial Courts Facility north of the Historic Courthouse at a cost of \$8.2 million. All judicial functions of county government moved into the Judicial Courts Facility in 1996. A justice center capable of housing 500 inmates was completed in 2001.

Seal

The design for the Greene County Seal combines traditional symbols, which would have been used in the early 1800s, with a bold design more in keeping with today's tastes.

In the center of the Seal, between the unfurling flags of the United States and the State of Missouri, is the heraldic shield of loyalty.

The shield consists of three fields, upon each is a fasces, representing the three commissioners of the county. A "fasces" was carried by Roman Magistrates as the symbol of their office.

Above the shield is the native Ozark Oak Tree representing the qualities of strength, longevity, and growth.

The tips of the unfurling flags frame the date of the founding of Greene County, 1833. Within the same circle as the words "Greene County", is the motto of the State of Missouri,

"Let the will of the people be the supreme law".

This circle is encompassed by a wreath of oak leaves and acorns. The oak leaf clusters are the symbols of recognition of the people and each acorn represents a municipal township.

The wreath intertwines at the top and bottom to show the unity between the people and the government of Greene County, Missouri.

Information About Greene County, Missouri

GREENE COUNTY INFORMATION

- Statutory first class county
- All laws come from state legislature
- Vote of people required to change from Statutory to Home Rule Charter
- \$4,426,895,697 assessed valuation
- Covers 433,829 acres (677.86 sq. miles)
- 1284 miles of road
- 213 bridge structures of 20' or more
- 656 bridge structures under 20'
- 959 platted subdivisions
- 22 elected officials providing administrative, law enforcement, and judicial services

ASSESSOR

Appraises and maintains records of all real and personal property in the County

AUDITOR

- Audits all funds held by offices of the County
- Acknowledges availability of funds for purchase requisitions
- Prepares monthly expenditure reports
- Prepares annual financial statements
- Prepares a statement of historical revenues and expenditures to enable the Budget Officer to arrive at a reasonable estimate of anticipated revenues and necessary expenses in preparation of County budget.

CIRCUIT CLERK

- Maintains all records of the Circuit Court
- Collects child support payments

CIRCUIT COURT

- Ten judges
- Salaries paid by state (office space and supplies paid by County)
- Process criminal and civil cases
- Process appeals from non-judicial decision making bodies
- Process misdemeanors, traffic violations, preliminary hearings, landlord/tenant cases, and cases assigned from circuit court, etc.
- Processes small claim court cases (up to \$1,500)
- Oversees juvenile services (salaries paid by County)
- Oversees bailiffs (salaries paid by County)

COLLECTOR OF REVENUE

- Collects and distributes all personal and real property taxes and other lawful taxes for political subdivisions within County government (schools, library, fire districts, etc.)
- Issues County merchant licenses

COUNTY CLERK

- Chief election official
- Maintains county commission records
- Maintains voter registration rolls
- Trains poll workers
- Registers candidates for filing for office
- Prints and distributes ballots
- Certifies election results
- Maintains records of professional licenses
- Issues liquor licenses
- Receives applications for notary publics
- Determines and certifies tax levy information

COUNTY COMMISSION

- Presiding Commissioner
- Two Associate Commissioners
- Approves/adopts annual budget
- Approves general revenue and road and bridge expenditures
- Maintains county roads and bridges
- Purchase and maintenance of county vehicles
- Departments under the County Commission
 - County Administrator
 - Budget Office
 - Building Operations
 - Emergency Management
 - General Services
 - Human Resources
 - Information Systems
 - Pre-Trial Services
 - Public Information Office
 - o Purchasing
 - o Resource Management
 - o Road and Bridge

PROSECUTING ATTORNEY

Prosecutes violators of the law (felonies, misdemeanors, bad checks, traffic citations, non-support cases, etc.)

PUBLIC ADMINISTRATOR

Administers estates and guardianships of indigents and clients

RECORDER OF DEEDS

- Records deeds
- Maintains subdivision plats
- Maintains UCC filings
- Maintains military discharges
- Issues marriage licenses

SHERIFF

- Chief law enforcement officer
- Oversees jail

TREASURER

- Custodian of County revenues
- Maintains records and reports on revenues and expenditures

Budget Calendar and Process

Greene County's budget process is regulated by the Missouri Statutes (RSMO 50.525-50.641). Greene County is a first class county with a County Commission appointed Budget Officer.

The annual budget process begins in June with the distribution of information packets to the Officeholders and Department Heads, and revising the previous year's accounting software. The informational packets include any salary and benefit information needed for requests to be submitted, and any forms needed outside of the accounting system. Budget software training Officeholders and Department Heads begins at the end of June and beginning of July. The Budget Office meets with the Commission, Officeholders, and Department Heads as needed to help with budget request submissions. Between June and September 1, the Budget Office develops preliminary revenue projections.

The Circuit Court is required to meet with the County Commission no later than August 15 to discuss their budget request. All other requests are due to the Budget Officer on or before September 1. If an office or department does not submit their budget request by September 10, the Budget Officer shall make the request for them. During September and October, the Budget Office meets with Officeholders, Department Heads, and staff to compile a Recommended Budget. The Recommended Budget is presented to the County Commission no later than November 15.

Public Hearings are conducted between late November and early January. The County Commission makes final adjustments to the budget and formally adopts the budget no later than January 10 (or January 30, in election years.)

- **June:** County Budget Office conducts annual budget training and distributes budget instructions and information to Officeholders and Department Heads.
- July and August: Officeholders and Department Heads input budget requests into the accounting software.
- August 15th: Statutory meeting deadline for Circuit Court and County Commission to meet regarding the Circuit Court and Circuit Clerk budget submission.
- **Sept 1**st: Statutory deadline for submitting budget requests to Budget Officer.
- **September 10**th: Budget Officer prepares and submits budget requests for offices or departments having not submitted requests.
- **September and October:** County Budget Officer reviews budget requests and meets with Officeholders and Department Heads, as well as the County Commission, as necessary.
- November 15th: Statutory deadline for Budget Officer to present Recommended Budget to County Commission.
- November 15th through January 10 (January 30): Public Hearings held regarding the Recommended Budget.
- **January 10th:** Statutory deadline for adoption of budget by the County Commission. (The statutory deadline is January 10 except in a year in which a County Commissioner is elected. In those years, the deadline is January 30.)

Fiscal and Budget Policies

Reserves:

- The County will maintain an undesignated fund balance equal to three months of operations.
- The County will strive to maintain a balance of \$1 million in a liability reserve account to help minimize the impact of an unfavorable judgment against the County.
- The County will strive to maintain a balance in the group health insurance premium account of 25% of the annual premium. The reserve may be utilized to assist in funding large increases in group health insurance, which are beyond the operating budget to absorb.

Revenues:

- The County will maintain a stable and diversified revenue base.
- The annual property tax levy will be set by the County Commission in accordance with Article X of the Missouri Constitution, ("Hancock Amendment"), and Chapter 137 of the Revised Statutes of Missouri at the maximum amount allowed.
- The County will structure fees to assess the cost of service to end users within provision of the Revised Statutes of Missouri.

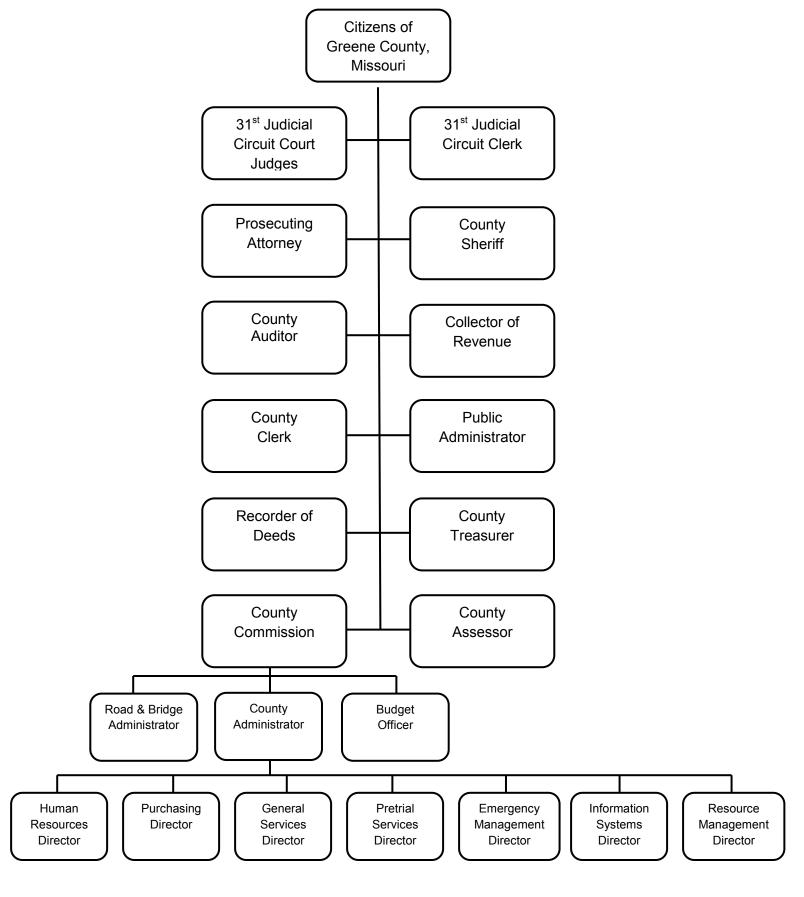
Operating Budget:

- The County will not allow operating expenditures to exceed projected revenues.
- Major capital purchases will be funded from the undesignated fund balance.

Employee Hiring:

In 2013, a revised Hiring Policy was adopted by the County Commission, which sought to conserve funds which the General Fund and provide fiscal guidance to all other funds according to each Fund's financial stability. The Hiring Policy was revised again in October 2014. It is recommended that this policy be extended for the 2015 budget year.

County Office Organizational Chart



County Office Directory


31 st Judicial Court		417-868-4078
Michael Cordonnier, Div. I Circuit Judge	Judicial Court	417-868-4086
David Jones, Div. 2 Circuit Judge	Judicial Court	417-868-4080
Dan Conklin, Div. 3 Circuit Judge	Judicial Court	417-868-4089
Thomas E. Mountjoy, Div. 4 Circuit Judge	Judicial Court	417-868-4837
Calvin Holden, Div. 5 Circuit Judge	Judicial Court	417-868-4099
Dan Imhof, Div. 21 Assoc. Circuit Judge	Judicial Court	417-868-4107
	Judicial Court Judicial Court	
Jason Brown, Div. 22 Assoc. Court Judge	Judicial Court	417-868-4095
Mark Fitzsimmons, Div. 23 Assoc. Court Judge	Judicial Court	417-868-4095
Mark A. Powell, Div. 24 Assoc. Court Judge	Judicial Court	417-829-6546
Ron Carrier, Div. 26 Assoc. Court Judge	Judicial Court	417-829-6605
Peggy Davis, Drug Court Commissioner	Judicial Court	417-868-4802
Sue Chrisman, Family Court Commissioner 1	Judicial Court	417-868-4800
Scott Tinsley, Family Court Commissioner 2	Judicial Court	417-868-4180
Jeff Marquardt, Family Court Commissioner 3	Judicial Court Judicial Court	417-829-6084
John Lukachick, Family Court Commissioner 4	Judicial Court	417-868-4027
Carol Aiken, Probate Court Commissioner	Judicial Court	417-868-4074
Thomas Barr, Circuit Clerk	Judicial Court	417-868-4899
Jerry Moyer, Court Administrator	Judicial Court	417-868-4088
	Judicial Court	
Court Courties	Judicial Court	417-829-6281
Court Security	Judicial Court	417-868-4819
Jury Hotline	Judicial Court	417-868-4821
Jury Management	Judicial Court	417-868-4101
Assessor, Rick Kessinger	Historic Courthouse	417-868-4120
Auditor, Cindy Stein	Historic Courthouse	417-868-4115
Budget Office, Vacant, Budget Officer	Administrative Building	417-868-4033
Building Operations, David Dunn, Director	Building Maintenance	417-868-4015
Building Regulations, David O'Dell, Director	Historic Courthouse	417-868-4873
County Administrator, Vacant	Historic Courthouse	417-868-4036
Collector, Scott Payne	Historic Courthouse	417-868-4055
County Clerk, Shane Schoeller		417-868-4021
Archives	Archives & Records	417-829-6297
Election	Historic Courthouse	417-868-4060
Voter Registration	Historic Courthouse	417-868-4112
County Commission	Administrative Building	417-868-4112
Robert Cirtin, Presiding Commissioner		417-868-4112
		417-868-4112
Harold Bengsch, Commissioner District 1		
Roseann Bentley, Commissioner District 2	Dublic Cofety Control	417-829-6040
Emergency Management, Chet Hunter, Director	Public Safety Center	

County Office Directory


Environmental, Kevin Barnes, Director	Historic Courthouse	417-868-4147
General Services, Paula Freeman, Director	Administrative Building	417-868-4004
Health Department, Kevin Gipson, Director	227 E. Chestnut Exp	417-864-1658
Human Resources, Camille Knowles, Director	Historic Courthouse	417-868-4116
Information Systems, Jess Kerr, Director	Historic Courthouse	417-868-4031
Juvenile		
Perry Epperly, Family Court & Juv. Admin	Juvenile Court	417-868-4008
Youth Academy	Juvenile Court	417-829-6153
Medical Examiner	Morgue	417-868-4822
Parks Department, Bob Belote, Director	1923 N. Weller	417-864-1049
Planning and Zoning, Kent Morris, Director	Historic Courthouse	417-868-4005
Pretrial Services, Alia Stowers, Director	Judicial Court	417-829-6578
Purchasing, Eric Brower, Director	Administrative Building	417-868-4012
Prosecuting Attorney, Dan Patterson		417-868-4061
Bad Checks/Delinquent Taxes	Judicial Court	417-868-4034
Child Support		417-868-4126
Traffic Division	Judicial Court	417-868-4123
Victim/Witness	Judicial Court	417-868-4082
Public Administrator, David Yancey	843 N. Boonville Ave	417-868-4022
Recorder of Deeds, Cheryl Dawson	Historic Courthouse	417-868-4068
Resource Management, Vacant,	Historic Courthouse	417-868-4873
Riverbluff Cave Field House	2327 W. Farm Rd. 190	417-883-0594
Road and Bridge, Vacant, Administrator	Road and Bridge	417-831-3591
Senior Tax Board	Administrative Building	417-829-6060
Sheriff, Jim Arnott	Judicial Court	417-868-4040
Jail	Justice Center	417-868-4048
Solid Waste District O	Historic Courthouse	417-868-4197
Treasurer, Justin Hill	Historic Courthouse	417-868-4051

County Facility Directory

Greene County Historic Courthouse..... 940 N Boonville Administrative Building..... 933 N. Robberson **Greene County Archives and Record Center.....** 1126 N. Boonville Judicial Courthouse..... 1010 N. Boonville Justice Center..... 1000 N. Boonville Juvenile Court..... 1111 N. Robberson 916 N. Campbell Morgue..... Prosecuting Attorney, Child Support..... 1443 North Robberson Ave, Ste 600 Public Safety Center..... 330 W. Scott St. Road and Bridge..... 2065 N. Clifton



Executive Summary





County of GREENE State of Missouri

GREENE COUNTY COMMISSION

BUDGET OFFICE 940 Boonville Avenue SPRINGFIELD, MO 65802 (417) 868 - 4115

Joclynn Brown Interim Budget Officer

January 30, 2015

Honorable Robert Cirtin, Presiding Commissioner Honorable Harold Bengsch, District 1 Commissioner Honorable Roseann Bentley, District 2 Commissioner Citizens of Greene County, Missouri

Members of the Greene County Commission and Citizens of Greene County, Missouri,

In accordance with state law, I am pleased to present the Greene County, Missouri's 2015 Annual Operating Budget for your approval. The 2015 Recommended Budget has been amended at your direction, following multiple public hearings and discussions. As promised current staff remained the priority through the entire budget process. Throughout the 2015 year, staff will continue to monitor and update the Commission on the cash balance of the County funds.

Financial Condition

During the last two years, Greene County has made great progress in regaining our General Fund cash balance. We have accomplished this mainly through employee turnover. Increasing our cash balance for a third year will not be possible, as the Commission has requested a vacancy rate be included in the departments with the highest turnover.

As we proceed into the next year of High Involvement Planning (HIP), we will again be able to look ahead and see the costs (new and possibly revised) that Greene County will be looking at in the years to come. With the revenue and expense estimates currently known, it is becoming increasingly apparent that without new revenue source(s) keeping services to the public at current levels will be increasingly difficult.

Budget Process

As a first class non-charter county, Greene County's budget process is governed by the Revised Statutes of Missouri (RSMo) 50.525-50.641.

Greene County started the 2015 budget process in the spring of 2014, by implementing a 5-year projection process called High Involvement Planning (HIP). During the HIP process, Officeholders and Department Heads were asked to submit the needs of their departments broken out into three categories: 1) Statutory, 2) Contractual, and 3) Sustainability. The 2015 Budget process focused mainly on the Statutory and Contractual obligations, though some Sustainability items were included.


As per statute, all budget requests were due to the Budget Officer no later than September 1, 2014. The Budget Office used the HIP process as a guide in recommending a flat budget and at the same time, including those Statutory and Contractual items the County was bound to. The Recommended Budget was presented to the Commission on November 14, 2014. On December 17 and December 19, 2014, public hearings were held for all funds. Further meetings were held in January 2015 in order to make and review final decisions. Revisions made by the County Commission to increase or decrease the Recommended Budget have been included in this adopted budget as authorized by RSMo 50.610.

Budget Document

The 2015 Budget document has undergone a much needed update this year. The County had the previous layout for 10-15 years.

Greene County began using its current accounting software (EDEN) in 2008. As a default, reports printed from EDEN print in a landscape format, in order to fit as much information on each report as possible. The 2009 Budget was the first budget produced using this software, causing the budget to be printed in a landscape format. The 2015 Budget will be printed in a portrait format.

In addition to being produced in a typical portrait format, new summaries have been added and the department pages have been upgraded. Each department will have department pages similar to the ones shown below. Some departments will not have personnel, leaving them with just one page, and others may have more personnel leaving them with three department pages. After each department page, you will find the expense lines for each particular department. In order, to be able to take a quick glance at each department and get the summarized information, it is possible for an "Intentionally Left Blank" page between departments.

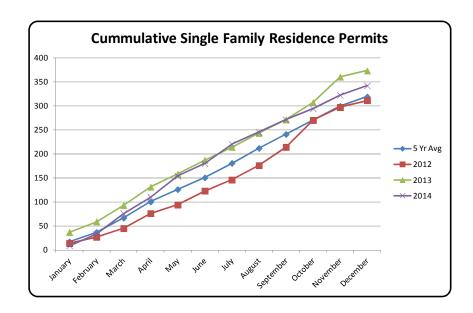


Economic Outlook

Greene County is part of the Springfield Metropolitan Area (SMA). The SMA also includes Christian, Webster, Polk, and Dallas Counties. The unemployment rate was 4.3% for the SMA as of November 2014, down from 4.7% in October 2013. In comparison, the unemployment rates for Missouri and United States were 5.4% and 5.8% for November 2014 respectively.

Greene County is one of the top 25 employers in the SMA. Other top 25 employers include employers in health care, education, other governmental entities and more.

Greene County has shown signs of recovery over the past few years. Though 2014 was down compared to 2013, in Single Family Residence Permits, it has remained above the 5 year average, which includes the recession period, as shown in the graph below:



Revenue Projections and Assumptions

Total revenues for the 2015 Budget are projected to increase 0.3% (\$423,591) to \$115,059,087. This increase is due primarily due to a projected increase of 1% over the 2014 actual sales tax receipts.

The 2015 General Fund revenues reflect an increase of approximately 2.5% (\$877,982) to \$35,669,947 over the 2014 Budget. The increase is a result of a 1% increase in sales tax over the 2014 actual receipts.

Each revenue type is reviewed and projected individually to develop trends and forecast projections. Historic performance, multi-year averaging, economic indicators, and a combination of any of the above are used to project each revenue type.

Sales Tax

- General Sales Tax The County's ½-cent General Sales Tax is estimated at \$25.1 million in 2015.
 The General Sales Tax is shared equally between the General Fund and the Road and Bridge Fund, with each estimated to receive approximately \$12.5.
- 1997 Law Enforcement Sales Tax (LEST I) In 1997, voters authorized a ¼-cent sales tax to fund law enforcement activities. Approximately 56.08% (\$7.76 million) are estimated to be distributed to the area municipalities of Greene County. The remaining 43.92% (approximately \$6.08 million) will be put towards activities in Juvenile Court, the Prosecuting Attorney Office, the Sheriff Office and the Jail, as well as funding operational costs and debt retirement. In 2015, Greene County will retire the debt related to the 800-Megaherz (MHz) Trunked Radio System. The County's share of the LEST I tax is not sufficient to provide full funding for operations

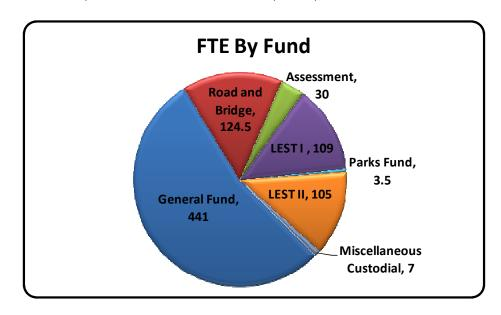
promised to voters. The County's General fund will be required to transfer approximately \$1.2 million to help fund operations in the 2015 Budget.

- 2001 Parks Sales Tax In 2001, voters authorized a 1/8-cent sales tax to provide funding for parks capital projects and maintenance. In 2015, the 2001 Parks Sales Tax is estimated to generate an estimated \$5.95 million. Approximately, \$4.6 million (77.91%) will be distributed directly to the Springfield Greene County Park Board, with an estimated \$688,000 (11.56%) distributed to the area municipalities of Greene County, and \$626,293 designated towards the Dan Kinney Family Center debt retirement.
- 2006 Parks Sales Tax In 2006, voters authorized a ¼-cent sales tax to fund Parks and Stormwater projects and maintenance. In 2012, the portion dedicated to Stormwater (1/8-cent) sunset. The remaining 1/8-cent is projected to generate \$5.96 million and designated to the Springfield Greene County Park Board and the area municipalities of Greene County.
- 2007 E-911 Sales Tax In 2007, voters authorized a 1/8-cent sales tax to provide funding for the Springfield Greene County Emergency Communications (E-911). This sales tax is estimated to generate approximately \$5.94 million in revenue in 2015.
- 2012 Law Enforcement Sales Tax (LEST II) In 2012, voters authorized a 1/8-cent sales tax to be used exclusively for Greene County's criminal justice and law enforcement needs. The estimated \$6.25 million in revenue will help to provide funding in Juvenile, the Prosecuting Attorney's Office, the Sheriff's Office, the Jail, and Pretrial Services.

Expenditure Assumptions

Compensation, Benefits, and Staffing

Total salaries and benefits are estimated at \$45.28 million (38.5%) of the 2015 Budget. The General Fund salaries and benefits are estimated at \$22.3 million (59%) of the estimated expenditures. The General Fund provides funding for 54% of the total FTE's (Full-time Equivalents) of the 2015 Budget. General Administration and a portion of the criminal justice employees are funded in the General Fund. The remaining FTE's are funded from Road and Bridge, Assessment, Law Enforcement Sales Tax I (LEST I), Parks (Environmental), Law Enforcement Sales Tax II (LEST II), and the Miscellaneous Custodial Funds.



The County Commission implemented a hiring freeze in 2009, freezing positions that were vacant at the time. In addition, the Commission implemented a hiring policy concerning vacant positions in 2013. This policy stated that a position may be posted for refilling following a minimum waiting period of 90 days from the date the position becomes open. In 2014, the Commission revised the policy to reduce the minimum waiting period to 30 days.

In 2015, the Commission has agreed to unfreeze two positions in the General Fund. These positions are necessary for departments to function in the coming year. In addition, one position was restored from part-time to full time, four positions were added, and 11 positions were moved from other funds to the General Fund.

The Commission voted to increase the Compensation Schedule 3% in October 2014, giving the County employees a Cost of Living Adjustment (COLA) increase for the first time in nearly seven years. In the 2015 Budget, the Commission has authorized a 3% COLA beginning February 2015 and non-elected employees a step increase on the County's Compensation Schedule for certain eligible employees mid-year.

Health insurance is anticipated to increase 10% in July, 2015. In 2015, LAGERS contribution rates decreased 1.3% for General Employees and 1.2% for Police (Commissioned Officers).

Criminal Justice

The anticipated expenses for the criminal justice system are associated with the following departments: Circuit Courts, Circuit Clerk, Juvenile Court, Juvenile Detention, Juvenile Grants, Prosecuting Attorney, Prosecuting Attorney Title IV-D (Child Support), Sheriff, Sheriff HIDTA, Jail, Pretrial Services, Medical Examiner, Jury Script, Public Defender Rent, and Judicial Building Lease payment.

The anticipated expenditures for the criminal justice system in the 2015 Budget, total \$32,355,451 or 27.5% of the total Greene County Budget. The anticipated funding from the General Fund is estimated at \$22,061,359, or about 58.39% of the General Fund. Of the \$22,061,359 anticipated funding from the General Fund, \$1,245,685 Is set aside for transfer to the Law Enforcement Sales Tax I (LESTI) to cover the shortfall in that fund.

The jail population is a great concern in the 2015 Budget. The out of county inmate costs are budgeted at \$650,000. This is a 62.5% increase over the 2014 Budget. This is another area, in which we will need to watch closely on in the year to come, as well as continue to look for ways to keep our costs to a minimum.

Capital Improvement Program

The General Fund includes minimal funding for urgent technology and law enforcement needs. Although the need is much greater, due to an aging fleet, the County will replace 15 of the Sheriff's vehicles, to the tune of approximately \$344,000 (13 patrol vehicles and 2 jail transport vehicles). Many items which were requested were unfunded. Funding set asides for larger projects, such as the Trunked Radio System (TRS) upgrade and building maintenance, were also removed from the recommended budget. In future years, the County must find a way to set money aside for these and other needed expenditures the County will be faced with.

The Road and Bridge Department has a number of capital improvement projects around the County in 2015 and pushing into 2016. The top four projects for Road and Bridge are listed below:

- 1.) Farm Road 170 (Republic Rd) Golden to Route FF: The latest construction cost estimate is about \$3.5 million.
- 2.) Farm Road 141 Bridge Replacements near FR 86: The current construction estimate is about \$1.4 roillion.

- 3.) <u>Farm Road 178 (Weaver Rd) Campbell to National Place:</u> The construction contract amount for this project is \$1.9 million.
- 4.) <u>Kansas Extension Project Republic Road to FR 190:</u> The design work will begin in 2015, but is not scheduled to be completed until the end of 2016

Items Not Funded

There are many items, which need funding, but the revenues are not available at this time. An abbreviated list of the top non-personnel items are listed below:

- \$506,000 Trunked Radio System Set Aside
- \$252,000 Laptop replacement for Sheriff and Prosecutors Office
- \$200,000 Replacement of Jail roof
- \$175,000 Replacement of Judicial Courts roof
- \$162,000 27th Pay period set aside
- \$157,900 Replacement of patrol vehicles (Vehicle replacement plan needed)

Fiscal Policy

Reserves

 Policy: The County will maintain an undesignated fund balance equal to three months of operations.

Adherence: This policy will not be met for the 2015 budget.

• **Policy:** The County will strive to maintain a balance of \$1 million in a liability reserve account to help minimize the impact of an unfavorable judgment against the County.

Adherence: This policy will be met for the 2015 budget.

• **Policy:** The County will strive to maintain a balance in the group health insurance premium account of 25% of the annual premium. The reserve may be utilized to assist in funding large increases in group health insurance, which are beyond the operating budget to absorb.

Adherence: This policy will not be met for the 2015 budget.

Revenues

Policy: The County will maintain a stable and diversified revenue base.

Adherence: This policy will be met for the 2015 budget.

 Policy: The annual property tax levy will be set by the County Commission in accordance with Article X of the Missouri Constitution ("Hancock Amendment"), and Chapter 137 of the Revised Statutes of Missouri at the maximum amount allowed.

Adherence: This policy will be met for the 2015 budget.

• **Policy:** The County will structure fees to assess the cost of service to end users within provision of the Revised Statues of Missouri.

Adherence: This policy will be met for the 2015 budget.

Operating Budget

Policy: The County will not allow operating expenditures to exceed projected revenues.

Adherence: This policy will not be met for the 2015 budget.

Policy: Major capital purchases will be funded from the undesignated fund balance.

Adherence: This policy will be met for the 2015 budget.

Employee Hiring

In 2013, a revised Hiring Policy was adopted by the County Commission, which sought to conserve funds in the General Fund. The policy required a 90-day delay in posting open budgeted positions before a vacancy announcement is posted for all General Fund and LEST I vacancies, with the exception of grant funded, revenue generating, or emergency positions. In 2014, this policy was revised to require a 30-day hiring delay be observed before a vacant position is filled. It is recommended that the revised policy be extended into 2015.

• Policy: A 30-day hiring delay will be observed before a vacant position is filled.

Adherence: This policy will be met for the 2015 budget.

• **Policy:** Chapter 6, Section 2 of the Greene County Personnel Policy Manual, for the period of the 2015 budget year will be revised to read:

"When an employee is promoted to a position of classification in a next or higher pay grade, the promoted employee will receive a pay increase of approximately five (5) percent, depending upon the exact rate of the closest step in the compensation scale. If budgeted funds are available, an appointing authority may offer higher than five percent increase up to a Step 3 of a pay grade if: the candidate's education and or experience exceeds the minimum qualifications for the position: and only after receiving advanced approval from the Commission."

In the case of a promotion upward of more than one grade, an additional 2% increase is allowed for each additional grade.

Adherence: This policy will be met for the 2015 budget.

The 2015 Budget process was met with many obstacles including: staffing shortages and new elected officials. Throughout the process all Officeholders and Department Heads, along with staff worked hard to see the process proceeded smoothly. It is with great appreciation that I submit to you, the 2015 Greene County Budget.

Respectfully submitted,

Joclynn Brown Interim Budget Officer

Financial Summary



GREENE COUNTY, MISSOURI 2015 APPROPRIATED BUDGET SUMMARY

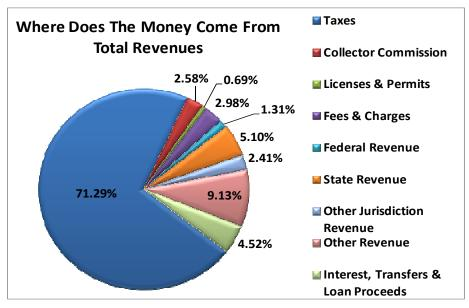
FUND #	101	201	202	203	204	205
EUND DESCRIPTION	General					
FUND DESCRIPTION	Revenue	Road & Bridge	Assessment Fund	Real Property	911 Fund	Sewer District
Estimated Balance, January 1, 2015	9,902,535	13,945,769	3,503,212	515,000	1,858,497	0
Receipts						
Taxes	20,017,266	19,848,266	0	0	5,940,000	77,511
Collector Commission	3,098,000	(100,000)	0	0	0	0
Licenses & Permits	765,670	24,000	0	0	0	0
Fees & Charges	1,818,810	12,880	399,000	0	0	0
Federal Revenue	22,000	1,480,000	0	0	0	0
State Revenue	2,458,794	2,820,000	360,036	0	0	0
Other Jurisdiction Revenue	299,836	1,253,000	1,225,000	0	0	0
Other Revenue	6,677,600	453,903	900	0	3,300	1,251,886
Interest, Transfers & Loan Proceeds	511,971	136,500	7,800	681,000	7,300	0
Total Receipts	35,669,947	25,928,549	1,992,736	681,000	5,950,600	1,329,397
Total Available	45,572,482	39,874,318	5,495,948	1,196,000	7,809,097	1,329,397
Recommended Expenses						
Salaries and Benefits	22,341,666	6,965,627	1,349,750	0	4,207,233	0
Contractual	5,281,421	2,473,103	138,736	0	232,762	10,000
Travel, Training, Dues & Subscriptions*	727,195	398,500	70,750	0	26,500	0
Maintenance	1,047,507	296,710	187,200	0	409,030	0
Supplies	2,005,180	8,243,235	116,500	0	20,500	0
Capital and Equipment	1,459,134	8,256,021	129,800	1,196,000	9,500	215,500
Grants	431,190	0	0	0	0	0
Other	805,536	0	0	0	680,400	47,082
Transfers	2,618,835	13,071	0	0	0	0
Unappropriated Contingency	1,062,450	0	0	0	228,075	0
Total Appropriations	37,780,114	26,646,267	1,992,736	1,196,000	5,814,000	272,582
Balance, December 31, 2015	7,792,368	13,228,051	3,503,212	0	1,995,097	1,056,815

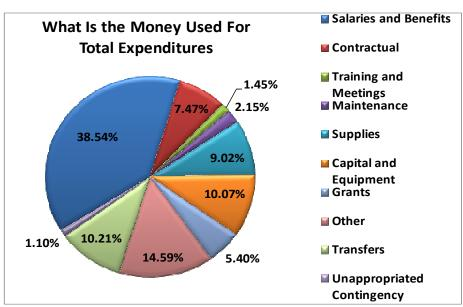
GREENE COUNTY, MISSOURI 2015 APPROPRIATED BUDGET SUMMARY

206	207	208	216	301		
Law Enforce.	Greene Co. Park	Senior Citizen				
Sales Tax	Tax Fund	Fund	LEST II	Bond Fund	Misc. Custodial	Total All Fund
0	544,322	1,763,875	3,084,898	470,750	3,793,723	39,382,580.52
12,500,000	11,910,000	2,194,900	6,250,000	304,783	2,982,000	82,024,726
0	0	(34,000)	0	0	0	2,964,000
0	0	0	0	0	0	789,670
0	0	0	0	0	1,201,770	3,432,460
0	0	0	0	0	0	1,502,000
94,265	0	0	131,237	0	0	5,864,332
0	0	0	0	0	0	2,777,836
0	27,865	40,000	0	166,995	1,884,499	10,506,948
1,245,685	1,050	24,800	4,300	2,549,649	27,060	5,197,115
13,839,950	11,938,915	2,225,700	6,385,537	3,021,427	6,095,329	115,059,087
13,839,950	12,483,237	3,989,575	9,470,435	3,492,177	9,889,052	154,441,668
4,759,430	225,754	0	5,040,138	0	392,796	45,282,394
23,382	1,440	12,800	32,918	0	566,030	8,772,592
0	4,500	2,500	241,110	0	233,440	1,704,495
440,100	0	0	6,000	0	142,000	2,528,547
0	5,000	1,200	29,455	0	182,331	10,603,401
0	1,500	500	165,000	0	402,100	11,835,055
0	0	2,208,700	0	0	3,702,200	6,342,090
856,272	11,283,707	250,000	15,000	3,152,053	55,900	17,145,950
7,760,766	626,293	0	681,000	0	300,000	11,999,965
0	0	0	0	0	0	1,290,525
13,839,950	12,148,194	2,475,700	6,210,621	3,152,053	5,976,797	117,505,014
0	335,043	1,513,875	3,259,814	340,124	3,912,255	36,936,654

Financial Summaries

2015 Budget - All Funds

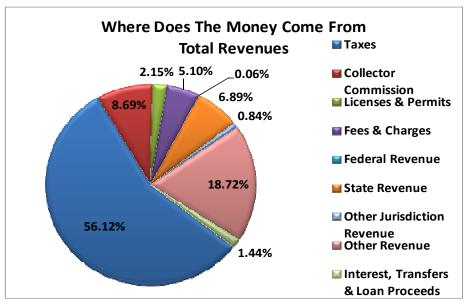


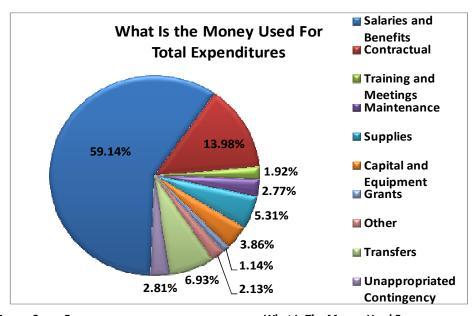


Where Does The Money Come From		What Is The Money Used For	
Taxes	\$ 82,024,726	Salaries and Benefits	\$ 45,282,394
Collector Commission	2,964,000	Contractual	8,772,592
Licenses & Permits	789,670	Travel, Training, Dues & Subscriptions	1,704,495
Fees & Charges	3,432,460	Maintenance	2,528,547
Federal Revenue	1,502,000	Supplies	10,603,401
State Revenue	5,864,332	Capital and Equipment	11,835,055
Other Jurisdiction Revenue	2,777,836	Grants	6,342,090
Other Revenue	10,506,948	Other	17,145,950
Interest, Transfers & Loan Proceeds	 5,197,115	Transfers	11,999,965
Subtotal Revenues	 115,059,087	Unappropriated Contingency	 1,290,525
Fund Balance Used For Operations	 2,445,927	Total	\$ 117,505,014
Total Revenues	\$ 117,505,014		

Financial Summaries - Continued

2015 Budget - General Fund

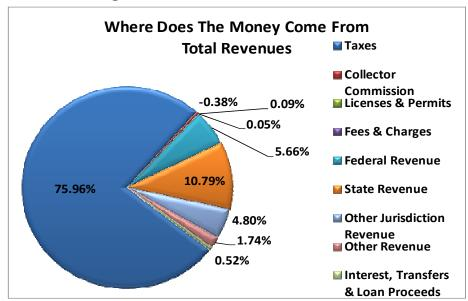


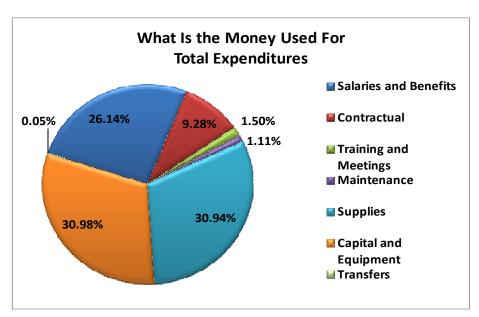


Where Does The Money Come From		What Is The Money Used For	
Taxes	\$ 20,017,266	Salaries and Benefits	\$ 22,341,666
Collector Commission	3,098,000	Contractual	5,281,421
Licenses & Permits	765,670	Travel, Training, Dues & Subscriptions	727,195
Fees & Charges	1,818,810	Maintenance	1,047,507
Federal Revenue	22,000	Supplies	2,005,180
State Revenue	2,458,794	Capital and Equipment	1,459,134
Other Jurisdiction Revenue	299,836	Grants	431,190
Other Revenue	6,677,600	Other	805,536
Interest, Transfers & Loan Proceeds	 511,971	Transfers	2,618,835
Subtotal Revenues	35,669,947	Unappropriated Contingency	 1,062,450
Fund Balance Used For Operations	2,110,167	Total	\$ 37,780,114
Total Revenues	\$ 37,780,114		

Financial Summaries - Continued

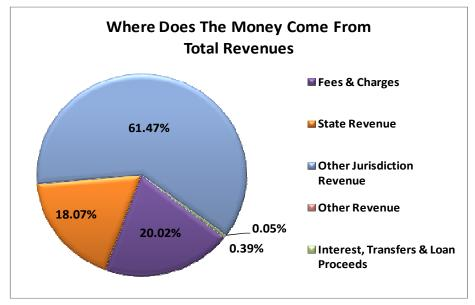
2015 Budget – Road & Bridge Fund

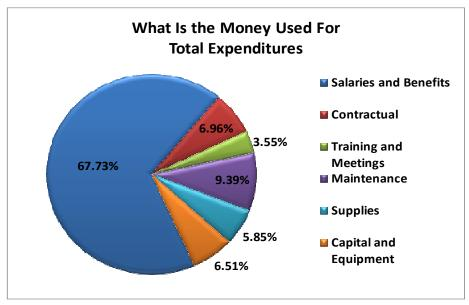




Where Does The Money Come From		What Is The Money Used For	
Taxes	\$ 19,848,266	Salaries and Benefits	\$ 6,965,627
Collector Commission	(100,000)	Contractual	2,473,103
Licenses & Permits	24,000	Travel, Training, Dues & Subscriptions	398,500
Fees & Charges	12,880	Maintenance	296,710
Federal Revenue	1,480,000	Supplies	8,243,235
State Revenue	2,820,000	Capital and Equipment	8,256,021
Other Jurisdiction Revenue	1,253,000	Grants	0
Other Revenue	453,903	Other	0
Interest, Transfers & Loan Proceeds	 136,500	Transfers	13,071
Subtotal Revenues	 25,928,549	Unappropriated Contingency	 0
Fund Balance Used For Operations	717,718	Total	\$ 26,646,267
Total Revenues	\$ 26,646,267		

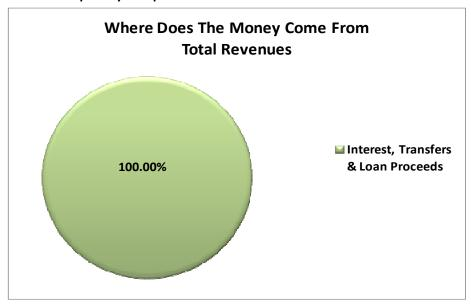
2015 Budget – Assessment Fund

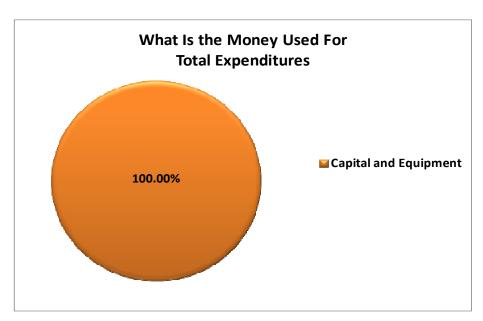




Where Does The Money Come From		What Is The Money Used For	
Taxes	\$ 0	Salaries and Benefits	\$ 1,349,750
Collector Commission	0	Contractual	138,736
Licenses & Permits	0	Travel, Training, Dues & Subscriptions	70,750
Fees & Charges	399,000	Maintenance	187,200
Federal Revenue	0	Supplies	116,500
State Revenue	360,036	Capital and Equipment	129,800
Other Jurisdiction Revenue	1,225,000	Grants	0
Other Revenue	900	Other	0
Interest, Transfers & Loan Proceeds	7,800	Transfers	0
Subtotal Revenues	1,992,736	Unappropriated Contingency	 0
Fund Balance Used For Operations	0	Total	\$ 1,992,736
Total Revenues	\$ 1,992,736		

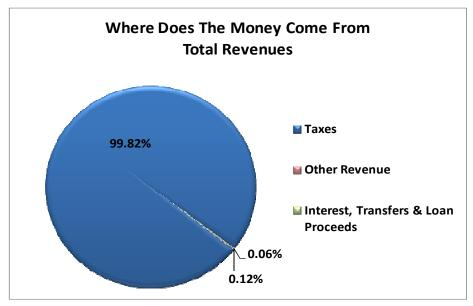
2015 Budget – Real Property Improvement Fund

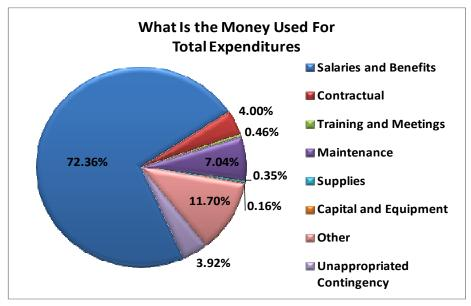




Where Does The Money Come From		What Is The Money Used For	
Taxes	\$ 0	Salaries and Benefits	\$ 0
Collector Commission	0	Contractual	0
Licenses & Permits	0	Travel, Training, Dues & Subscriptions	0
Fees & Charges	0	Maintenance	0
Federal Revenue	0	Supplies	0
State Revenue	0	Capital and Equipment	1,196,000
Other Jurisdiction Revenue	0	Grants	0
Other Revenue	0	Other	0
Interest, Transfers & Loan Proceeds	 681,000	Transfers	0
Subtotal Revenues	 681,000	Unappropriated Contingency	0
Fund Balance Used For Operations	515,000	Total	\$ 1,196,000
Total Revenues	\$ 1,196,000		

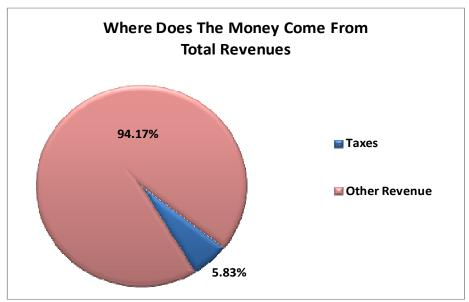
2015 Budget - E-911 Fund

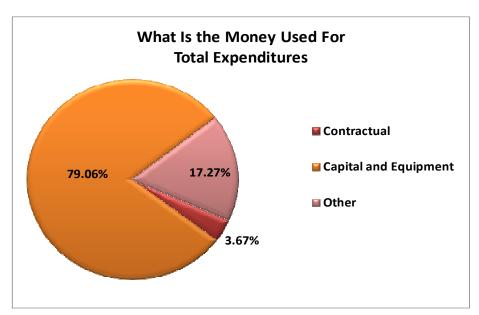




Where Does The Money Come From		What Is The Money Used For	
Taxes	\$ 5,940,000	Salaries and Benefits	\$ 4,207,233
Collector Commission	0	Contractual	232,762
Licenses & Permits	0	Travel, Training, Dues & Subscriptions	26,500
Fees & Charges	0	Maintenance	409,030
Federal Revenue	0	Supplies	20,500
State Revenue	0	Capital and Equipment	9,500
Other Jurisdiction Revenue	0	Grants	0
Other Revenue	3,300	Other	680,400
Interest, Transfers & Loan Proceeds	7,300	Transfers	0
Subtotal Revenues	 5,950,600	Unappropriated Contingency	228,075
Fund Balance Used For Operations	0	Total	\$ 5,814,000
Total Revenues	\$ 5,950,600		

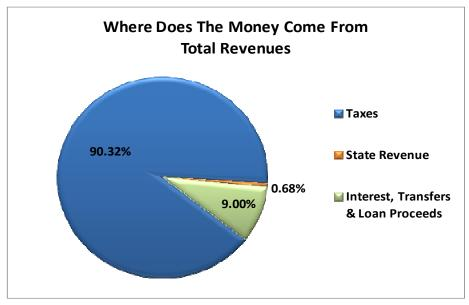
2015 Budget – Sewer Fund

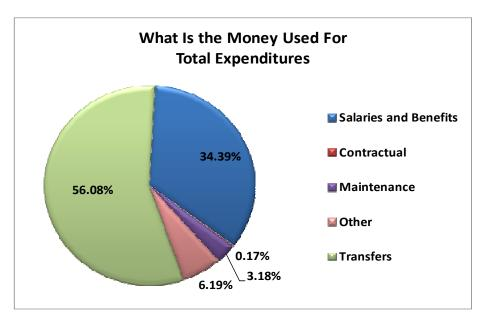




Where Does The Money Come From		What Is The Money Used For		
Taxes	\$ 77,511	Salaries and Benefits	\$	0
Collector Commission	0	Contractual		10,000
Licenses & Permits	0	Travel, Training, Dues & Subscription	5	0
Fees & Charges	0	Maintenance		0
Federal Revenue	0	Supplies		0
State Revenue	0	Capital and Equipment		215,500
Other Jurisdiction Revenue	0	Grants		0
Other Revenue	1,251,886	Other		47,082
Interest, Transfers & Loan Proceeds	 0	Transfers		0
Subtotal Revenues	1,329,397	Unappropriated Contingency		0
Fund Balance Used For Operations	0	Total	\$	272,582
Total Revenues	\$ 1,329,397			

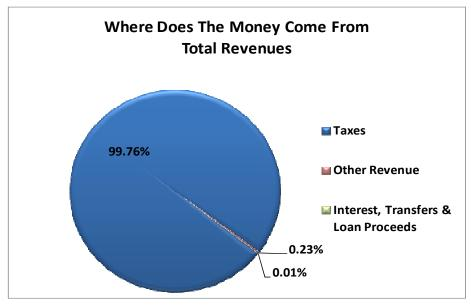
2015 Budget – Law Enforcement Sales Tax I Fund

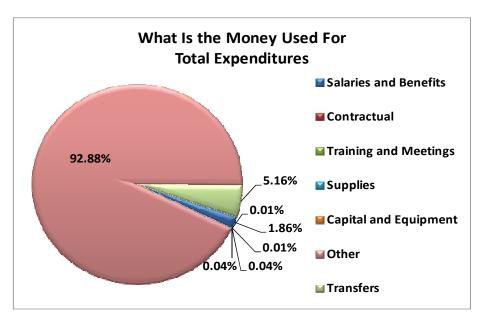




Where Does The Money Come From		What Is The Money Used For	
Taxes	\$ 12,500,000	Salaries and Benefits	\$ 4,759,430
Collector Commission	0	Contractual	23,382
Licenses & Permits	0	Travel, Training, Dues & Subscriptions	0
Fees & Charges	0	Maintenance	440,100
Federal Revenue	0	Supplies	0
State Revenue	94,265	Capital and Equipment	0
Other Jurisdiction Revenue	0	Grants	0
Other Revenue	0	Other	856,272
Interest, Transfers & Loan Proceeds	1,245,685	Transfers	7,760,766
Subtotal Revenues	13,839,950	Unappropriated Contingency	0
Fund Balance Used For Operations	0	Total	\$ 13,839,950
Total Revenues	\$ 13,839,950	-	

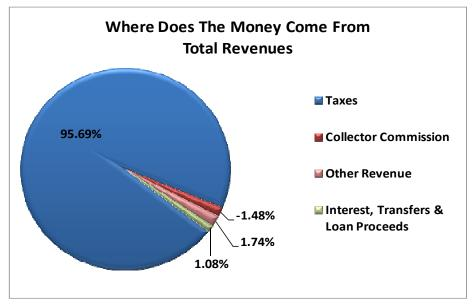
2015 Budget – Parks Tax Fund

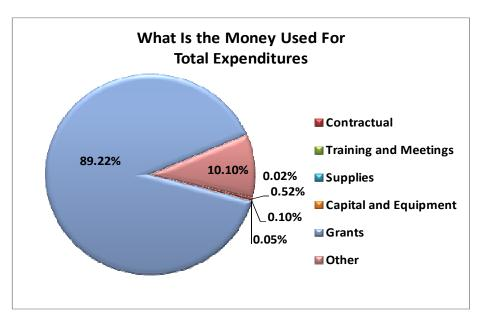




Where Does The Money Come From		What Is The Money Used For	
Taxes	\$ 11,910,000	Salaries and Benefits	\$ 225,754
Collector Commission	0	Contractual	1,440
Licenses & Permits	0	Travel, Training, Dues & Subscriptions	4,500
Fees & Charges	0	Maintenance	0
Federal Revenue	0	Supplies	5,000
State Revenue	0	Capital and Equipment	1,500
Other Jurisdiction Revenue	0	Grants	0
Other Revenue	27,865	Other	11,283,707
Interest, Transfers & Loan Proceeds	 1,050	Transfers	626,293
Subtotal Revenues	 11,938,915	Unappropriated Contingency	0
Fund Balance Used For Operations	209,279	Total <u>s</u>	\$ 12,148,194
Total Revenues	\$ 12,148,194	_	

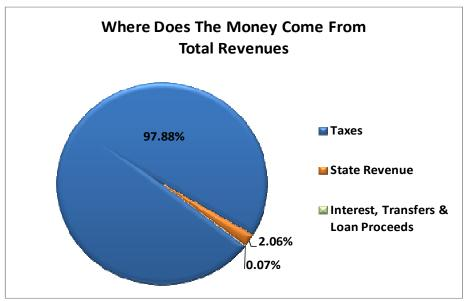
2015 Budget – Senior Services Fund

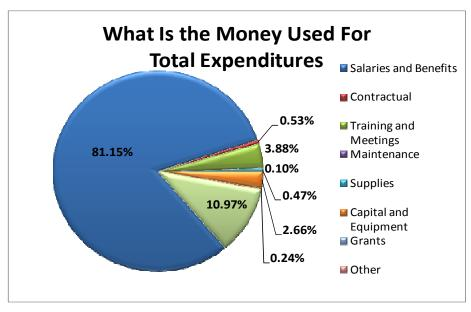




Where Does The Money Come From		What Is The Money Used For	
Taxes	\$ 2,194,900	Salaries and Benefits	\$ 0
Collector Commission	(34,000)	Contractual	12,800
Licenses & Permits	0	Travel, Training, Dues & Subscriptions	2,500
Fees & Charges	0	Maintenance	0
Federal Revenue	0	Supplies	1,200
State Revenue	0	Capital and Equipment	500
Other Jurisdiction Revenue	0	Grants	2,208,700
Other Revenue	40,000	Other	250,000
Interest, Transfers & Loan Proceeds	 24,800	Transfers	0
Subtotal Revenues	 2,225,700	Unappropriated Contingency	0
Fund Balance Used For Operations	250,000	Total	\$ 2,475,700
Total Revenues	\$ 2,475,700		

2015 Budget – Law Enforcement Sales Tax II Fund





Where Does The Money Come From		What Is The Money Used For
Taxes	\$ 6,250,000	Salaries and Benefits
Collector Commission	0	Contractual
Licenses & Permits	0	Travel, Training, Dues & Subscriptions
Fees & Charges	0	Maintenance
Federal Revenue	0	Supplies
State Revenue	131,237	Capital and Equipment
Other Jurisdiction Revenue	0	Grants
Other Revenue	0	Other
Interest, Transfers & Loan Proceeds	 4,300	Transfers
Subtotal Revenues	 6,385,537	Unappropriated Contingency
Fund Balance Used For Operations	(174,916)	Total
Total Revenues	\$ 6,210,621	

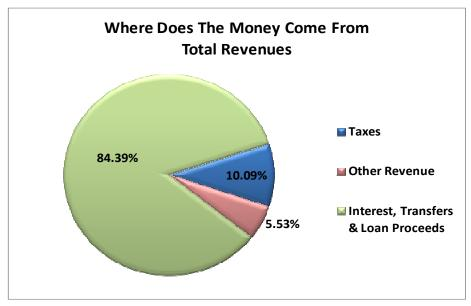
6,210,621

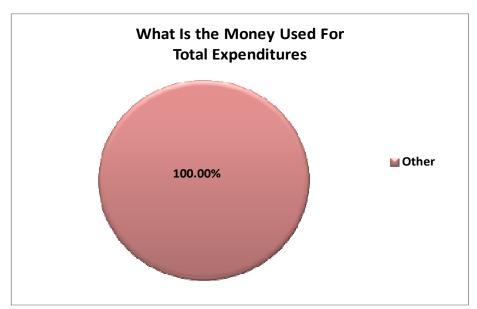
15,000 681,000

5,040,138 32,918 241,110 6,000 29,455 165,000

\$

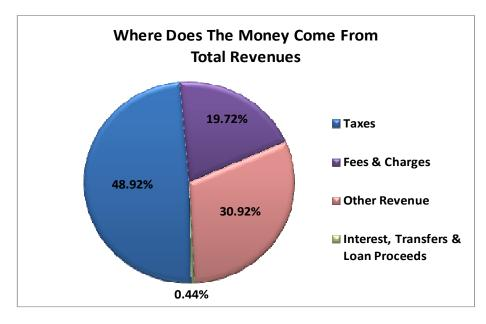
2015 Budget – Bond Fund

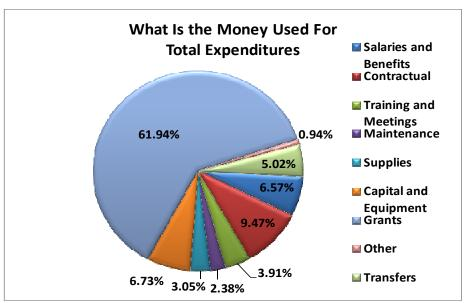




Where Does The Money Come From		What Is The Money Used For	
Taxes	\$ 304,783	Salaries and Benefits	\$ 0
Collector Commission	0	Contractual	0
Licenses & Permits	0	Travel, Training, Dues & Subscriptions	0
Fees & Charges	0	Maintenance	0
Federal Revenue	0	Supplies	0
State Revenue	0	Capital and Equipment	0
Other Jurisdiction Revenue	0	Grants	0
Other Revenue	166,995	Other	3,152,053
Interest, Transfers & Loan Proceeds	2,549,649	Transfers	0
Subtotal Revenues	3,021,427	Unappropriated Contingency	 0
Fund Balance Used For Operations	130,626	Total	\$ 3,152,053
Total Revenues	\$ 3,152,053		

2015 Budget – Miscellaneous Custodial Funds

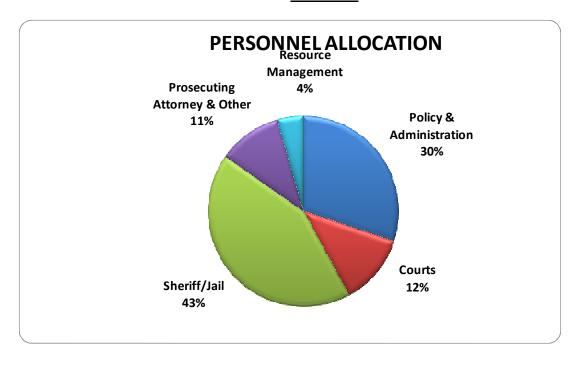




Where Does The Money Come From		What Is The Money Used For	
Taxes	\$ 2,982,000	Salaries and Benefits	\$ 392,796
Collector Commission	0	Contractual	566,030
Licenses & Permits	0	Travel, Training, Dues & Subscriptions	233,440
Fees & Charges	1,201,770	Maintenance	142,000
Federal Revenue	0	Supplies	182,331
State Revenue	0	Capital and Equipment	402,100
Other Jurisdiction Revenue	0	Grants	3,702,200
Other Revenue	1,884,499	Other	55,900
Interest, Transfers & Loan Proceeds	 27,060	Transfers	300,000
Subtotal Revenues	 6,095,329	Unappropriated Contingency	0
Fund Balance Used For Operations		Total	\$ 5,976,797
Total Revenues	\$ 6,095,329		 44

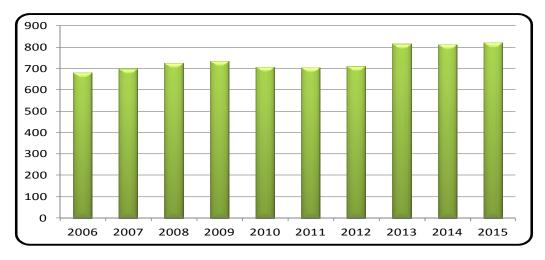
Personnel Summaries

Department	2014	Changes	2015	Department		2014	Changes	2015
Policy & Administration				Sheriff/Jail				
Assessment	30	0	30	Sheriff		87	-1	86
Auditor	6	1	7	Jail		82	1	83
Budget Office	2	0	2	Jail LEST I		82	0	82
Collector of Revenue	10	2	12	Sheriff LEST I		12	0	12
County Administrator	0	1	1	Jail LEST II		44	0	44
County Clerk	12	1	13	Sheriff LEST II		34	0	34
County Commission	4	0	4	HIDTA		1	0	1
Emergency Management/Pre-Disaster	8	0	8	Sheriff Special Funds	_	5	-1	4
General Services	5	0	5		Subtotal:	347	-1	346
Human Resources	3	0	3					
Information System	25	0	25	Prosecuting Attorney & Other				
Public Information Officer	0	0	0	Prosecuting Attorney		34	5	39
Purchasing	3	0	3	Prosecuting Attorney LEST I		7	0	7
Recorder of Deeds	9	0	9	Prosecuting Attorney LEST II		18	-5	13
Road & Bridge	124.50	0.00	124.50	Prosecuting Attorney Title IVD		16	0	16
Treasurer	3	0	3	Public Administrator		9	0	9
Subtotal	244.50	5	249.50	Pre-Trial		3	0	3
				Pre-Trial LEST II	_	2	0	2
					Subtotal:	89	0	89
Courts								
Circuit Courts	18	3	21	Resource Management				
Juvenile Court/Detention	49	0	49	Resource Management		12	1	13
Juvenile DYS/Group Home	9	-2	7	Building Operations		20	0	20
Juvenile LEST I	8	0	8	Environmental - Parks	=	3.5	0	3.5
Juvenile LEST II	13	1	14		Subtotal:	35.5	1	36.5
Subtotal	: 97	2	99					
				GRAND TOTAL		813	7	820




Personnel Summaries - Continued

Fund	Department	2006	2007	2008	2009	2010	2011	2012	2013	2014	2015
	1 Circuit Courts	16	14	16	16	18	19	18	17	18	21
	1 Juvenile/Juvenile Detention/Grants	64	64	66	64	63	59	61	59	58	56
	1 Prosecuting Attorney/Title IV-D	60	62	68	69	60	58	58	54	50	55
	1 Sheriff/HIDTA	80	80	83	82	82	85	87	89	88	88
	1 Jail	64	75	75	76	78	82	82	82	82	83
10	1 Auditor	7	7	7	7	6	6	6	6	6	7
10	1 Collector	9	9	9	9	9	7	10	10	11	10
10	1 County Clerk	13	13	15	15	13	12	13	12	12	13
10	1 Public Administrator	0	0	0	7	7	8	9	9	9	9
10	1 Recorder of Deeds	11	11	11	11	9	9	9	9	9	9
10	1 Treasurer	2	2	3	3	3	2.75	3	3	3	3
10	1 County Commission	9	4	4	4	4	4	4	4	4	4
10	1 Public Information Officer	0	1	1	1	1	1	0	0	0	0
10	1 Budget Office	0	2	2	2	2	2	2	2	2	2
10	1 Human Resources	0	3	3	3	3	3	2.5	2.5	3	3
10	1 Purchasing	5	5	5	5	4	4	4	4	3	3
10	1 General Services	8	8	8	8	6	7	7	6	5	5
10	1 Pretrial	0	2	2	2	2	2	3	3	3	3
10	1 Medical Examiner	0	2	2	2	0	0	0	0	0	0
10	1 Information Systems	22	23	24	25	21	22	24	25	25	25
10	1 Emergency Management/Pre-Disaster	5	5	6	6	7	8	7	8	8	8
10	1 County Administrator	0	0	3	3	2.75	1.75	1.5	1.5	0	1
10	1 Building Operations	22	26	26	26	23	24	21	21	20	20
10	1 Resource Management	28	26	24	24	21	17	15	14	12	13
	TOTAL GENERAL FUND	425	444	463	470	444.75	443.5	447	441	431	441
	1 Road and Bridge	117	117	119	120.25	117.75	118.5	118.25	123.25	124.5	124.5
	2 Assessment	30	30	30	30	30	30	30	30	30	30
	7 Environmental Parks	0	0	4	4.75	4.75	4.75	3.75	3.75	3.5	3.5
Various	Miscellaneous Custodial Funds	0	0	0	0	0	0	2	3	5	7
20	6 Juvenile - LEST I	8	8	8	8	8	8	8	8	8	8
	6 Prosecuting Attorney - LEST I	7	7	7	7	7	7	7	7	7	7
	6 Sheriff - LEST I	12	12	12	12	12	12	12	12	12	12
	6 Jail - LEST I	81	81	82	82	82	82	82	82	82	82
20	TOTAL LEST I	108	108	109	109	109	109	109	109	109	109
21	6 Juvenile - LEST II	0	0	0	0	0	0	0	13	13	12
21	6 Prosecuting Attorney - LEST II	0	0	0	0	0	0	0	13	18	13
21	6 Sheriff - LEST II	0	0	0	0	0	0	0	33	33	34
21	6 Jail - LEST II	0	0	0	0	0	0	0	44	44	44
21	6 Pretrial - LEST II	0	0	0	0	0	0	0	2	2	2
	TOTAL LEST II	0	0	0	0	0	0	0	105	110	105
	GRAND TOTAL	680	699	725	734	706.25	705.75	710	815	813	820
	_										



General Revenue Fund -101



Account Number	2013	2014	2014	2015	2015
	Actuals	Budget	Year End Est.	Recommended	Appropriated
101 General Revenue 101-41000 Taxes					
101-94-41101 Real Property	5,015,176	4,899,800	4,837,164	4,646,600	4,646,600
101-94-41102 Personal Property	1,066,386	997,600	1,042,890	946,000	946,000
101-94-41103 Railroad & Utility	113,497	115,200	113,500	109,300	109,300
101-94-41104 Sur Tax	940,048	954,000	938,469	950,000	950,000
101-94-41105 Payments in Lieu of Tax	8,449	6,000	8,278	8,300	8,300
101-94-41111 County Sales Tax	11,587,995	11,672,000	12,429,768	12,320,000	12,554,066
101-94-41121 MO-Financial Inst. Tax	8,834	10,000	10,000	9,000	9,000
101-94-41127 MO-Domestic Stock Ins	132,845	125,000	270,551	139,000	139,000
101-94-41128 MO-Private Car Tax	52,570	25,000	27,430	25,000	25,000
101-94-41129 Telecable Franchise Fee	576,574	580,000	604,394	630,000	630,000
Total Taxes	19,502,374	19,384,600	20,282,444	19,783,200	20,017,266
101-42000 Collector Commission					
101-96-42131 Collector Fees	68,686-	65,000-	69,403-	65,000-	65,000-
101-96-42132 Collector Assessment Fee	39,202-	35,000-	34,702-	35,000-	35,000-
101-96-42133 Collector Comm-Springfield	10,000	10,000	10,000	10,000	10,000
101-96-42134 Collector Comm-General Rev 101-96-42135 Tax Penalty Costs	2,594,812 380,752	2,520,000 385,000	2,590,777 356,471	2,770,000 380,000	2,770,000 380,000
101-96-42136 Duplicate Tax Receipts	8,965	9,000	8,500	8,000	8,000
101-96-42137 Collector Misc Fees	33,708	28,000	32,300	30,000	30,000
Total Collector Commission	2,920,349	2,852,000	2,893,943	3,098,000	3,098,000
101-43000 Licenses & Permits	207.025	101.000	204 700	200,000	200,000
101-91-43111 Beverage License 101-91-43112 Merchants License	207,925 23,070	191,000 25,000	204,700 22,740	200,000 23,800	200,000
101-91-43114 Auctioneer's License	650	600	600	600	23,800 600
101-91-43115 Marriage License	33,210	33,000	33,000	33,000	33,000
101-91-43411 Bldg, Plbg, Elect Permits	424,051	356,000	390,000	380,000	380,000
101-91-43412 Plat Fees	16,020	14,000	18,000	20,000	20,000
101-91-43413 Minor Subdivision Fees	16,800	15,000	10,000	11,000	11,000
101-91-43414 Zoning Fees	20,000	18,000	15,000	11,000	11,000
101-91-43415 Book Fund	10	20	20	20	20
101-91-43416 Administrative Variance	0	100	750	300	300
101-91-43417 Board of Adjustment	21,475	20,000	16,000	20,000	20,000
101-91-43418 Planning Review	16,864	17,000	12,000	11,000	11,000
101-91-43419 Zoning Cert	11,550	12,000	12,000	12,000	12,000
101-91-43421 Floodplain Development Permit	2,000	1,000	1,000	1,000	1,000
101-91-43422 Postage & Labels	1,359	1,200	1,200	12,450	12,450
101-91-43423 Home Occupation Permit	400	500	500	500	500
101-91-43424 Inspection Fees	30,608	29,000	15,000	20,000	20,000
101-91-43426 Commercial Plan Review	5,530 4,300	5,000 3,000	6,000 3,000	5,000	5,000
101-91-43427 Grading Permits 101-91-43428 Other - Bldg & Planning	4,300 1,910	1,000	1,000	3,000 1,000	3,000 1,000
Total Licenses & Permits	837,732	742,420	762,510	765,670	765,670
101-44000 Fees & Charges					
101-91-44111 County Officers Comp	101,411	100,000	130,400	130,000	130,000
101-91-44112 County Clerk Fees	4,866	5,000	4,760	4,760	4,760
101-91-44113 County Clerk Court Order Fees	50,135	50,000	35,180	45,000	45,000
101-91-44114 Recorder of Deeds	1,170,493	1,300,000	900,000	900,000	900,000
101-91-44116 Safety Enforcement	0	2,000	1,800	2,000	2,000
101-91-44118 Advertising Fees	100	100	50	100	100 48

Account Number	2013 Actuals	2014 Budget	2014 Year End Est.	2015 Recommended	2015 Appropriated
101-91-44211 Circuit Clerk Fees	117,398	110,000	121,350	112,450	112,450
101-91-44213 Pretrial Fees	2,700	2,500	2,500	2,500	2,500
101-91-44216 Judicial Facility Fees	115,683	120,000	132,070	130,000	130,000
101-91-44217 Common Ground/Supervised Vi	9,576	5,000	9,000	9,000	9,000
101-91-44223 Family Court Fees	1,750	2,500	1,400	1,600	1,600
101-91-44224 Public Administrator Fees	293,645	260,000	390,000	380,000	380,000
101-91-44311 Financial Administrative Service	0	0	0	100,000	100,000
101-91-44312 Elect Monitoring	3,332	3,000	1,100	1,400	1,400
101-91-44512 Medical Examiner Fees	4,345	0	25	0	0
Total Fees & Charges	1,875,434	1,960,100	1,729,635	1,818,810	1,818,810
101-45000 Federal Revenue					
101-92-45211 Special Nutrition Program-Dept	21,735	22,000	20,291	22,000	22,000
101-92-45212 DOJ Mental Health-Jail 10/1/10-	82,268	0	0	0	0
101-92-45621 Disaster Relief Reimb - GR	3,284	0	0	0	0
101-93-45311 Law Enforcement Technology C	330,051	0	189,185	0	0
Total Federal Revenue	437,338	22,000	209,476	22,000	22,000
101-46000 State Revenue					
101-91-46221 MO-Juvenile BD CO Detention	37,310	40,000	24,600	25,000	25,000
101-91-46222 Juvenile Detention Room & Boa	33,798	40,000	5,800	20,000	20,000
101-92-46211 MO-IV-D Federal Incentive	292,756	324,360	324,360	324,360	324,360
101-92-46212 MO - IV-D PA Claim	581,438	629,640	629,640	629,640	629,640
101-92-46213 MO-IV-D Circuit Clerk Claim	647	981	981	981	981
101-92-46223 MO - DJO Salary Reimburseme	287,193	287,000	287,000	287,000	287,000
101-92-46224 Group Home Treatment Center	227,426	246,380	235,130	246,380	246,380
101-92-46228 Getting Involved Today's Studer	35,271	30,000	30,000	30,000	30,000
101-92-46229 Juvenile Grants-OSCA	33,617	24,000	24,000	32,650	32,650
101-92-46231 DYS Program	56,457	83,620	39,020	83,620	83,620
101-92-46311 MO-HIDTA	79,800	85,991	85,991	79,600	75,346
101-92-46315 COMET Overtime Reimb.	2,435	0	5,762	7,000	7,000
101-92-46411 MO-EMO	304,212	290,845	279,550	301,546	308,100
101-92-46514 MO - Voter List Management G	34,474	39,361	19,361	19,361	19,361
101-93-46315 Sheriff Grants	212,949	258,526	258,526	249,114	249,114
101-93-46412 MO-EMO Other Grants	56,641	35,571	55,185	63,242	63,242
101-96-46215 MO - PA Fees for Delinquent Ta	50,907	45,000	47,100	47,000	47,000
101-96-46216 MO-Criminal Fees - Sheriff Serv	9,666	9,000	11,517	10,000	10,000
Total State Revenue	2,336,997	2,470,275	2,363,523	2,456,494	2,458,794
101-47000 Other Jurisdiction Revenue					
101-91-47114 Pre-Disaster EMO Fees	44,158	48,124	48,124	48,124	48,124
101-92-47211 Juvenile Other Grants	29,430	89,755	89,755	18,792	18,792
101-92-47411 Springfield-EMO	226,976	250,704	194,228	209,563	214,220
101-92-47611 Crime Lab Receipts	27,720	20,000	20,000	16,000	16,000
101-96-47111 Springfield Archives Cont.	2,760	2,700	2,700	2,700	2,700
Total Other Jurisdiction Revenue	331,044	411,283	354,807	295,179	299,836
101-48000 Other Revenue					
101-91-48101 Sunshine Law/Copy Request	3,698	2,000	3,000	3,000	3,000
101-91-48102 Computer Printouts	1,318	1,000	1,500	1,500	1,500
101-91-48103 Maps	400	400	200	400	400
101-91-48104 Registered Mail Fees	9,563	9,000	8,300	9,000	9,000
101-91-48105 Vending Commission - Other	1,836	1,500	1,800	1,500	1,500
					49

Account Num	ber	2013 Actuals	2014 Budget	2014 Year End Est.	2015 Recommended	2015 Appropriated
101-91-48106	Merchandise Sales	1,388	0	804	0	0
101-91-48121	Rent	. 0	50,000	30,000	80,000	80,000
101-91-48321	County Board-In State-Sheriff	17,320	24,000	15,971	20,000	20,000
101-91-48322	-	4,132	4,300	4,581	4,300	4,300
101-91-48323	•	2,009,116	2,226,500	2,300,066	2,300,000	2,300,000
101-91-48324		73,200	60,000	75,884	60,000	60,000
101-91-48329	Civil Process-Sheriff	406,303	410,000	432,204	405,000	405,000
101-91-48331	DOC-Board-Sheriff	2,292,452	2,600,000	2,670,198	2,930,000	2,710,000
101-91-48332	DOC-Transportation-Sheriff	180,584	150,000	165,937	165,000	165,000
101-91-48333	•	93,880	71,500	111,874	110,000	110,000
101-91-48334		212,924	465,421	640.979	0	0
101-91-48337	•	5,627	5,000	6,521	5,000	5,000
101-91-48339	• .	2,180	2,500	507	1,000	1,000
101-91-48343		6,310	9,000	8,601	9,000	9,000
101-91-48347		19,289	17,000	27,760	19,000	19,000
101-96-48126	1,7 1	158,928	360,000	270,369	250,000	250,000
101-96-48127	•	21,235	14,000	16,028	21,000	21,000
101-96-48192		20-	0	0	0	0
101-96-48193		0	0	10,054	10,000	52,000
101-96-48194	•	0	0	12,376	0	0
101-96-48196		5,078	20,000	20,000	0	0
101-96-48197		1,492	2,000	2,000	2,000	2,000
101-96-48198		889	2,000	290	500	500
101-96-48199	Other Misc Revenue	841	5,000	2,000	2,000	2,000
101-96-48327		158,883	225,000	131,605	130,000	130,000
101-96-48328		30,201	50,000	169,991	180,000	180,000
101-96-48335	,	25,375	30,000	50,565	35,000	35,000
101-96-48336	. ,	4,535	5,000	7,373	5,000	5,000
101-96-48339		1,455	1,455	7,373	0,000	0,000
101-96-48341	•	28,000	20,000	32,800	30,000	30,000
101-96-48394		20,000	20,000	1,298	0 0,000	0,000
101-96-48399	Sheriff - Other	117	0	1,290	0	0
101-96-48415		10,153	21,275	9,943	10,000	10,000
101-96-48637	<u> </u>	56,402	53,574	•	56,400	,
101-90-40037	Park Board Reinibursement - Si	50,402	55,574	75,812	50,400	56,400
Total	Other Revenue	5,845,084	6,916,425	7,319,191	6,855,600	6,677,600
101-49000	Interest, Transfers & Loan Proceed	ls				
101-95-49111	Bank Interest - GR	8,833	0	5,000	5,000	5,000
101-95-49112		160,637	140,000	172,000	165,000	165,000
	Interest on Delinquent Tax	56,707	60,717	55,000	55,000	55,000
101-96-49100	·	182,657	7,566	0	320,738	0
101-96-49611		372,729	290,000	304,546	300,000	273,900
101-96-49612		18,579	0	13,071	13,071	13,071
Total	Interest, Transfers & Loan Pro	800,142	498,283	549,617	858,809	511,971
Total	General Revenue	34,886,494	35,257,386	36,465,146	35,953,762	35,669,947

31st Judicial Courts

Program Description

The Circuit Court has jurisdiction over civil, criminal, probate and juvenile cases. These cases are disposed by consent of the parties, by default, or tried by either a Judge or a Jury. In FY 2012, 44,400 cases were filed in the Circuit Court, and 44,580 cases were disposed. At the close of the year 28,151 pending cases remained. There were 48 cases that went to jury trial, which covered 148 days.

Five Circuit Judges, five Associate Circuit Judges, four Family Court Commissioners, a Probate Court Commissioner, a Treatment Court Commissioner, and the Circuit Clerk staff the Circuit Court in Greene County. There are 60 staff in the various divisions of the court, as well as 53 staff in the Circuit Clerks office.

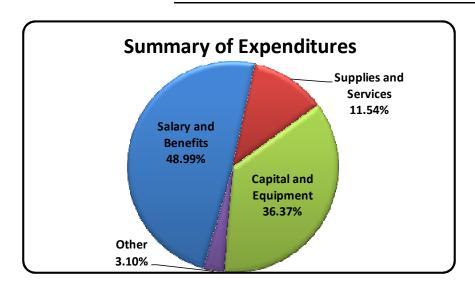
The Circuit Court is funded by a combination of state and county monies. Generally, the State of Missouri pays salary and benefits Judicial, Circuit Clerk, and other court staff positions. Greene County pays salary and benefits of Family Court/Juvenile Division staff, the remaining court staff, and operational expenses of the Circuit Court from the County's General Revenue Fund.

Budget Highlights

- 5.47% of General Fund Budget
- Addition of new court room
- Addition of 3 new bailiff position

Summary of Expenditures

	 2013 Actuals		2014 Estimate	2015 Budget
Salary and Benefits	\$ 809,690	\$	859,913	\$ 1,012,046
Supplies and Services:				
Contractual	7,932		11,076	10,500
Training and Meetings	16,722		30,271	58,460
Maintenance	22,548		44,000	77,905
Supplies	67,741		85,202	91,426
Total Supplies and Services:	114,943		170,549	238,291
Capital and Equipment	45,216		17,551	751,251
Other	56,634		78,891	64,100
Grants	-		-	-
TOTAL	\$ 1,026,483	\$	1,126,904	\$ 2,065,688

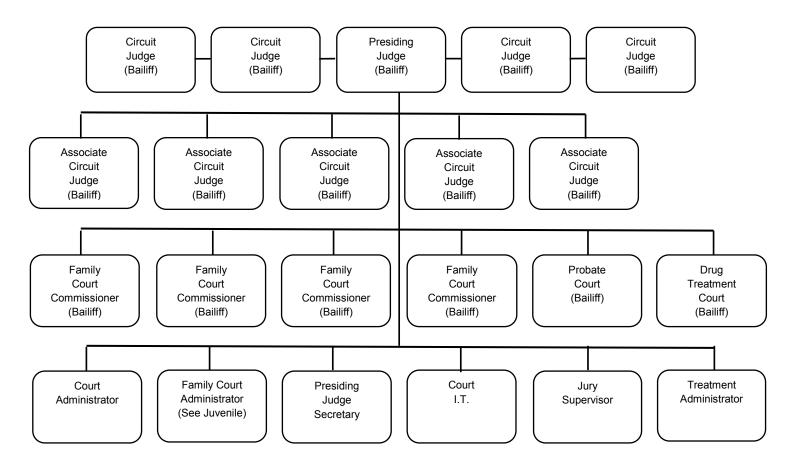


31st Judicial Courts

Personnel Data

	2013 Budget	2014 Budget	2015 Budget	
Court Administrator	1	1	1	
Jury Supervisor	1	1	1	
Bailiff	15	16	19	
Total	17	18	21	

Organizational Chart



^{*}Each Judge and Commissioner also have a Court Clerk and Secretary assigned to them.

^{**}All Judges, Commissioners, Court Clerks, and Secretaries are funded by the State of Missouri.

Account Nu	mber	2013 Actuals	2014 Budget	2014 Year End Est.	2015 Recommended	2015 Appropriated
101 101-101	General Revenue Circuit Courts					
101-101-510	00 Salary and Benefits					
101-21-101-5	51102 Salary - Circuit Court	535,308	583,592	565,704	674,523	674,523
101-21-101-5	51111 Salary - Temp.Bailiffs, Circuit Court	86,266	95,000	84,654	95,000	95,000
	51112 Salary - Part-Time, Jury	8,603	10,000	10,080	10,000	10,000
	51201 FICA -Circuit Court	46,977	51,258	49,488	50,360	50,360
	51211 LAGERS -Circuit Court 51221 Group Insurance - Circuit Court	48,395 70,874	47,505 83,652	48,956 84,283	50,124 112,716	50,124 112,716
	51301 Worker's Compensation - Circuit Court	13,267	15,117	16,748	19,323	19,323
Total	Salary and Benefits	809,690	886,124	859,913	1,012,046	1,012,046
101-101-520	00 Contractual					
101-21-101-5	52257 Legal Counsel - Circuit Court	7,932	6,500	11,076	10,500	10,500
Total	Contractual	7,932	6,500	11,076	10,500	10,500
101-101-530	00 Training and Meetings					
101-21-101-5	53301 Training & Meetings - Circuit Court	10,942	45,000	18,418	42,500	42,500
	3305 Training - Circuit Court	1,205	9,500	5,293	9,500	9,500
	33306 Dues - Judges & Commissioners	4,575	6,080	6,560	6,460	6,460
Total	Training and Meetings	16,722	60,580	30,271	58,460	58,460
101-101-540	00 Maintenance					
101-21-101-5	64402 Computer Maintenance - Circuit Courts	22,548	44,000	44,000	77,905	77,905
Total	Maintenance	22,548	44,000	44,000	77,905	77,905
101-101-550	00 Supplies					
101-21-101-5	55501 Office Supplies - Circuit Court	15,027	26,274	26,274	29,426	29,426
	55502 Office Supplies-EDP	19,140	24,000	24,000	24,000	24,000
	55503 Office Supplies - Jury Admin	2,751	2,500	2,500	2,500	2,500
101-21-101-5	• •	6,550	7,000	8,400	7,500	7,500
101-21-101-5	5531 Books & Publications - Circuit Court	24,273	22,500	24,028	28,000	28,000
Total	Supplies	67,741	82,274	85,202	91,426	91,426
101-101-560	00 Capital and Equipment					
101-21-101-5	66611 Capital - Circuit Court	10,501	9,000	688	726,601	726,601
101-21-101-5	6612 Computers - Circuit Court	34,715	63,750	16,863	24,650	24,650
Total	Capital and Equipment	45,216	72,750	17,551	751,251	751,251
101-101-570	00 Other					
101-21-101-5	57703 Other Court Expense	11,353	15,000	15,000	15,000	15,000
	67704 Guardian Ad Litem Fees - Circuit Court	44,921	48,500	63,291	48,500	48,500
101-21-101-5	57705 ADA Interpreter - Circuit Court	360	600	600	600	600
Total	Other	56,634	64,100	78,891	64,100	64,100
Total	Circuit Courts	1,026,483	1,216,328	1,126,904	2,065,688	2,065,688

Circuit Clerk

Program Description

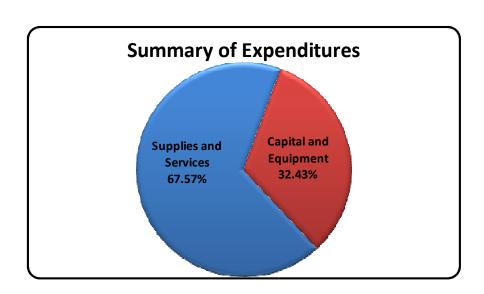
Budget Highlights

NO DESCRIPTION.

- 0.10% of General Fund Budget
- Circuit Clerk conference room remodel

Summary of Expenditures

	 2013 2014 Actuals Estimate			2015 Budget	
Salary and Benefits	\$ -	\$	-	\$	-
Supplies and Services:					
Contractual	-		100		100
Training and Meetings	488		950		900
Maintenance	-		-		-
Supplies	16,105		12,593		24,000
Total Supplies and Services:	 16,593		13,643		25,000
Capital and Equipment	-		-		12,000
Other	-		-		-
Grants	-		-		-
TOTAL	\$ 16,593	\$	13,643	\$	37,000



Account Number	2013 Actuals	2014 Budget	2014 Year End Est.	2015 Recommended	2015 Appropriated
101-105 Circuit Clerk		<u> </u>			
101-105-52000 Contractual					
101-21-105-52257 Legal Counsel - Circuit Clerk	0	100	100	100	100
Total Contractual	0	100	100	100	100
101-105-53000 Training and Meetings					
101-21-105-53301 Training & Meetings - Circuit Clerk	488	900	950	900	900
Total Training and Meetings	488	900	950	900	900
101-105-55000 Supplies					
101-21-105-55501 Office Supplies - Circuit Clerk 101-21-105-55521 Postage - Title IV-D, Circuit Clerk	14,216 1,889	21,000 2,000	10,593 2,000	22,000 2,000	22,000 2,000
Total Supplies	16,105	23,000	12,593	24,000	24,000
101-105-56000 Capital and Equipment					
101-21-105-56621 Improvements - Circuit Clerk	0	0	0	12,000	12,000
Total Capital and Equipment	0	0	0	12,000	12,000
Total Circuit Clerk	16,593	24,000	13,643	37,000	37,000

Juvenile Court

Program Description

The purpose of Juvenile Court is to facilitate the care, protection and discipline of children who come within the jurisdiction of the Juvenile Court. The court provides these children with the care, guidance and control,

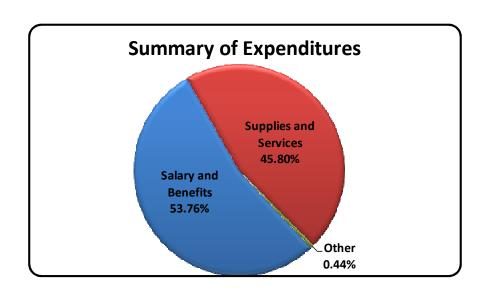
preferably in his/her home, which will be conducive to the child's welfare and the best interest of the state.

Budget Highlights

• 8.36% of General Fund Budget

Summary of Expenditures

-	2013 Actuals	2014 Estimate	2015 Budget
Salary and Benefits	\$ 1,528,059	\$ 1,547,647	\$ 1,697,893
Supplies and Services:			
Contractual	1,173,078	1,005,000	1,411,000
Training and Meetings	3,852	7,500	7,500
Maintenance	-	-	-
Supplies	17,801	28,000	28,000
Total Supplies and Services:	1,194,731	1,040,500	1,446,500
Capital and Equipment	_	4,955	_
Other	13,528	14,357	14,000
Grants	-	-	-
TOTAL	\$ 2,736,318	\$ 2,607,459	\$ 3,158,393

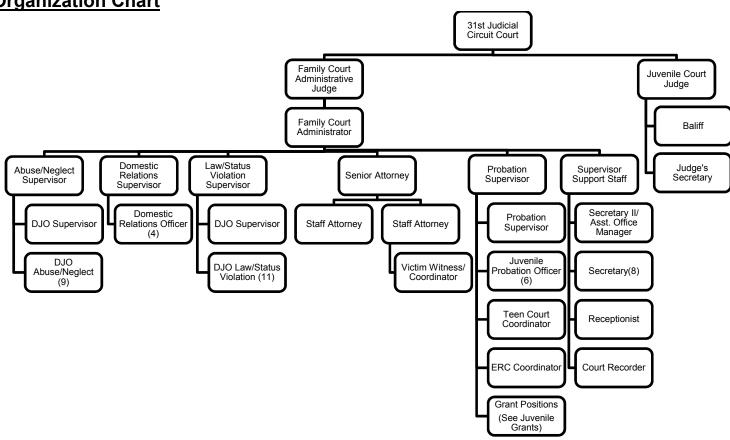


Juvenile Court

Personnel Data

	2013 Budget	2014 Budget	2015 Budget
Family Court & Juvenile Administrator	1	1	1
Staff Attorney II	1	1	1
Chief Officer, Domestic Relations	0	1	1
Supervisor, Juvenile Probation	1	1	1
Supervisor, Juvenile Officer	4	4	4
Probation Office/ERC Coordinator	1	1	1
Domestic Relations	2	2	2
Supervisor, Support Staff	1	1	1
Deputy Juvenile Officer	12	12	12
Victim Witness Coordinator	1	1	1
Probation Officer	1	1	1
Teen Court Coordinator	1	1	1
Secretary II	6	6	7
Court Clerk	1	1	0
Receptionist	1	1	1
Total	34	35	35

Organization Chart



Account Number	2013 Actuals	2014 Budget	2014 Year End Est.	2015 Recommended	2015 Appropriated
101-106 Juvenile Court					
101-106-51000 Salary and Benefits					
101-22-106-51102 Salary - Juvenile Court 101-22-106-51111 Salary - Part-Time, Juvenile Court	1,172,126 7,732	1,265,420 0	1,184,998 7,791	1,282,674 10,178	1,282,674 10,178
101-22-106-51201 FICA - Juvenile Court 101-22-106-51211 LAGERS - Juvenile Court	86,419 100,240	92,746 97,437	87,694 84,976	95,893 82,092	95,893 82,092
101-22-106-51221 Group Insurance - Juvenile Court	161,542	215,059	182,188	227,056	227,056
Total Salary and Benefits	1,528,059	1,670,662	1,547,647	1,697,893	1,697,893
101-106-52000 Contractual					
101-22-106-52257 Legal Counsel - Juvenile Court	1,168,907	1,400,000	1,000,000	1,400,000	1,400,000
101-22-106-52258 Court & Witness - Juvenile Court 101-22-106-52271 Medical Service - Juvenile Court	4,171 0	5,000 6,000	5,000 0	5,000 6,000	5,000
101-22-100-52271 Wedical Service - Juverille Court	U	6,000	U	6,000	6,000
Total Contractual	1,173,078	1,411,000	1,005,000	1,411,000	1,411,000
101-106-53000 Training and Meetings					
101-22-106-53301 Training & Meetings - Juvenile Court	3,852	7,500	7,500	7,500	7,500
Total Training and Meetings	3,852	7,500	7,500	7,500	7,500
101-106-55000 Supplies					
101-22-106-55501 Office Supplies - Juvenile Court	17,326	26,000	26,000	26,000	26,000
101-22-106-55531 Books & Publications - Juvenile Court	474	2,000	2,000	2,000	2,000
Total Supplies	17,800	28,000	28,000	28,000	28,000
101-106-56000 Capital and Equipment					
101-22-106-56611 Capital - Juvenile Court	0	0	4,955	0	0
Total Capital and Equipment	0	0	4,955	0	0
101-106-57000 Other					
101-22-106-57706 Probation Services - Juvenile Court	7,800	14,000	7,913	14,000	14,000
101-22-106-57707 Supervised Visitation - Juvenile	5,729	0	6,444	0	0
Total Other	13,529	14,000	14,357	14,000	14,000
Total Juvenile Court	2,736,318	3,131,162	2,607,459	3,158,393	3,158,393

Juvenile Detention

Program Description

Juvenile Detention is used when it is necessary to hold a child until a court hearing can be held or other disposition made. Generally, a child is detained if the

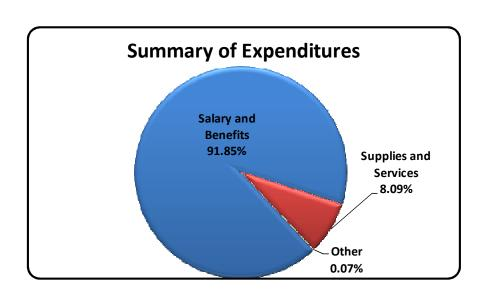
court believes the child is a serious and immediate danger to himself or others.

Budget Highlights

• 8.36% of General Fund Budget

Summary of Expenditures

-	 2013 Actuals	2014 Estimate				2015 Budget
Salary and Benefits	\$ 609,189	\$	582,607	\$	671,274	
Supplies and Services:						
Contractual	24,709		28,143		27,000	
Training and Meetings	2,004		3,000		3,000	
Maintenance	-		20		-	
Supplies	22,367		27,262		29,100	
Total Supplies and Services:	49,080		58,425		59,100	
Capital and Equipment	_		_		_	
Other	171		145		500	
Grants	-		-		-	
TOTAL	\$ 658,440	\$	641,177	\$	730,874	

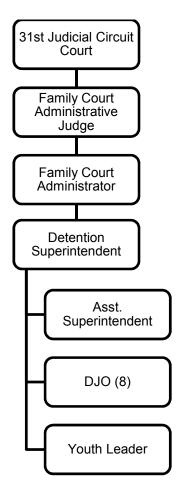


Juvenile Detention

Personnel Data

	2013 Budget	2014 Budget	2015 Budget
Superintendent, Juvenile Detention	1	1	1
Assistant Superintendent, Juvenile Detention	1	1	1
Deputy Juvenile Officer	7	7	7
Youth Leader	5	5	5
Total	14	14	14

Organization Chart



Account Number	2013 Actuals	2014 Budget	2014 Year End Est.	2015 Recommended	2015 Appropriated
101-107 Juvenile Detention					
101-107-51000 Salary and Benefits					
101-22-107-51102 Salary - Juvenile Detention 101-22-107-51111 Salary - Part-Time, Juvenile Detention 101-22-107-51201 FICA - Juvenile Detention	427,233 47,548 35,671	450,502 0 33,804	411,264 43,038 34,010	459,888 47,508 37,995	459,888 47,508 37,995
101-22-107-51211 LAGERS - Juvenile Detention 101-22-107-51221 Group Insurance - Juvenile Detention	34,415 64,322	34,689 71,447	26,941 67,354	29,433 96,450	29,433 96,450
Total Salary and Benefits	609,189	590,442	582,607	671,274	671,274
101-107-52000 Contractual					
101-22-107-52249 Education & Life Skills - Juvenile Det 101-22-107-52271 Medical Service - Juvenile Detention	1,615 23,094	0 27,000	1,143 27,000	0 27,000	0 27,000
Total Contractual	24,709	27,000	28,143	27,000	27,000
101-107-53000 Training and Meetings					
101-22-107-53301 Training & Meetings-Juvenille Detention	2,004	3,000	3,000	3,000	3,000
Total Training and Meetings	2,004	3,000	3,000	3,000	3,000
101-107-54000 Maintenance					
101-22-107-54401 Equipment Rep/Maint - Juvenile Detentio	0	0	20	0	0
Total Maintenance	0	0	20	0	0
101-107-55000 Supplies					
101-22-107-55531 Publications - Juvenile Detention 101-22-107-55561 Food & Kitchen Supplies - Juvenile Det 101-22-107-55572 Clothing - Juvenile Detention 101-22-107-55582 Other Household Supplies - Juvenile Det 101-22-107-55587 Personal Supplies - Juvenile Detention	30 19,684 1,427 268 659 299	100 25,000 1,500 500 1,500 500	100 25,000 1,500 0 347 315	100 25,000 1,500 500 1,500 500	100 25,000 1,500 500 1,500 500
Total Supplies	22,367	29,100	27,262	29,100	29,100
101-107-57000 Other					
101-22-107-57799 Miscellaneous - Juvenile Detention	171	500	145	500	500
Total Other	171	500	145	500	500
Total Juvenile Detention	658,440	650,042	641,177	730,874	730,874

Juvenile Grants

Program Description

The purpose of the Juvenile Services – Division of Youth Services (DYS) grant funding is to provide local community based services to adjudicated juveniles who have been on probation. The second goal is to divert

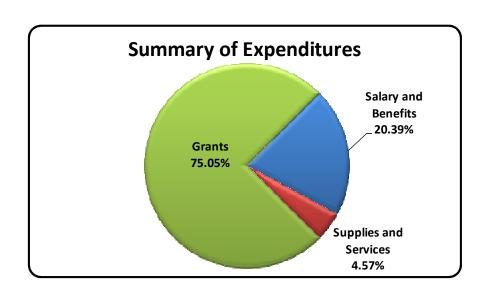
these juveniles from further penetration into the juvenile justice system.

Budget Highlights

• 1.09% of General Fund Budget

Summary of Expenditures

.	 2013 Actuals	E	2014 Estimate		2015 Budget
Salary and Benefits	\$ 52,661	\$	62,190	\$	83,874
Supplies and Services:	0.400				40.700
Contractual	9,482		-		18,792
Training and Meetings	-		-		-
Maintenance	-		-		-
Supplies	-		21,568		
Total Supplies and Services:	9,482		21,568		18,792
Capital and Equipment	-		-		-
Other	-		-		-
Grants	353,004		282,279		308,776
TOTAL	\$ 415,147	\$	366,037	\$	411,442

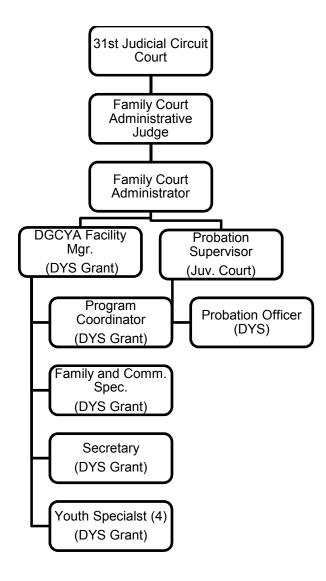


Juvenile Grants

Personnel Data

	2013 Budget	2014 Budget	2015 Budget
DYS Probation Officer	2	1	1
Group Home Facility Manager	1	1	1
Program Coordinator	1	1	0
Group Home Youth Specialist	4	4	1
Group Home Secretary	1	1	1
Family and Community Specialist	1	1	3
JAIBG Grant	1	0	0
Total	11	9	7

Organization Chart



Account Number	2013 Actuals	2014 Budget	2014 Year End Est.	2015 Recommended	2015 Appropriated
101-108 Juvenile Grants		•			
101-108-51000 Salary and Benefits					
101-22-108-51201 FICA - Juvenile Grants 101-22-108-51211 LAGERS - Juvenile Grants 101-22-108-51221 Group Insurance - Juvenile Grants	16,447 10,132 26,082	21,628 14,989 58,614	15,905 10,458 35,827	17,528 11,926 54,420	17,528 11,926 54,420
Total Salary and Benefits	52,661	95,231	62,190	83,874	83,874
101-108-52000 Contractual					
101-22-108-52413 Enhanced Alternatives to Detention	9,482	21,568	0	18,792	18,792
Total Contractual	9,482	21,568	0	18,792	18,792
101-108-55000 Supplies					
101-22-108-55581 Supplies - GIRLS	0	0	21,568	0	0
Total Supplies	0	0	21,568	0	0
101-108-58000 Grants					
101-22-108-58102 Salary - Juvenile Grants 101-22-108-58201 Contractual - Juvenile Grants 101-22-108-58203 Incentives - Juvenile Grants 101-22-108-58205 Contractual - GIFTS 101-22-108-58225 Telephone - Youth Academy 101-22-108-58302 Training & Meetings - GIFTS 101-22-108-58304 Training & Meetings - Juvenile Grants 101-22-108-58304 Training & Meetings - Juvenile Grants 101-22-108-58301 Vehicle Operations - Youth Academy 101-22-108-58501 Other Supplies - Youth Academy 101-22-108-58504 Book & Publications - Youth Academy 101-22-108-58505 Computer Supplies - Youth Academy 101-22-108-58525 Food - Youth Academy 101-22-108-58525 Supplies - GIFTS 101-22-108-58585 Supplies - GIFTS 101-22-108-58585 Supplies - ERC 101-22-108-58621 Equipment - Juvenile Grants	177,499 39,422 39,549 5,000 29,530 839 3,904 1,398 2,931 2,320 1,619 0 3,995 0 1,869 2,810 3,964 66 2,942 7,422 18,082	259,480 25,012 24,000 0 27,517 0 0 481 0 5,950 350 50 350 50 1,300 0 12,364 50 2,002 0 1,000	165,305 43,741 24,000 0 27,517 0 0 0 5,950 350 0 0 12,364 50 2,002 0 1,000	186,347 43,514 24,000 0 27,517 1,000 0 481 400 5,950 2,401 50 350 50 1,300 0 12,364 50 2,002 0 1,000	186,347 43,514 24,000 0 27,517 1,000 0 481 400 5,950 2,401 50 350 50 1,300 0 12,364 50 2,002 0 1,000
101-22-108-58799 Miscellaneous - Youth Academy	7,843	0	0	0	0
Total Grants	353,004	359,956	282,279	308,776	308,776
Total Juvenile Grants	415,147	476,755	366,037	411,442	411,442

Prosecuting Attorney

Program Description

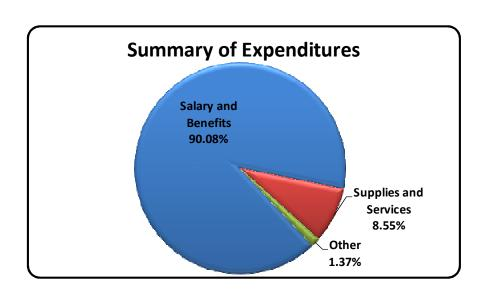
The Prosecuting Attorney is responsible for prosecuting all state criminal violations that occur in Greene County, including state tax child enforcement.

Budget Highlights

- 6.50% of General Fund Budget
- 1 Additional FTE (Traffic Court Secretary)

Summary of Expenditures

	2013 Actuals	2014 Estimate	2015 Budget
Salary and Benefits	\$ 2,052,218	\$ 1,854,143	\$ 2,212,714
Supplies and Services:			
Contractual	30,490	29,559	49,394
Training and Meetings	6,315	6,795	7,830
Maintenance	-	-	-
Supplies	45,355	41,918	152,745
Total Supplies and Services:	82,160	78,272	209,969
Capital and Equipment	-	-	-
Other	1,448	-	33,704
Grants	-	-	-
TOTAL	\$ 2,135,826	\$ 1,932,415	\$ 2,456,387

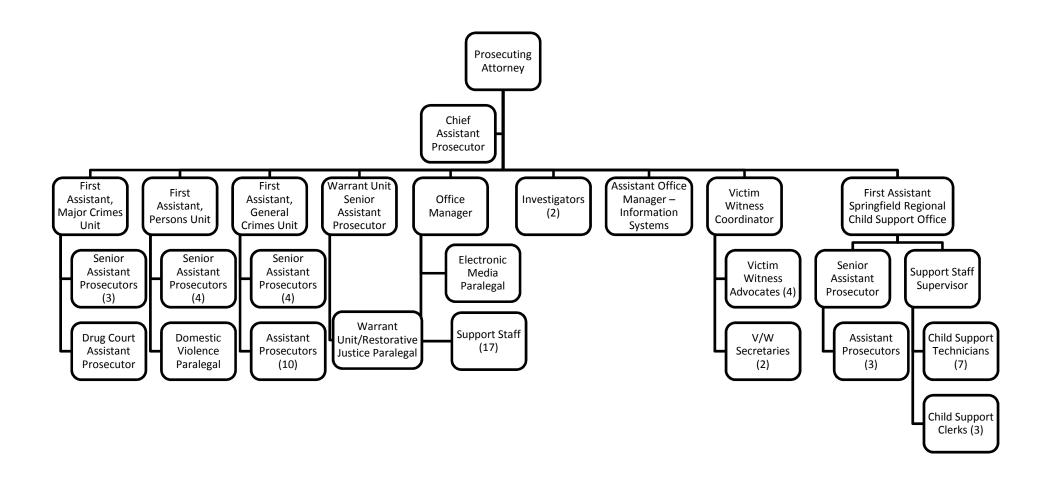


Prosecuting Attorney

Personnel Data

	2013 Budget	2014 Budget	2015 Budget
Prosecuting Attorney	1	1	1
Chief Assistant Prosecuting Attorney	1	1	1
First Assistant Prosecuting Attorney	3	3	3
Senior Assistant Prosecuting Attorney	9	7	9
Assistant Prosecuting Attorney	2	2	2
Office Manager	1	1	1
Major Crimes Investigator	2	2	2
Assistant Office Manager, Information Systems	1	1	1
Victim and Community Services Coordinator	1	1	1
Director of Restorative Justice	1	1	1
Paralegal	1	1	1
Victim Witness Advocate	2	1	2
Secretary, Assistant Office Manager	1	1	1
Secretary	12	10	13
Total	38	33	39

Organization Chart



Account Number	2013 Actuals	2014 Budget	2014 Year End Est.	2015 Recommended	2015 Appropriated
101-181 Prosecuting Attorney					
101-181-51000 Salary and Benefits					
101-23-181-51101 Salary - Prosecutor 101-23-181-51102 Salary - Reg.Staff, Prosecuting Attorney 101-23-181-51201 FICA -Prosecuting Attorney 101-23-181-51211 LAGERS -Prosecuting Attorney 101-23-181-51221 Group Insurance - Prosecuting Attorney 101-23-181-51301 Worker's Compensation - Prosecutor	116,858 1,493,761 119,378 128,877 190,539 2,805	116,858 1,357,158 109,411 114,057 194,951 2,768	125,287 1,337,589 107,128 105,462 176,481 2,196	133,716 1,349,587 108,619 94,641 199,395 2,902	133,716 1,594,678 130,241 110,262 240,915 2,902
Total Salary and Benefits	2,052,218	1,895,203	1,854,143	1,888,860	2,212,714
101-181-52000 Contractual					
101-23-181-52201 Contract Labor - Prosecuting Attorney 101-23-181-52227 Telephone - Prosecuting Attorney 101-23-181-52227 MULES TermDed.Line - Prosecuting Attorney 101-23-181-52257 Legal Counsel - Prosecuting Attorney 101-23-181-52258 Victim Witness - Prosecuting Attorney 101-23-181-52259 Depositions & Trans Prosecuting Atty	1,449 812 3,744 7,896 251 16,338	0 0 3,744 4,500 150 21,000	0 0 3,838 4,426 150 21,145	0 0 3,744 4,500 150 41,000	0 0 3,744 4,500 150 41,000
Total Contractual	30,490	29,394	29,559	49,394	49,394
101-181-53000 Training and Meetings					
101-23-181-53306 Prof.Organization Dues-Prosecuting Atty	6,315	6,795	6,795	7,830	7,830
Total Training and Meetings	6,315	6,795	6,795	7,830	7,830
101-181-55000 Supplies					
101-23-181-55258 Expert Witness - Prosecuting Attorney 101-23-181-55531 Office Supplies - Prosecuting Attorney 101-23-181-55531 Books & Publications - Prosecuting Atty	3,910 16,201 25,244	10,000 15,000 27,745	500 15,398 26,020	110,000 15,000 27,745	110,000 15,000 27,745
Total Supplies	45,355	52,745	41,918	152,745	152,745
101-181-57000 Other					
101-23-181-57711 Case V/W Expense - Prosecuting Attorne 101-23-181-57712 Case Preparation - Prosecuting Attorney	0 1,448	0 1,000	0 0	13,664 20,040	13,664 20,040
Total Other	1,448	1,000	0	33,704	33,704
Total Prosecuting Attorney	2,135,826	1,985,137	1,932,415	2,132,533	2,456,387

Prosecuting Attorney Title IV-D

Program Description

A State Title IV-D grant provides funding for the child support enforcement division. The primary purpose is to establish and enforce obligations owed to the State pursuant to assignment of support, using civil or criminal proceedings as deemed necessary by the Prosecuting Attorney. If the amount of obligation has not been determined because a court order does not exist covering assigned rights, the Prosecuting Attorney shall obtain a court order for support using appropriate civil proceedings. This department also establishes and

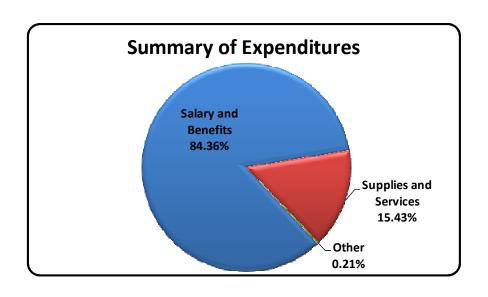
enforces support obligations for persons who are not recipients of public assistance, but who have made application for support enforcement services pursuant to Section 454.425, RSMo.

Budget Highlights

- 2.51% of the General Fund Budget
- 100% Grant Funded

Summary of Expenditures

	 2013 Actuals	E	2014 Estimate		2015 Budget
Salary and Benefits	\$ 716,835	\$	717,216	\$	800,664
Supplies and Services:					
Contractual	107,818		107,870		109,150
Training and Meetings	10,826		15,600		15,000
Maintenance	3,499		5,354		6,299
Supplies	37,082		47,046		15,976
Total Supplies and Services:	159,225		175,870		146,425
Capital and Equipment	-		-		-
Other	2,083		2,000		2,000
Grants	-		-		-
TOTAL	\$ 878,143	\$	895,086	\$	949,089



Prosecuting Attorney Title IV-D

Personnel Data

	2013 Budget	2014 Budget	2015 Budget
Chief Assistant Prosecuting Attorney	1	1	1
Assistant Prosecuting Attorney	3	3	3
Supervisor, Child Support	1	1	1
Investigator	0	0	0
Child Support Technician	7	7	7
Clerk, Child Support	3	3	3
Total	16	16	16

Organization Chart

(See Prosecuting Attorney)

Account Number	2013 Actuals	2014 Budget	2014 Year End Est.	2015 Recommended	2015 Appropriated
101-183 Pros. Atty Title IV-D					
101-183-51000 Salary and Benefits					
101-23-183-51102 Salary - Title IV-D	549,114	538,970	526,332	563,722	580,963
101-23-183-51111 Salary - Part-Time Title IV-D	1,897	20,550	16,746	21,174	21,810
101-23-183-51201 FICA - Title IV-D	41,397	42,355	40,837	44,217	47,650
101-23-183-51211 LAGERS - Title IV-D	44,660	40,649	39,162	37,433	37,427
101-23-183-51221 Group Insurance - Title IV-D	79,089	98,738	93,192	111,734	111,719
101-23-183-51301 Workmen's Comp Title IV-D	678	937	947	1,095	1,095
Total Salary and Benefits	716,835	742,199	717,216	779,375	800,664
101-183-52000 Contractual					
101-23-183-52212 Building Liability Insurance-Title IV-D	131	131	138	140	140
101-23-183-52225 Telephone - Title IV-D	18,770	20,420	16,237	18,000	18,000
101-23-183-52265 Rent - Title IV-D	88,917	91,495	91,495	92,864	91,010
Total Contractual	107,818	112,046	107,870	111,004	109,150
101-183-53000 Training and Meetings					
101-23-183-53301 Training & Meetings - Title IV-D	10,826	15,600	15,600	19,699	15,000
Total Training and Meetings	10,826	15,600	15,600	19,699	15,000
101-183-54000 Maintenance					
101-23-183-54401 Equip.repair/Maint Title IV-D	3,311	2,900	2,900	1,140	1,140
101-23-183-54402 Computer Maintenance Title IV-D	188	1,000	0	1,000	1,000
101-23-183-54403 Equipment Lease - Title IV-D	0	2,454	2,454	4,159	4,159
Total Maintenance	3,499	6,354	5,354	6,299	6,299
101-183-55000 Supplies					
101-23-183-55501 Office Expense - Title IV-D	20,855	25,992	25,992	17,158	4,222
101-23-183-55521 Postage - Title IV-D	7,648	11,500	11,500	6,000	5,200
101-23-183-55531 Books & Publications - Title IV-D	8,579	9,554	9,554	6,554	6,554
Total Supplies	37,082	47,046	47,046	29,712	15,976
101-183-57000 Other					
101-23-183-57711 Investigative Cost - Title IV-D	140	0	0	0	0
101-23-183-57715 Sheriff Fees - Title IV-D	1,943	24,600	2,000	3,000	2,000
Total Other	2,083	24,600	2,000	3,000	2,000
Total Pros. Atty Title IV-D	878,143	947,845	895,086	949,089	949,089

Sheriff

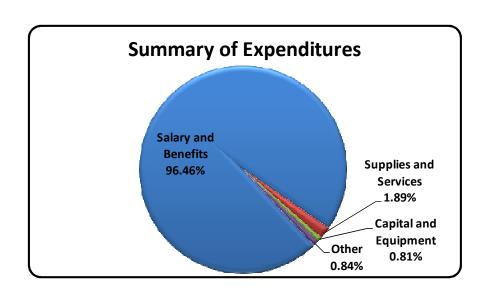
Program Description

The Sheriff's current program provides law enforcement for Greene County, utilizing a Division and District concept to provide the staff proficiency to cover a jurisdiction of approximately 670 square miles.

Budget Highlights

- 12.24% of General Fund Budget
- 10 OS2 Personal Ballistic Shields Patrol
- 60 LED Replacement heads for Mag Lights – Patrol
- HI-SCAN 6040i Heimann X-Ray Technology
 Court Security

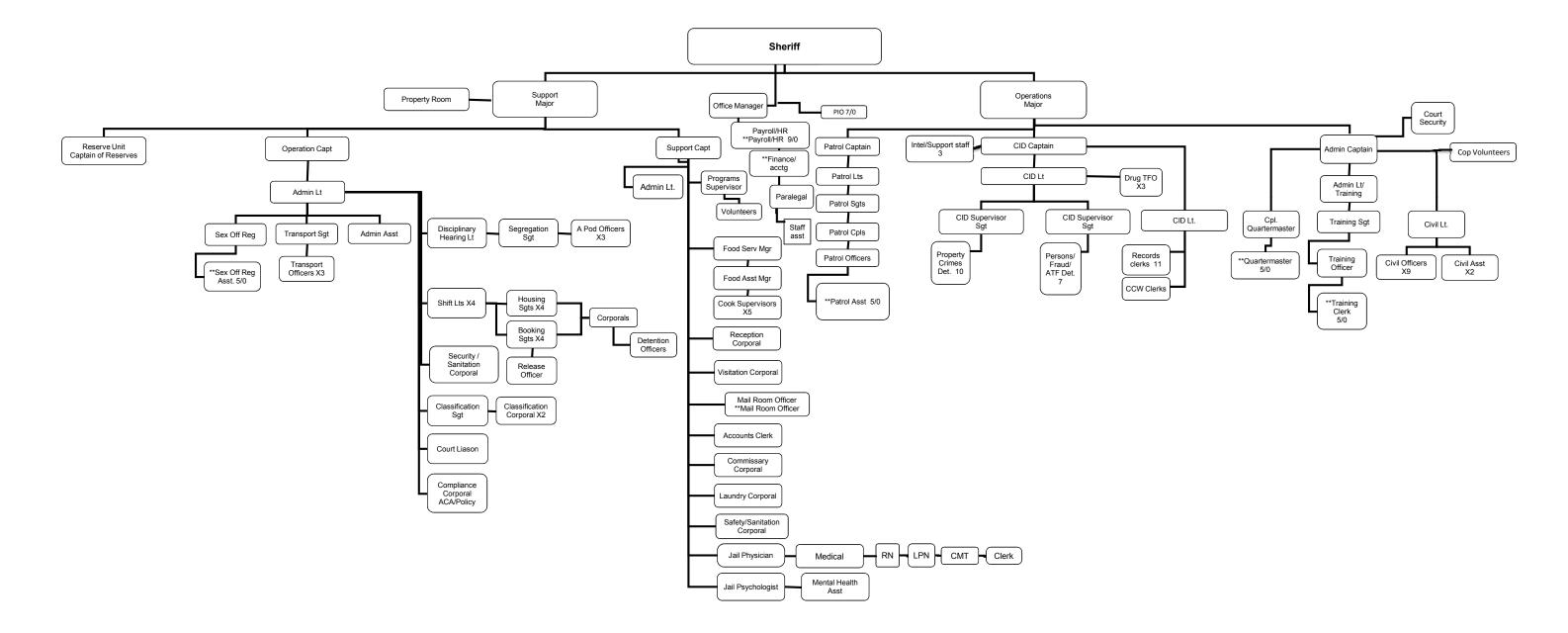
	2013 Actuals	2014 Estimate	2015 Budget
Salary and Benefits	\$ 4,242,496	\$ 4,225,722	\$ 4,459,188
Supplies and Services:			
Contractual	35,700	22,915	22,280
Training and Meetings	22,698	22,221	22,000
Maintenance	16,095	19,065	19,000
Supplies	29,493	25,058	24,000
Total Supplies and Services:	103,986	89,259	87,280
Capital and Equipment	-	-	37,583
Other	36,630	38,494	39,000
Grants	-	-	-
TOTAL	\$ 4,383,112	\$ 4,353,475	\$ 4,623,051



Sheriff

Personnel Data

 	2013 Budget	2014 Budget	2015 Budget
Sheriff	1	1	1
Chief Legal Counsel	1	1	0
Major	1	1	1
Captain	3	3	3
Lieutenant	7	7	7
Sergeant	15	15	10
Corporal	8	8	13
Deputy	36	36	37
Payroll/Grants Coordinator	1	1	1
Evidence Custodian	1	1	1
Clerk	13	13	13
Total	87	87	87



	Account Number	2013 Actuals	2014 Budget	2014 Year End Est.	2015 Recommended	2015 Appropriated
101-31-201-5101 Salary - Shortiff 28-17 80.127	101-201 Sheriff					
101-31-201-51111 Salary - Reg.Employees, Sheriff 68,447	101-201-51000 Salary and Benefits					
101-31-201-511115 Graph Cynetime - Sheriff 68,847 0 13,192 13,838 14,253 101-31-201-51115 Graph Cynetime - Sheriff 106,384 200,000 10,655 102,304 103,000 10,655 102,304 103,000 103,341 66,650 88,350 101-31-201-51119 Slabry - Sheriff 55,074 55,000 52,341 56,650 88,350 101-31-201-51201 FIGA - Sheriff 55,074 55,000 52,341 56,650 88,350 101-31-201-51201 FIGA - Sheriff 274,643 250,366 244,167 101-31-201-51201 FIGA - Sheriff 274,643 255,366 244,167 245,328 254,853 232,207 233,045 101-31-201-51201 700 - Sheriff 445,755 541,481 506,594 592,617 593,045 101-31-201-51202 7000 50,000 70,722 50,000 50,000 101-31-201-51202 7000 70,000 70,000 70,000 70,000 70,000 70,000 70,000 20,000 20,000 20,000 20,000 20,000 20,000 <t< td=""><td>101-31-201-51101 Salary - Sheriff</td><td>80,127</td><td>80,127</td><td>80,127</td><td>82,531</td><td>84,721</td></t<>	101-31-201-51101 Salary - Sheriff	80,127	80,127	80,127	82,531	84,721
101-31-201-51115 Gard Overtime - Sheriff 106.384 200.000 101.682 102.304 56.665 58.350 101-31-201-51117 Holiday Pay - Sheriff 56.074 55.000 52.341 56.665 58.350 101-31-201-51119 Salary - DSSSF 64.553 64.926 70.273 78.458 77.860 101-31-201-51201 FICAR - Sheriff 274.643 245.238 254.883 235.207 237.304 101-31-201-51211 LAGERS - Sheriff 274.643 245.238 254.883 232.207 237.304 101-31-201-51211 Capta name - Sheriff 71.023 70.737 78.134 90.029 90.029 101-31-201-51301 Worker's Compensation - Sheriff 71.023 70.737 78.134 90.029 90.029 101-31-201-51503 Uniforms - Sheriff 71.023 70.737 78.134 90.029 90.029 101-31-201-51503 Uniforms - Sheriff 4242.496 4.382.107 4.225,722 4.388.925 4.459.08 101-31-201-52000 Contractual 101-31-201-52000 Contractual 101-31-201-52227 Legal Counsel - Sheriff 2.982 2.280 2.227 2.280 2.2280 101-31-201-52227 Legal Counsel - Sheriff 2.982 2.280 2.291 2.280 2.280 101-31-201-53227 Legal Counsel - Sheriff 21.617 20.000 20						
101-31-201-51117 Holiday Pay - Sheriff 55.074 55.000 52.341 56.850 58.356 101-31-201-5119 Salary - DSSSF 64.555 64.956 70.273 78.458 77.860 101-31-201-51201 FICA - Sheriff 231.003 217.669 227.884 235.366 244.167 101-31-201-51201 FICA - Sheriff 231.003 217.669 227.884 235.366 244.167 101-31-201-51201 FICA - Sheriff 231.003 217.669 227.884 235.366 244.167 210-31-201-51201 Group Insurance - Sheriff 445.475 541.481 508.594 592.617 593.045 101-31-201-51502 Preemployment/Drug Screening-Shrf 71.023 70.737 78.134 90.029 90.029 101-31-201-51503 Uniforms - Sheriff 71.023 70.737 78.134 90.029 90.029 101-31-201-51503 Uniforms - Sheriff 42.446 4.382,107 4.225,722 5.000 5.000 45.000 101-31-201-52227 Connection Cost - MULES - Sheriff 2.982 2.280 2.227 2.280 2.280 2.280 101-31-201-52227 Connection Cost - MULES - Sheriff 3.2718 20.000 20.888 20.000						
101-31-201-51119 Salary - DSSSF 64,553 64,926 70.273 78,458 77,860 101-31-201-51201 FICA - Sheriff 231,003 217,669 227,884 235,366 244,167 101-31-201-51201 FICA - Sheriff 274,643 245,238 254,883 232,207 237,304 101-31-201-51201 Group insurance - Sheriff 274,643 245,238 254,883 232,207 237,304 101-31-201-51301 Worker's Compensation - Sheriff 71,023 70,737 78,134 90,029 90,029 101-31-201-51301 Worker's Compensation - Sheriff 71,023 70,737 78,134 90,029 90,029 101-31-201-51502 Peremptoment/Drug Screening-Shrf 11,072 5,000 7,722 5,000 5,000 101-31-201-51503 Uniforms - Sheriff 4,242,496 4,382,107 4,225,722 4,388,925 4,459,08 4,459,08 4,459,188 4,242,496 4,382,107 4,225,722 4,388,925 4,459,08 4,459,188 4,242,2496 2,280 2,227 2,280			,			
101-31-201-51201 FICA- Sheriff	• •			,		
101-31-201-5121	•					
101-31-201-51221 Group Insurance - Sheriff 446,475 541,481 508,594 592,617 593,045 101-31-201-51502 Preemployment/Drug Screening-Shrif 71,023 70,737 78,134 90,029 90,029 101-31-201-51503 Uniforms - Sheriff 71,023 70,737 78,134 90,029 90,029 101-31-201-51503 Uniforms - Sheriff 71,023 70,000 7,722 5,000 5,000 5,000 101-31-201-51503 Uniforms - Sheriff 4,242,496 4,382,107 4,225,722 4,388,925 4,459,188 101-201-52000 Contractual 101-31-201-52227 Connection Cost - MULES - Sheriff 2,982 2,280 2,227 2,280 2,280 101-31-201-52227 Legal Counsel - Sheriff 33,718 20,000 20,688 20,000 20,000 20,000 101-31-201-53000 Training and Meetings 101-31-201-53002 Staff Training - Sheriff 21,617 20,000 2,221 20,000 20,000 20,000 101-31-201-53002 Staff Training - Sheriff 1,081 2,000 2,221 22,000 22,000 101-31-201-53000 Maintenance 16,095 19,000 19,065 19,000 19,000 101-201-54000 Maintenance 16,095 19,000 19,065 19,000 19,000 101-201-55000 Supplies 29,493 24,000 25,058 24,000 24,000 101-201-55000 Capital and Equipment 29,493 24,000 25,058 24,000 24,000 101-201-56001 Capital and Equipment 20,493 24,000 25,058 24,000 24,000 101-201-56001 Capital and Equipment 20,493 24,000 25,058 24,000 24,000 24,000 101-201-56001 Capital and Equipment 20,493 35,000 35,						
101-31-201-51301			,	•		
11-31-201-51502 Preemployment/Drug Screening-Shf 11,072 5,000 50,000 101-301-201-51503 Uniforms - Sheriff 62,117 45,000 50,822 45,000 45,000 45,000 101-201-52000 Contractual 101-201-52227 Connection Cost - MULES - Sheriff 2,982 2,280 2,227 2,280 2,280 101-31-201-52227 Connection Cost - MULES - Sheriff 32,718 20,000 20,688 20,000 20,000 101-31-201-52257 Legal Counsel - Sheriff 21,617 20,000 20,000 20,000 20,000 20,000 101-31-201-53001 Training and Meetings 101-31-201-53011 Auto Expense - Sheriff 1,081 2,000 2,221 2,000 2,000 2,000 101-31-201-53011 Auto Expense - Sheriff 1,081 2,000 2,221 2,000 2,000 101-201-54000 Maintenance 16,095 19,000 19,065 19,000 19,000 101-201-55000 Supplies 101-31-201-55501 Office Supplies - Sheriff 29,493 24,000 25,058 24,000 24,000 101-201-55001 Capital and Equipment 101-31-201-55601 Capital and Equipment 20,400 20,400 20,500	•					
101-31-201-51603 Uniforms - Sheriff 62,117 45,000 50,822 45,000 45,000 Total Salary and Benefits 4,242,496 4,382,107 4,225,722 43,88,925 4,459,188 101-201-52000 Contractual 2,982 2,280 2,227 2,280 2,280 101-31-201-52227 Connection Cost - MULES - Sheriff 2,982 2,280 2,227 2,280 2,280 Total Contractual 35,700 22,280 22,2915 22,280 22,280 101-201-53000 Training and Meetings 35,700 22,280 22,915 22,280 22,280 101-31-201-53301 Auto Expense - Sheriff 21,617 20,000	•					
101-201-52000 Contractual	. ,					
101-31-201-52227 Connection Cost - MULES - Sheriff 2,982 2,280 2,227 2,280 20,000 20,0	Total Salary and Benefits	4,242,496	4,382,107	4,225,722	4,388,925	4,459,188
Total Contractual 32,718 20,000 20,688 20,000 20,000 Total Contractual 35,700 22,280 22,915 22,280 22,280 101-201-53000 Training and Meetings Training and Meetings 101-31-201-53301 Staff Training - Sheriff 21,617 20,000 19,000 19,000 19,000 19,000 19,000 19,000 19,000 19,000 19,000 19,000 19,000 19,000 19,000 19,000 19,000 19,000 19,000 <td>101-201-52000 Contractual</td> <td></td> <td></td> <td></td> <td></td> <td></td>	101-201-52000 Contractual					
Total Contractual 35,700 22,280 22,915 22,280 22,290 22,000 20,000	101-31-201-52227 Connection Cost - MULES - Sheriff	2 982	2 280	2 227	2 280	2 280
101-201-53000 Training and Meetings 101-31-201-53302 Staff Training - Sheriff 21,617 20,000 20,000 20,000 20,000 20,000 101-31-201-53311 Auto Expense - Sheriff 1,081 2,000 2,221 2,000 2,000 20						
101-31-201-53302 Staff Training - Sheriff 21,617 20,000	Total Contractual	35,700	22,280	22,915	22,280	22,280
Total Training and Meetings 22,698 22,000 2,221 2,000 2,000 101-201-54000 Maintenance 101-31-201-54401 Equipment Repair/Maint Sheriff 16,095 19,000 19,065 19,000 19,000 Total Maintenance 16,095 19,000 19,065 19,000 19,000 101-201-55000 Supplies 101-31-201-55501 Office Supplies - Sheriff 29,493 24,000 25,058 24,000 24,000 Total Supplies 29,493 24,000 25,058 24,000 24,000 101-201-56000 Capital and Equipment 0 0 0 0 37,583 Total Capital and Equipment 0 0 0 0 37,583 101-201-57000 Other 0 0 0 35,000 35,000 35,000 35,000 30,000 101-31-201-57712 Crime Prevention - Sheriff 2,004 2,000 2,000 2,000 2,000 2,000 2,000 2,	101-201-53000 Training and Meetings					
Total Training and Meetings 22,698 22,000 22,221 22,000 22,000 101-201-54000 Maintenance Total Equipment Repair/Maint Sheriff 16,095 19,000 19,065 19,000 19,000 Total Maintenance 16,095 19,000 19,065 19,000 19,000 101-201-55000 Supplies 29,493 24,000 25,058 24,000 24,000 Total Supplies 29,493 24,000 25,058 24,000 24,000 101-201-56000 Capital and Equipment 0 0 0 0 37,583 Total Capital and Equipment 0 0 0 0 37,583 Total Capital and Equipment 0 0 0 0 37,583 101-201-57000 Other 34,533 35,000 35,000 35,000 35,000 101-31-201-57713 Drug Enforcement - Sheriff 2,004 2,000 2,000 2,000 2,000 101-31-201-57713 Drug En	101-31-201-53302 Staff Training - Sheriff	21,617	20,000	20,000	20,000	20,000
101-201-54000 Maintenance 16,095 19,000 19,065 19,000	101-31-201-53311 Auto Expense - Sheriff	1,081	2,000	2,221	2,000	2,000
Total Maintenance 16,095 19,000 19,065 19,000 19,000 101-201-55000 Supplies 101-201-55001 Office Supplies - Sheriff 29,493 24,000 25,058 24,000 24,000 Total Supplies 29,493 24,000 25,058 24,000 24,000 101-201-56000 Capital and Equipment 0 0 0 0 37,583 Total Capital and Equipment 0 0 0 0 37,583 101-201-57000 Other 0 0 0 35,000 35,000 35,000 101-31-201-57711 Investigative Cost - Sheriff 34,533 35,000 35,000 35,000 2,000	Total Training and Meetings	22,698	22,000	22,221	22,000	22,000
Total Maintenance 16,095 19,000 19,065 19,000 19,000 101-201-55000 Supplies 29,493 24,000 25,058 24,000 24,000 Total Supplies 29,493 24,000 25,058 24,000 24,000 101-201-56000 Capital and Equipment 0 0 0 0 37,583 Total Capital and Equipment 0 0 0 0 37,583 101-201-57000 Other 0 0 35,000 35,000 35,000 35,000 35,000 35,000 30,000 101-31-201-57711 Investigative Cost - Sheriff 2,004 2,000 2,000 2,000 2,000 2,000 2,000 1,494 2,000 2,	101-201-54000 Maintenance					
101-201-55000 Supplies 101-31-201-55501 Office Supplies - Sheriff 29,493 24,000 25,058 24,000 24,000 Total Supplies 29,493 24,000 25,058 24,000 24,000 101-201-56000 Capital and Equipment 0 0 0 0 0 37,583 Total Capital and Equipment 0 0 0 0 37,583 101-201-57000 Other Other 0 35,000 35,000 35,000 35,000 35,000 35,000 2000 2,000 <td>101-31-201-54401 Equipment Repair/Maint Sheriff</td> <td>16,095</td> <td>19,000</td> <td>19,065</td> <td>19,000</td> <td>19,000</td>	101-31-201-54401 Equipment Repair/Maint Sheriff	16,095	19,000	19,065	19,000	19,000
Total Supplies 29,493 24,000 25,058 24,000 24,000 101-201-56000 Capital and Equipment Total Capital and Equipment 0 0 0 0 37,583 Total Capital and Equipment 0 0 0 0 37,583 101-201-57000 Other 101-201-57711 Investigative Cost - Sheriff 34,533 35,000 35,000 35,000 35,000 35,000 101-31-201-57712 Crime Prevention - Sheriff 2,004 2,000 2,	Total Maintenance	16,095	19,000	19,065	19,000	19,000
Total Supplies 29,493 24,000 25,058 24,000 24,000 101-201-56000 Capital and Equipment 0 0 0 0 37,583 Total Capital and Equipment 0 0 0 0 0 37,583 101-201-57000 Other 0 0 0 0 35,000 35,000 35,000 35,000 35,000 35,000 101-31-201-57711 Investigative Cost - Sheriff 2,004 2,000	101-201-55000 Supplies					
101-201-56000 Capital and Equipment 101-31-201-56611 Capital - Sheriff 0 0 0 0 0 37,583 Total Capital and Equipment 0 0 0 0 0 37,583 101-201-57000 Other 101-31-201-57711 Investigative Cost - Sheriff 34,533 35,000 35,000 35,000 35,000 101-31-201-57712 Crime Prevention - Sheriff 2,004 2,000 2,000 2,000 2,000 101-31-201-57713 Drug Enforcement - Sheriff 93 0 1,494 2,000 2,000 Total Other 36,630 37,000 38,494 39,000 39,000	101-31-201-55501 Office Supplies - Sheriff	29,493	24,000	25,058	24,000	24,000
Total Capital and Equipment 0 0 0 0 0 37,583 Total Capital and Equipment 0 0 0 0 0 37,583 101-201-57000 Other 34,533 35,000 35,000 35,000 35,000 35,000 35,000 35,000 35,000 2,000	Total Supplies	29,493	24,000	25,058	24,000	24,000
Total Capital and Equipment 0 0 0 0 0 37,583 101-201-57000 Other 101-31-201-57711 Investigative Cost - Sheriff 34,533 35,000 35,000 35,000 35,000 35,000 101-31-201-57712 Crime Prevention - Sheriff 2,004 2,000 2,000 2,000 2,000 2,000 101-31-201-57713 Drug Enforcement - Sheriff 93 0 1,494 2,000 2,0	101-201-56000 Capital and Equipment					
101-201-57000 Other 101-31-201-57711 Investigative Cost - Sheriff 34,533 35,000 35,000 35,000 35,000 35,000 2,000 39,000 39,000 39,000 39,000 39,000 39,000 39,000 39,000 30,000 30,000 30,000 30,000 30,000	101-31-201-56611 Capital - Sheriff	0	0	0	0	37,583
101-31-201-57711 Investigative Cost - Sheriff 34,533 35,000 35,000 35,000 35,000 101-31-201-57712 Crime Prevention - Sheriff 2,004 2,000 2,000 2,000 2,000 101-31-201-57713 Drug Enforcement - Sheriff 93 0 1,494 2,000 2,000 Total Other 36,630 37,000 38,494 39,000 39,000	Total Capital and Equipment	0	0	0	0	37,583
101-31-201-57712 Crime Prevention - Sheriff 2,004 2,000 2,000 2,000 2,000 101-31-201-57713 Drug Enforcement - Sheriff 93 0 1,494 2,000 2,000 Total Other 36,630 37,000 38,494 39,000 39,000	101-201-57000 Other					
101-31-201-57712 Crime Prevention - Sheriff 2,004 2,000 2,000 2,000 2,000 101-31-201-57713 Drug Enforcement - Sheriff 93 0 1,494 2,000 2,000 Total Other 36,630 37,000 38,494 39,000 39,000	101-31-201-57711 Investigative Cost - Sheriff	34,533	35,000	35,000	35,000	35,000
Total Other 36,630 37,000 38,494 39,000 39,000	101-31-201-57712 Crime Prevention - Sheriff	2,004	2,000	2,000	2,000	2,000
	101-31-201-57713 Drug Enforcement - Sheriff	93	0	1,494	2,000	2,000
Total Sheriff 4,383,112 4,506,387 4,353,475 4,515,205 4,623,051	Total Other	36,630	37,000	38,494	39,000	39,000
	Total Sheriff	4,383,112	4,506,387	4,353,475	4,515,205	4,623,051

Sheriff - HIDTA

Program Description

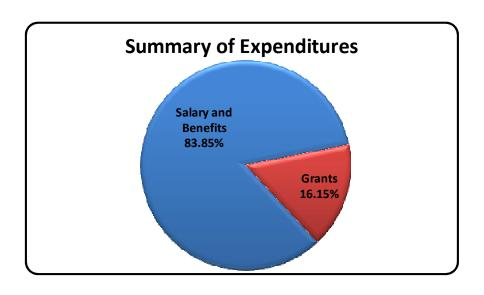
The High Intensity Drug Trafficking Areas (HIDTA) program was created by Congress with the Anti-Drug Abuse Act of 1988. HIDTA provides assistance to Federal, state and local law enforcement agencies in areas determined to be critical drug trafficking regions of the United States. The Greene County Sheriff's Office receives

funding from the HIDTA program for the salary and benefits of one position within the Criminal Investigations Division.

Budget Highlights

- 0.20% of General Revenue Budget
- 100% Grant Funded

.			_		2015 Sudget
Salary and Benefits	\$ 76,355	\$	71,702	\$	63,174
Supplies and Services: Contractual Training and Meetings	- -		- -		- -
Maintenance Supplies	-		-		-
Total Supplies and Services:	-		-		-
Capital and Equipment	-		-		-
Other Grants	- 11,692		- 10,250		- 12,172
TOTAL	\$ 88,047	\$	81,952	\$	75,346



Sheriff - HIDTA

Personnel Data

	2013 Budget	2014 Budget	2015 Budget
Sergeant	1	1	1
Total	1	1	1

Organization Chart

(See Sheriff Department)

Account Number		2013 Actuals	2014 Budget	2014 Year End Est.	2015 Recommended	2015 Appropriated
101-202 Sh	neriff Special Proj		<u> </u>			
101-202-51000 Sa	alary and Benefits					
101-31-202-51102 S	Salary - HIDTA	42,786	42,786	49,908	44,075	40,206
101-31-202-51115 S	Salary - HIDTA Overtime	15,553	6,000	4,814	6,180	6,365
101-31-202-51119 S	Salary - DSSSF	1,021	1,154	1,151	1,214	616
101-31-202-51201 F	FICA - HIDTA	4,301	3,027	4,033	3,746	4,083
101-31-202-51211 L	AGERS - HIDTA	5,580	3,859	4,294	3,963	3,096
101-31-202-51221	Group Insurance - HIDTA	5,800	6,581	5,915	7,009	6,994
101-31-202-51301 V	Vorker's Compensation - HIDTA	1,314	1,076	1,587	1,814	1,814
Total Sala	ry and Benefits	76,355	64,483	71,702	68,001	63,174
101-202-58000 Gr	ants					
101-31-202-58226 N	Mobile Phone - HIDTA	672	672	646	672	672
101-31-202-58311 V	/ehicle Lease - HIDTA	8,000	8,000	8,000	8,000	8,000
101-31-202-58323 V	/ehicle Fuel - HIDTA	2,454	3,000	1,468	3,000	3,000
101-31-202-58325 V	/ehicle Repair - HIDTA	566	500	136	500	500
Total Gran	nts	11,692	12,172	10,250	12,172	12,172
Total Sher	riff Special Proj	88,047	76,655	81,952	80,173	75,346

Program Description

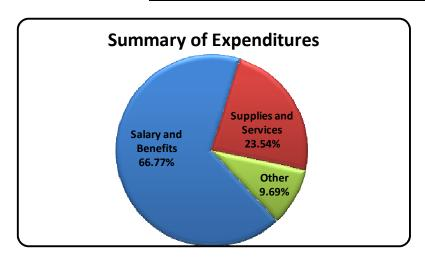
The Greene County Jail provides a safe place for incarceration of those individuals who have been charged with and are awaiting trial for criminal activity. The Jail also houses prisoners for Greene County municipalities, as well as prisoners with federal charges, charges from other states and charges from other counties in Missouri. Prisoners that are found guilty and are sentenced to the Missouri Department of Corrections are transferred to a state facilty as soon as possible after sentencing. Prisoners that are found guilty and sentenced to the Greene County Jail are given the opportunhity to improve themselves through

internal work programs. The Jail also provides a Literacy Program, Alcoholics Anonymous Program, Mental Health Counseling Program, Religious Counseling, and Church Services three times on Sundays.

Budget Highlights

- 17.77% of General Fund Budget
- Moved 1 FTE (Mental Health Doctor) from Inmate Security Fund (Fund 227)
- Moved Bedding and Clothing from Inmate Security Fund (Fund 227)

	2013 Actuals	2014 Estimate	2015 Budget
Salary and Benefits	\$ 4,041,021	\$ 4,227,473	\$ 4,482,909
Supplies and Services:			
Contractual	402,362	374,359	345,000
Training and Meetings	25,852	22,269	16,500
Maintenance	17,285	2,953	-
Supplies	1,400,997	1,359,101	1,219,000
Total Supplies and Services:	1,846,496	1,758,682	1,580,500
Capital and Equipment	40,640	42,360	_
Other	437,300	543,700	650,500
Grants	82,268	-	-
TOTAL	\$ 6,447,725	\$ 6,572,215	\$ 6,713,909



Jail

Personnel Data

ior Bata	2013 Budget	2014 Budget	2015 Budget
Director of Mental Health Services	1	1	1
Major	1	1	1
Medical Director	1	1	1
Captain	2	2	2
Lieutenant	6	6	6
Director of Medical Services	1	1	1
Sergeant	14	14	14
Registered Nurse	1	1	1
Licensed Practical Nurse	8	8	8
Director of Food Service	1	1	1
Corporal	30	30	30
Correctional Officer III	4	4	4
Food Services Manager	1	1	1
Correctional Medication Aide	3	3	3
Accounts Payable Coordinator	1	1	1
Cook	4	4	4
Clerk	3	3	3
Total	82	82	83

Organization Chart

(See Sheriff)

Account Number	2013 Actuals	2014 Budget	2014 Year End Est.	2015 Recommended	2015 Appropriated
101-203 Jail					
101-203-51000 Salary and Benefits					
101-32-203-51102 Salary - Reg. Staff, Jail	2,887,000	2,970,906	2,940,122	3,062,783	3,156,880
101-32-203-51111 Salary - Part-Time, Jail	16,089	10,000	43,842	10,300	10,609
101-32-203-51115 Grant Overtime - Jail	26,869	30,000	50,994	30,000	30,000
101-32-203-51117 Holiday Pay - Jail	80,704	80,000	77,244	82,400	82,400
101-32-203-51119 Salary - DSSSF	11,044	10,806	10,237	10,310	9,712
101-32-203-51201 FICA - Jail	223,053	220,039	232,011	237,456	251,380
101-32-203-51211 LAGERS -Jail 101-32-203-51221 Group Insurance - Jail	263,389	235,968	243,452	215,372	223,872 562,028
101-32-203-51221 Gloup insurance - Jail 101-32-203-51301 Worker's Compensation - Jail	428,747 66,774	510,523 72,011	483,239 86,839	542,978 100,028	100,028
101-32-203-51501 Worker's Compensation - Jail 101-32-203-51502 Preemployment/Drug Screening-Jail	956	72,011	6,010	6,000	6,000
101-32-203-51502 Uniform Allowance - Jail	36,396	50,000	53,483	50,000	50,000
Total Salary and Benefits	4,041,021	4,190,253	4,227,473	4,347,627	4,482,909
101-203-52000 Contractual					
101-32-203-52201 Physician Contract - Jail	7,775	0	0	0	0
101-32-203-52202 Trustee Labor - Jail	20,143	0	0	0	0
101-32-203-52213 Laundry Service - Jail	6,174	0	0	0	0
101-32-203-52257 Legal Counsel - Jail	26,191	20,000	25,318	20,000	20,000
101-32-203-52271 Doctor & Medical - Jail	342,079	325,000	349,041	325,000	325,000
Total Contractual	402,362	345,000	374,359	345,000	345,000
101-203-53000 Training and Meetings					
101-32-203-53301 Training & Meetings - Jail	16,351	16,500	16,067	16,500	16,500
101-32-203-53302 Prisoner Transfer - Jail	9,501	0	6,202	0	0
Total Training and Meetings	25,852	16,500	22,269	16,500	16,500
101-203-54000 Maintenance					
101-32-203-54401 Equipment Repair/Maint Jail	17,285	0	2,953	0	0
Total Maintenance	17,285	0	2,953	0	0
101-203-55000 Supplies					
101-32-203-55501 Office Supplies - Jail	37,460	35,000	38,507	35,000	35,000
101-32-203-55551 Janitor & Cleaning Supplies - Jail	115,954	125,000	138,055	125,000	125,000
101-32-203-55561 Food - Jail	964,939	865,000	1,150,842	1,000,000	1,000,000
101-32-203-55562 Kitchen Supplies - Jail	56,152	30,000	30,000	40,000	40,000
101-32-203-55563 Commissary Purchases - Jail	150,327	0	0	0	0
101-32-203-55571 Bedding & Clothing - Jail	39,923	0	0	0	19,000
101-32-203-55575 Indigent Supplies - Jail	18,910	0	0	0	0
101-32-203-55584 Admission/ID Supplies - Jail	11,187	0	786	0	0
101-32-203-55599 Other Supplies - Jail	6,145	0	911	0	0
Total Supplies	1,400,997	1,055,000	1,359,101	1,200,000	1,219,000
101-203-56000 Capital and Equipment					
101-32-203-56611 Capital - Jail	40,640	0	42,360	0	0
Total Capital and Equipment	40,640	0	42,360	0	0

Account Number	2013 Actuals	2014 Budget	2014 Year End Est.	2015 Recommended	2015 Appropriated
101-203-57000 Other		-			
101-32-203-57716 Inmate Claims - Jail 101-32-203-57717 Reciprocity Agreement - Jail	100 437,200	500 400,000	500 543,200	500 650,000	500 650,000
Total Other	437,300	400,500	543,700	650,500	650,500
101-203-58000 Grants					
101-32-203-58811 Justice & Mental Health Grant - Jail	82,268	0	0	0	0
Total Grants	82,268	0	0	0	0
Total Jail	6,447,725	6,007,253	6,572,215	6,559,627	6,713,909

Auditor

Program Description

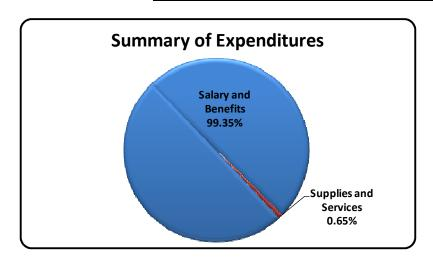
The Auditor keeps accounts of all appropriations expenditures made by the County and Commission. No warrant is drawn or obligation incurred without the Auditor's certification that a sufficient unencumbered balance exists to pay such The Auditor audits and warrant or obligation. examines all accounts, demands, and claims presented for payment against the County, and approves to the County Commission all lawful, true and just accounts, payable out of the county revenue or out of any county funds before payment of a warrant is made. The Auditor keeps a correct account between the County and all county officers.

The Auditor examines all records and settlements made by them for and with County Commission or with each other. The Auditor has, at all reasonable times, access to all books, county records, or papers kept by any county officer or employee.

Budget Highlights

- 0.98% of General Fund Budget
- Partial reinstatement of Training and Meetings
- Partial reinstatement of Office Supplies
- Additional 1 FTE (Auditor 1) approved mid -2014

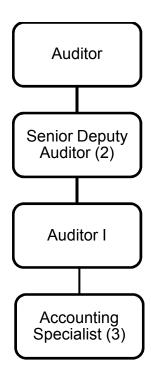
	 2013 2014 Actuals Estimate		2015 Budget		
Salary and Benefits	\$ 306,480	\$	277,508	\$	369,397
Supplies and Services:					
Contractual	120		_		-
Training and Meetings	-		-		1,250
Maintenance	-		-		-
Supplies	820		900		1,150
Total Supplies and Services:	940		900		2,400
Capital and Equipment	-		-		-
Other	-		-		-
Grants	 -		-		
TOTAL	\$ 307,420	\$	278,408	\$	371,797



Auditor

Personnel Data

	2013 Budget	2014 Budget	2015 Budget
Auditor	1	1	1
Senior Deputy Auditor	2	2	2
Auditor I	0	0	1
Accounting Specialist	3	3	3
Total	6	6	7



Account Numb	er	2013 Actuals	2014 Budget	2014 Year End Est.	2015 Recommended	2015 Appropriated
101-241	Auditor					Transfer and the second
101-241-51000	Salary and Benefits					
101-11-241-511	01 Salary - Auditor	73,866	73,866	73,866	76,082	78,101
101-11-241-511	02 Salary - Reg. Staff, Auditor	167,856	143,945	145,106	179,375	208,974
101-11-241-512	01 FICA - Auditor	17,575	15,624	15,692	18,461	21,697
101-11-241-512	11 LAGERS - Auditor	19,606	16,772	16,861	16,350	18,646
101-11-241-512	21 Group Insurance - Auditor	27,188	25,722	25,662	35,029	41,559
101-11-241-513	01 Worker's Compensation - Auditor	389	410	321	420	420
Total	Salary and Benefits	306,480	276,339	277,508	325,717	369,397
101-241-52000	Contractual					
101-11-241-522	57 Legal Counsel - Auditor	120	0	0	0	0
Total	Contractual	120	0	0	0	0
101-241-53000	Training and Meetings					
101-11-241-533	01 Training & Meetings - Auditor	0	0	0	0	1,250
Total	Training and Meetings	0	0	0	0	1,250
101-241-55000	Supplies					
101-11-241-555	01 Office Supplies - Auditor	820	900	900	900	1,150
Total	Supplies	820	900	900	900	1,150
Total	Auditor	307,420	277,239	278,408	326,617	371,797

Collector of Revenue

Program Description

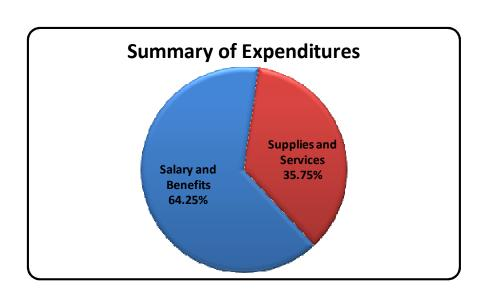
The Collector of Revenue prepares and mails tax statements to all persons who own real and/or personal property in Greene County. The Collector collects all taxes due and certifies the amount collected monthly to the County Clerk. The funds

are then distributed to the taxing jurisdicitons. The Collector is also responsible for maintaining a list of all delinquent taxes.

Budget Highlights

• 1.47% of General Fund Budget

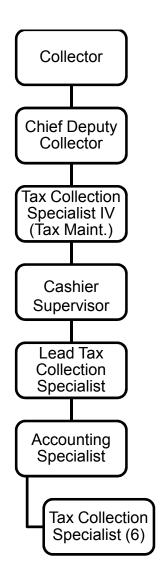
	 2013 Actuals	2014 Estimate		ı	2015 Budget
Salary and Benefits	\$ 293,232	\$	271,811	\$	356,801
Supplies and Services:					
Contractual	160,217		173,985		108,005
Training and Meetings	-		-		-
Maintenance	-		-		-
Supplies	90,424		97,170		90,500
Total Supplies and Services:	 250,641		271,155		198,505
Capital and Equipment	-		-		-
Other	-		-		-
Grants	-		_		-
TOTAL	\$ 543,873	\$	542,966	\$	555,306



Collector of Revenue

Personnel Data

	2013 Budget	2014 Budget	2015 Budget
Collector of Revenue	1	1	1
Chief Deputy Collector	1	1	1
Cashier Supervisor	1	0	0
Lead Tax Collection Specialist	0	1	1
Accounting Specialist	1	1	1
Tax Collection Specialist	5	6	6
Total	9	10	10



Account Number	2013 Actuals	2014 Budget	2014 Year End Est.	2015 Recommended	2015 Appropriated
101-261 Collector		-			
101-261-51000 Salary and Benefits					
101-11-261-51101 Salary - Collector	73,866	73,866	73,866	76,082	78,101
101-11-261-51102 Salary - Reg. Staff, Collector	150,307	178,891	135,078	184,635	184,635
101-11-261-51201 FICA - Collector	16,765	19,350	15,816	19,945	19,945
101-11-261-51211 LAGERS - Collector	17,244	19,872	14,615	20,075	20,075
101-11-261-51221 Group Insurance - Collector	34,700	52,052	32,128	53,614	53,614
101-11-261-51301 Worker's Compensation - Collector	350	431	308	431	431
Total Salary and Benefits	293,232	344,462	271,811	354,782	356,801
101-261-52000 Contractual					
101-11-261-52201 Contract Labor - Collector	158,490	103,605	138,985	103,605	103,605
101-11-261-52257 Legal Counsel - Collector	1,727	4,400	35,000	4,400	4,400
Total Contractual	160,217	108,005	173,985	108,005	108,005
101-261-55000 Supplies					
101-11-261-55501 Office Supplies - Collector	5,565	4,500	4,500	4,500	4,500
101-11-261-55521 Postage - Collector	60,273	58,500	61,000	58,500	58,500
101-11-261-55525 Print, Insert & Presort Tax Stmts - Coll	7,529	7,000	7,600	7,000	7,000
101-11-261-55526 Tax Envelopes - Collector	5,946	8,500	7,400	8,500	8,500
101-11-261-55527 Tax Receipt Forms - Collector	1,102	1,000	2,266	1,000	1,000
101-11-261-55528 Tax Statement Forms - Collector	2,728	3,000	3,104	3,000	3,000
101-11-261-55541 Legal Notices & Recording Fees - Col	7,281	8,000	11,300	8,000	8,000
Total Supplies	90,424	90,500	97,170	90,500	90,500
Total Collector	543,873	542,967	542,966	553,287	555,306

County Clerk

Program Description

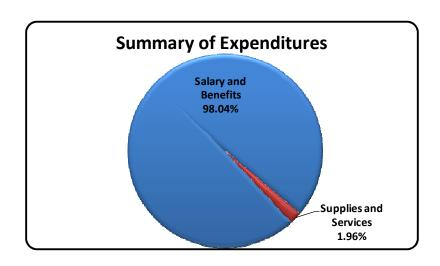
The County Clerk is the chief election official and record-keeper of the County. All actions and meeting minutes are kept by this office. Payroll and retirement functions (for approximately 800 employees) are performed by this office. The office is responsible for determining tax rates for the County and its political subdivisions, balancing the Collector's books and determining the amount of taxes to be distributed to the school districts and other political subdivisions. The County Clerk also issues liquor licenses, auctioneer applications,

notary commissions, billiard and pool table licenses, and provides maps and computerized voter registration information. All requisitions for County purchases are filed in the County Clerk's office.

Budget Highlights

- 0.73% of General Fund Budget
- Funding for Canvass

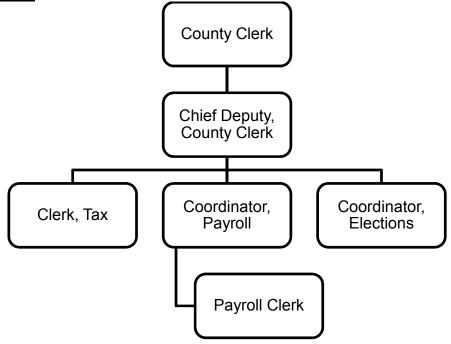
	 2013 2014 Actuals Estimate		2015 Budget	
Salary and Benefits	\$ 252,290	\$	265,902	\$ 270,328
Supplies and Services:				
Contractual	375		1,366	500
Training and Meetings	375		4,669	200
Maintenance	2,119		-	-
Supplies	-		4,700	4,700
Total Supplies and Services:	 2,869		10,735	5,400
Capital and Equipment	-		-	-
Other	-		-	-
Grants	-		-	-
TOTAL	\$ 255,159	\$	276,637	\$ 275,728



County Clerk

Personnel Data

	2013 Budget	2014 Budget	2015 Budget
County Clerk	1	1	1
Chief Deputy, County Clerk	1	1	1
Coordinator	1	1	1
Payroll Clerk	1	1	1
Clerk	1	1	1
Total	5	5	5



Account Numbe	er –	2013 Actuals	2014 Budget	2014 Year End Est.	2015 Recommended	2015 Appropriated
101-281	County Clerk		<u> </u>			
101-281-51000	Salary and Benefits					
101-11-281-5110	1 Salary - County Clerk	73,866	73,866	73,866	76,082	78,101
101-11-281-5110	2 Salary - Reg. Staff, County Clerk	113,438	113,733	119,102	121,701	126,441
101-11-281-5111	Salary - Part-Time County Clerk	13,543	11,097	15,548	11,430	11,773
101-11-281-5111	5 Salary - Election Services Overtime	1,552	0	2,803	0	0
101-11-281-5120		15,313	15,020	15,972	15,808	16,384
	LAGERS - County Clerk	15,955	14,505	15,008	12,658	10,600
101-11-281-5122	. ,	18,350	19,977	23,264	28,391	26,639
101-11-281-5130	1 Worker's Compensation - County Clerk	273	322	339	390	390
Total	Salary and Benefits	252,290	248,520	265,902	266,460	270,328
101-281-52000	Contractual					
101-11-281-5225	7 Legal Counsel - County Clerk	375	500	1,366	500	500
Total	Contractual	375	500	1,366	500	500
101-281-53000	Training and Meetings					
101-11-281-5330	1 Training & Meetings - County Clerk	0	0	4,669	0	0
101-11-281-5330	6 Dues & Subscriptions - County Clerk	375	200	0	200	200
Total	Training and Meetings	375	200	4,669	200	200
101-281-55000	Supplies					
101-11-281-5550	11 Office Supplies - County Clerk	2,119	4,700	4,700	4,700	4,700
Total	Supplies	2,119	4,700	4,700	4,700	4,700
Total	County Clerk	255,159	253,920	276,637	271,860	275,728

Election and Voter Registration

Program Description

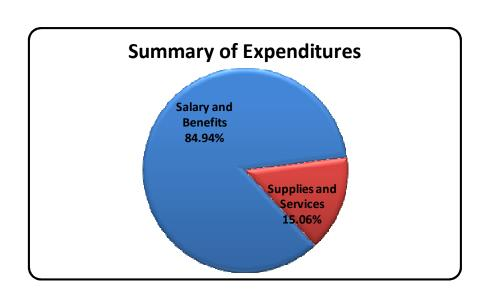
The Voter Registration department maintains paper and computerized records for more than 180,000 county voters. A biennial canvass of all voters is conducted in even number years. This department verifies petitions and enters voter history after each election. They supply and train volunteer registrars at over 100 satellite locations throughout the

County, and arrange for special registration drives prior to major elections. New software allows the capture of voter signatures for easy retrieval during petition verification and other uses. The department has scanned over 180,000 signatures.

Budget Highlights

- 0.34% of General Fund Budget
- Addition of 1 FTE (Elections Coordinator)

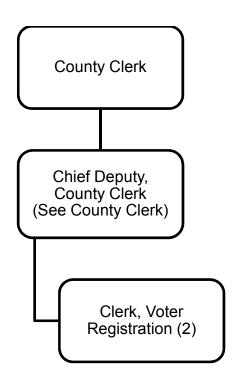
<u> </u>	2013 2014 Actuals Estimate		l	2015 Budget	
Salary and Benefits	\$	78,474	\$ 73,092	\$	110,560
Supplies and Services:					
Contractual		38,397	117,525		13,600
Training and Meetings		-	-		-
Maintenance		-	-		-
Supplies		93,340	434,587		6,000
Total Supplies and Services:		131,737	552,112		19,600
Capital and Equipment		-	-		-
Other		-	-		-
Grants		-	-		-
TOTAL	\$	210,211	\$ 625,204	\$	130,160



Election and Voter Registration

Personnel Data

	Budget	2014 Budget	Budget
Coordinator	0	0	1
Clerk	2	2	2
Total	2	2	3



Account Number	2013 Actuals	2014 Budget	2014 Year End Est.	2015 Recommended	2015 Appropriated
101-282 Election & Voter Reg					
101-282-51000 Salary and Benefits					
101-11-282-51102 Salary - Election & Voter Reg	47,973	41,725	41,276	42,994	64,829
101-11-282-51111 Salary - Part-Time, Election & Voter Reg	0	16,950	10,030	17,448	17,972
101-11-282-51112 Salary - Temporary, Election & Voter Reç	16,980	61,400	6,949	0	0
101-11-282-51115 Salary - Election Overtime	1,134	4,500	2,217	1,500	1,500
101-11-282-51201 FICA - Election & Voter Reg	5,026	4,456	4,588	4,584	6,966
101-11-282-51211 LAGERS - Election & Voter Reg	2,724	3,213	2,600	2,752	4,716
101-11-282-51221 Group Insurance - Election & Voter Reg	4,494	6,926	5,256	7,378	14,373
101-11-282-51301 Worker's Compensation - Election & Votε	143	148	176	204	204
Total Salary and Benefits	78,474	139,318	73,092	76,860	110,560
101-282-52000 Contractual					
101-11-282-52201 Judges & Clerks - Election	34,921	108,295	103,860	0	0
101-11-282-52202 Custodians-Polling Places - Election	526	1,340	741	0	0
101-11-282-52203 Contract Services - Election	0	0	6,924	0	0
101-11-282-52265 Rent-Polling Places - Election	2,950	6,200	6,000	0	0
101-11-282-52931 Canvass - Election & Voter Reg	0	0	0	13,600	13,600
Total Contractual	38,397	115,835	117,525	13,600	13,600
101-282-55000 Supplies					
101-11-282-55501 Office Supplies - Election	0	5,980	5,980	0	0
101-11-282-55507 Election Supplies - Election	75,469	285,640	349,752	0	0
101-11-282-55521 Postage - Election & Voter Reg	9,105	72,620	28,850	6,000	6,000
101-11-282-55524 Voter Registration Cards - Election	0	17,065	11,430	0	0
101-11-282-55541 Legal Notices - Election & Voter Reg	2,221	13,050	25,570	0	0
101-11-282-55585 Delivery Supplies - Election & Voter Reg	6,545	14,105	13,005	0	0
Total Supplies	93,340	408,460	434,587	6,000	6,000
Total Election & Voter Reg	210,211	663,613	625,204	96,460	130,160

Archives

Program Description

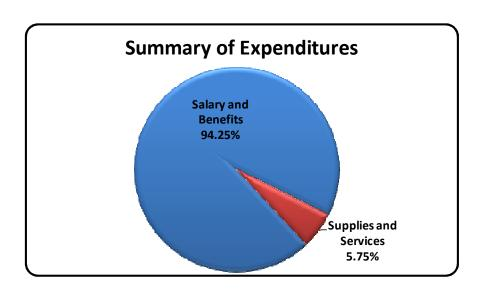
The Greene County Archives and Records Center (GCARC) stores city and county records and historical documents. The GCARC is a total of 17,350 cubic feet. The Commission has promoted its use to officeholders and judges to free up

valuable office space. Changes in the leadership of key offices may accelerate usage of the GCARC.

Budget Highlights

• 0.46% of General Fund Budget

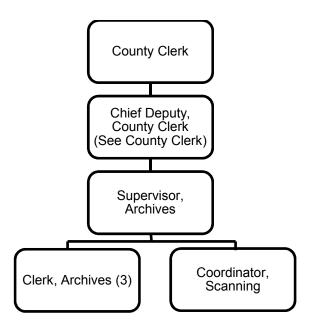
	 2013 Actuals	2014 Estimate		ı	2015 Budget
Salary and Benefits	\$ 152,846	\$	154,981	\$	164,001
Supplies and Services:					
Contractual	11,940		-		-
Training and Meetings	-		-		-
Maintenance	-		-		-
Supplies	5,205		5,500		10,000
Total Supplies and Services:	17,145		5,500		10,000
Capital and Equipment	_		_		_
Other	_		_		_
Grants	 -				
TOTAL	\$ 169,991	\$	160,481	\$	174,001



Archives

Personnel Data

	2013 Budget	2014 Budget	2015 Budget
Supervisor, Archives	1	1	1
Coordinator	1	1	1
Clerk	3	3	3
Total	5	5	5



Account Number	r	2013 Actuals	2014 Budget	2014 Year End Est.	2015 Recommended	2015 Appropriated
101-283	Archives					
101-283-51000	Salary and Benefits					
101-11-283-5110	3 Salary - Reg. Staff, Archives	104,995	105,061	105,912	108,222	112,658
101-11-283-5111	1 Salary - Part-Time, Archives	6,932	7,500	7,236	7,725	7,957
101-11-283-5120	1 FICA - Archives	8,507	8,597	8,622	8,816	9,173
101-11-283-5121	1 LAGERS - Archives	9,450	8,090	8,155	6,926	7,210
101-11-283-5122	1 Group Insurance - Archives	22,779	25,321	24,877	26,796	26,796
101-11-283-5130	1 Worker's Compensation - Archives	183	188	179	207	207
Total	Salary and Benefits	152,846	154,757	154,981	158,692	164,001
101-283-52000	Contractual					
101-11-283-5220	1 Contract Labor - Archives	11,940	0	0	0	0
Total	Contractual	11,940	0	0	0	0
101-283-55000	Supplies					
101-11-283-5558	6 Supplies - Archives	5,205	10,000	5,500	10,000	10,000
Total	Supplies	5,205	10,000	5,500	10,000	10,000
Total	Archives	169,991	164,757	160,481	168,692	174,001

Public Administrator

Program Description

The Greene County Public Administrator is appointed by the Probate Court to serve primarily three types of cases: 1) Guardian and/or conservator for mentally incapacitated and disabled persons; 2) personal representative of deceased estates; 3) conservator of minor estates. The majority of appointments are for guardian and/or conservator for mentally incapacitated and/or disabled persons.

The Public Administrator is often appointed for mentally incapacitated individuals when there are no family members that are willing, or available to suitably serve. Guardianship (personal decisions) and conservatorship (financial decisions) can be an overwhelming responsibility for a relative. The Public Administrator may also be appointed in cases where physical or financial abuse has occurred to a mentally challenged person.

The major responsibilities of the guardian/conservator will include: a) client advocay; b) surraogate decision making; c)substituted judgement (especially in the area of medical care); d) cooridination and monitor of sevices; and e) financial planner and manger.

The mission of the Greene County Public Administrator's office is that the **Public** Administrator and all employees shall work toward improving the quality of life of persons under guardianship while protecting the ward's (person under guardianship) dignity and self-respect. The ward's right to self-determination shall be observed whenever possible and his/her growth shall be encouraged through his/her increased participation Further, decision-making. if appointed conservator, the Public Administrator and staff shall make every effort to protect and preserve the client assets, maximize his/her benefits and keep accurate estate accountying records.

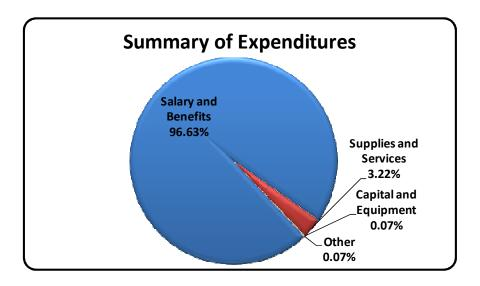
The Public Administrator and staff shall follow the National Guardianship Association's Code of Ethics and Standards of Practice. Special emphasis is put on continuing education and training so the Public Administrator and staff can be better prepared to access, coordinate, and monitor appropriate services for the wards.

Budget Highlights

1.08% of General Fund Expenditures

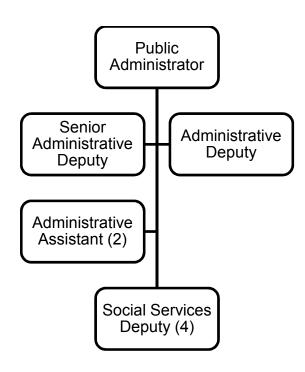
	 2013 Actuals	E	2014 Estimate	2015 Budget
Salary and Benefits	\$ 355,101	\$	371,041	\$ 393,076
Supplies and Services:				
Contractual	2,077		1,921	2,000
Training and Meetings	7,302		7,060	7,200
Maintenance	-		-	-
Supplies	4,216		3,274	3,900
Total Supplies and Services:	13,595		12,255	13,100
Capital and Equipment	-		-	300
Other	-		-	300
Grants	-		-	-
TOTAL	\$ 368,696	\$	383,296	\$ 406,776

Public Administrator



Personnel Data

	2013 Budget	2014 Budget	2015 Budget
Public Administrator	1	1	1
Senior Administrator Deputy	1	1	1
Social Service Deputy	4	4	4
Administrative Deputy	1	1	1
Administrative Assistant	2	2	2
Total	9	9	9



Account Number	2013 Actuals	2014 Budget	2014 Year End Est.	2015 Recommended	2015 Appropriated
101-301 Public Administrator		<u> </u>			
101-301-51000 Salary and Benefits					
101-24-301-51101 Salary - Public Administrator 101-24-301-51102 Salary - Reg. Staff, Public Adm 101-24-301-51201 FICA - Public Administrator 101-24-301-51211 LAGERS - Public Administrator 101-24-301-51221 Group Insurance - Public Administrator 101-24-301-51301 Worker's Compensation - Public Adm	73,866 195,467 19,450 22,224 40,862 3,232	73,866 203,798 20,470 21,380 52,144 3,500	73,866 202,737 20,778 20,447 49,574 3,639	76,082 209,872 21,511 18,301 55,690 4,204	78,106 214,098 22,154 18,839 55,675 4,204
Total Salary and Benefits	355,101	375,158	371,041	385,660	393,076
101-301-52000 Contractual					
101-24-301-52225 Communications - Public Administrator	2,077	2,500	1,921	2,000	2,000
Total Contractual	2,077	2,500	1,921	2,000	2,000
101-301-53000 Training and Meetings					
101-24-301-53301 Training & Meetings-Public Administrator 101-24-301-53306 Dues & Subscriptions - Public Adm 101-24-301-53312 Ward Travel Exp - Public Administrator	999 155 6,148	1,000 0 5,000	897 0 6,163	1,200 0 6,000	1,200 0 6,000
Total Training and Meetings	7,302	6,000	7,060	7,200	7,200
101-301-55000 Supplies					
101-24-301-55501 Office Supplies - Public Administrator	4,216	3,900	3,274	3,900	3,900
Total Supplies	4,216	3,900	3,274	3,900	3,900
101-301-56000 Capital and Equipment					
101-24-301-56611 Capital - Public Administrator	0	300	0	300	300
Total Capital and Equipment	0	300	0	300	300
101-301-57000 Other					
101-24-301-57799 Other Expense	0	300	0	300	300
Total Other	0	300	0	300	300
Total Public Administrator	368,696	388,158	383,296	399,360	406,776

Recorder of Deeds

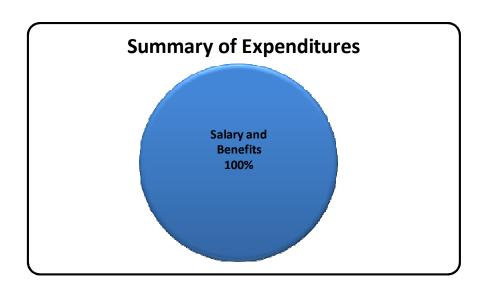
Program Description

The Recorder of Deeds records all legal transactions relating to real estate; issues marriage licenses; processes state and federal tax liens; and maintains subdivision plats, surveys and military discharges.

Budget Highlights

• 0.97% of General Fund Budget

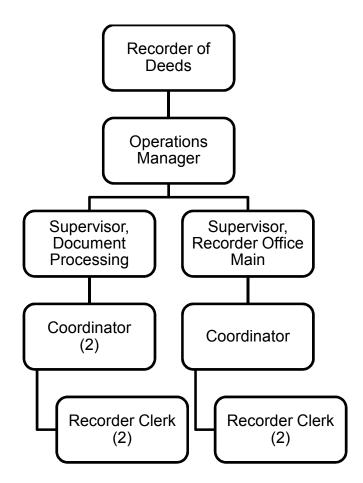
	 2013 Actuals	E	2014 Stimate	ļ	2015 Budget
Salary and Benefits	\$ 340,020	\$	335,767	\$	365,383
Supplies and Services: Contractual	-		-		-
Training and Meetings	-		-		-
Maintenance	-		-		-
Supplies	 -		-		
Total Supplies and Services:	-		-		-
Capital and Equipment	-		-		-
Other	-		-		-
Grants	-		-		
TOTAL	\$ 340,020	\$	335,767	\$	365,383



Recorder of Deeds

Personnel Data

	2013 Budget	2014 Budget	2015 Budget
Recorder of Deeds	1	1	1
Coordinator	3	3	3
Supervisor	2	2	2
Recording Clerk	3	3	3
Total	9	9	9



Account Nun	nber	2013 Actuals	2014 Budget	2014 Year End Est.	2015 Recommended	2015 Appropriated
101-321	Recorder					
101-321-5100	00 Salary and Benefits					
101-11-321-5	1101 Salary - Recorder	73,866	73,866	73,866	76,082	78,101
101-11-321-5	1102 Salary - Reg. Staff, Recorder	186,024	194,168	183,576	198,640	198,304
101-11-321-5°	1111 Salary - Part-Time, Recorder	487	0	0	0	0
101-11-321-5	1201 FICA - Recorder	19,372	19,961	19,163	20,508	21,229
101-11-321-5°	1211 LAGERS - Recorder	22,364	20,639	19,583	17,582	18,219
101-11-321-5°	1221 Group Insurance - Recorder	37,503	45,957	39,151	49,021	49,035
101-11-321-5	1301 Worker's Compensation - Recorder	404	450	428	495	495
Total	Salary and Benefits	340,020	355,041	335,767	362,328	365,383
Total	Recorder	340,020	355,041	335,767	362,328	365,383

Treasurer

Program Description

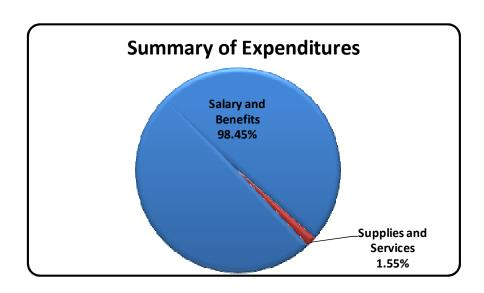
The Greene County Treasurer's office primarily works with the County's Officeholders and employees. The Greene County Treasurer is responsible for distribution of payments as the final signatory, keeping records of banking activities, and investment of available funds. The Treasurer keeps detailed, accurate records of county revenue, manages investments, and analyzes cash

flow. In addition, the Treasurer's office writes and disburses several types of checks which included accounts payable checks, jury payroll, and operating accounts.

Budget Highlights

0.48% of General Fund Budget

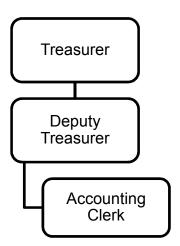
	 2013 Actuals	E	2014 Estimate	ı	2015 Budget
Salary and Benefits	\$ 190,265	\$	170,868	\$	179,483
Supplies and Services: Contractual	-		-		_
Training and Meetings	420		300		723
Maintenance	-		-		-
Supplies	1,963		1,663		2,103
Total Supplies and Services:	2,383		1,963		2,826
Capital and Equipment Other	-		-		-
Grants	 -		-		-
TOTAL	\$ 192,648	\$	172,831	\$	182,309



Treasurer

Personnel Data

	2013 Budget	2014 Budget	2015 Budget
T		4	
Treasurer	1	1	1
Deputy Treasurer	3	3	3
Accounting Clerk	2	2	2
Total	3	3	3



Account Number	2013 Actuals	2014 Budget	2014 Year End Est.	2015 Recommended	2015 Appropriated
101-341 Treasurer		<u> </u>			
101-341-51000 Salary and Benefits					
101-11-341-51101 Salary - Treasurer	73,866	73,866	73,866	76,082	78,101
101-11-341-51102 Salary - Reg. Staff, Treas	surer 58,115	58,115	58,489	59,842	61,901
101-11-341-51111 Salary - Part-Time, Treas	surer 18,075	0	0	0	0
101-11-341-51201 FICA - Treasurer	11,319	9,900	9,932	10,202	10,515
101-11-341-51211 LAGERS - Treasurer	11,878	10,163	10,191	8,699	8,960
101-11-341-51221 Group Insurance - Treas	urer 16,778	18,255	18,201	19,787	19,787
101-11-341-51301 Worker's Compensation	Treasurer 234	231	189	219	219
Total Salary and Benefits	190,265	170,530	170,868	174,831	179,483
101-341-53000 Training and Meetings					
101-11-341-53301 Training & Meetings - Tre	easurer 0	300	300	723	723
101-11-341-53306 Dues & Subscriptions - T	reasurer 420	0	0	0	0
Total Training and Meetings	420	300	300	723	723
101-341-55000 Supplies					
101-11-341-55501 Office Supplies - Treasur	rer 1,507	1,700	960	1,128	1,128
101-11-341-55506 Banking Supplies - Treas	,	825	703	975	975
Total Supplies	1,963	2,525	1,663	2,103	2,103
Total Treasurer	192,648	173,355	172,831	177,657	182,309

Commission

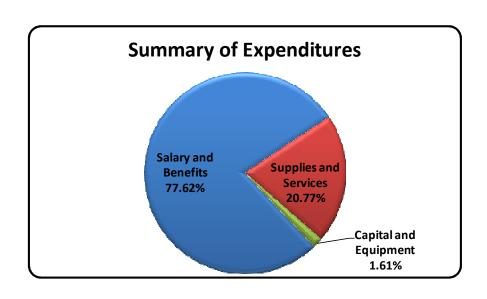
Program Description

The County Commission is empowered by the statutes of Missouri to act as the governing body of the County. The Commission sets the county budget, votes on zoning cases and overses administrative areas which serve all county offices.

Budget Highlights

- 1.07% of General Fund Budget
- Partial reinstatement of Training and Meetings
- Additional Office Supplies (also used by Budget Office)
- Copier replacement

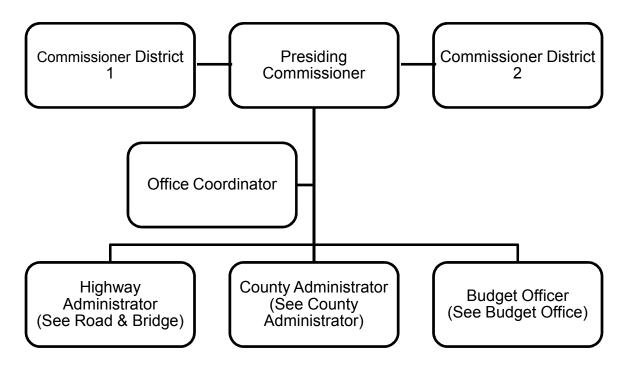
	 2013 Actuals	E	2014 Estimate	2015 Budget
Salary and Benefits	\$ 310,426	\$	307,013	\$ 312,792
Supplies and Services:				
Contractual	85,451		72,983	75,000
Training and Meetings	-		-	4,500
Maintenance	-		-	-
Supplies	3,336		3,000	4,200
Total Supplies and Services:	88,787		75,983	83,700
Capital and Equipment	-		-	6,500
Other	-		-	-
Grants	-		-	-
TOTAL	\$ 399,213	\$	382,996	\$ 402,992



Commission

Personnel Data

	2013 Budget	2014 Budget	2015 Budget
Presiding Commissioner	1	1	1
Associate Commissioner	2	2	2
Office Coordinator	1	1	1
Total	4	4	4



Account Number	2013 Actuals	2014 Budget	2014 Year End Est.	2015 Recommended	2015 Appropriated
101-401 County Commission		<u> </u>			
101-401-51000 Salary and Benefits					
101-11-401-51101 Salary - Commissioners	217,598	217,598	217,598	224,126	230,303
101-11-401-51102 Salary - Reg.Staff, County Commission	30,202	30,202	30,448	31,117	32,425
101-11-401-51201 FICA - County Commission	17,733	17,673	17,677	18,213	19,458
101-11-401-51211 LAGERS - County Commission	22,302	19,080	19,099	16,336	14,318
101-11-401-51221 Group Insurance, County Commission	21,308	22,242	21,796	22,278	15,832
101-11-401-51301 Worker's Compensation - Commission	325	413	395	456	456
101-11-401-51501 Retiree Recognition - County Commission	958	0	0	0	0
Total Salary and Benefits 101-401-52000 Contractual	310,426	307,208	307,013	312,526	312,792
101-11-401-52257 Legal Counsel - County Commission	85,451	75,000	72,983	75,000	75,000
Total Contractual	85,451	75,000	72,983	75,000	75,000
101-401-53000 Training and Meetings 101-11-401-53301 Training & Meetings - County Commissio	0	0	0	0	4,500
Total Training and Meetings	0	0	0	0	4,500
101-401-55000 Supplies					
101-11-401-55501 Office Supplies - County Commission	3,336	3,000	3,000	3,000	4,200
Total Supplies	3,336	3,000	3,000	3,000	4,200
101-401-56000 Capital and Equipment 101-11-401-56611 Capital - County Commission	0	0	0	6,500	6,500
Total Capital and Equipment	0	0	0	6,500	6,500
Total County Commission	399,213	385,208	382,996	397,026	402,992

Budget Office

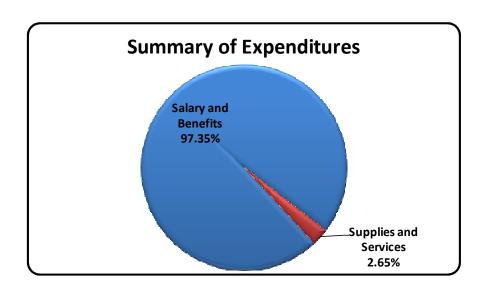
Program Description

The Budget Office's primary responsibilities include budget preparation, legislative activities and economic development activities. The Budget Office strives to maintain a fair and balance approach to budget development.

Budget Highlights

- 1.07% of General Fund Budget
- Partial reinstatement of Training and Meetings
- SBDC dues

	 2013 Actuals	E	2014 Estimate	ı	2015 Budget
Salary and Benefits	\$ 116,802	\$	109,297	\$	116,257
Supplies and Services:					
Contractual	-		420		2,920
Training and Meetings	-		-		250
Maintenance	-		-		-
Supplies	-		-		-
Total Supplies and Services:	-		420		3,170
Capital and Equipment	_		-		_
Other	-		-		-
Grants	-		-		-
TOTAL	\$ 116,802	\$	109,717	\$	119,427

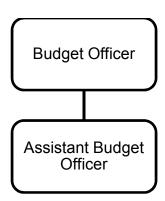


Budget Office

Personnel Data

Budget Officer Assistant Budget Officer Total

2013	2014	2015
Budget	Budget	Budget
1	1	1
1	1	1
2	2	2



Account Number	2013 Actuals	2014 Budget	2014 Year End Est.	2015 Recommended	2015 Appropriated
101-411 Budget		<u> </u>			
101-411-51000 Salary and Benefits					
101-12-411-51102 Salary - Budget Office	95,035	95,035	90,534	97,885	94,104
101-12-411-51201 FICA - Budget Office	7,264	7,263	6,917	7,474	7,728
101-12-411-51211 LAGERS - Budget Office	8,553	7,318	6,720	6,265	6,471
101-12-411-51221 Group Insurance - Budget Office	5,868	6,454	4,973	7,378	7,777
101-12-411-51301 Worker's Compensation - Budget Office	82	158	153	177	177
Total Salary and Benefits	116,802	116,228	109,297	119,179	116,257
101-411-52000 Contractual					
101-12-411-52913 Dues - Economic Development	0	420	420	420	2,920
Total Contractual	0	420	420	420	2,920
101-411-53000 Training and Meetings					
101-12-411-53301 Training & Meetings - Budget Office	0	0	0	0	250
Total Training and Meetings	0	0	0	0	250
Total Budget	116,802	116,648	109,717	119,599	119,427

Human Resources

Program Description

The purpose of the Human Resources Department is to work in partnership with Officeholders and Department Heads to provide programs and services that create a work environment of employee involvement and empowerment within the Greene County campus. Our values of employee appreciation, open communication, continuous improvement, teamwork, and achieving results are woven into every aspect of our Human Resources Department.

The Human Resources Department is responsible for recruitment and selection, orientation and development, salary administration, insurance and fringe benefits, equal employment/affirmative action, personnel records and transaction, employee safety and health, workers'

compensation, labor contract negotiations, grievance processing, leave records, training, policy and procedures development and other employee and labor related functions.

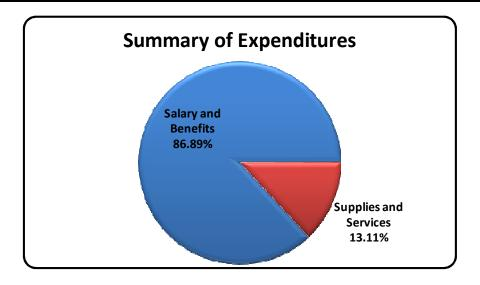
The Human Resources Department serves as consultants to managers and supervisors in handling corrective action, staff development, and employee relations issues on a daily basis.

Budget Highlights

- 0.54% of General Fund Budget
- Compensation Study
- Partial reinstatement of Training and Meetings
- Increase in Pre-employment drug screenings

	 2013 Actuals	E	2014 Stimate		2015 Budget
Salary and Benefits	\$ 157,608	\$	140,272	\$	177,086
Supplies and Services:					
Contractual	16,349		8,050		23,760
Training and Meetings	380		360		1,500
Maintenance	-		-		-
Supplies	406		500		1,450
Total Supplies and Services:	17,135		8,910		26,710
Capital and Equipment	-		-		_
Other	-		-		-
Grants	-		-		-
TOTAL	\$ 174,743	\$	149,182	\$	203,796

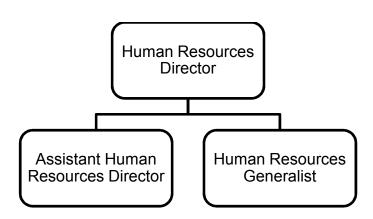
Human Resources



Personnel Data

Human Resources Director
Assistant Human Resources Director
Generalist
Total

2013 Budget	2014 Budget	2015 Budget
1	1	1
0.5	1	1
1	1	1
2.5	3	3



Account Number	2013 Actuals	2014 Budget	2014 Year End Est.	2015 Recommended	2015 Appropriated
101-412 Human Resources		-			
101-412-51000 Salary and Benefits					
101-12-412-51102 Salary - Human Resources	111,311	90,168	90,896	114,650	119,465
101-12-412-51111 Salary - Part-Time Human Resources	12,654	21,275	18,005	21,913	22,571
101-12-412-51201 FICA - Human Resources	9,271	8,392	8,194	10,216	10,634
101-12-412-51211 LAGERS - Human Resources	10,018	6,943	6,999	7,338	7,646
101-12-412-51221 Group Insurance - Human Resources	11,566	12,666	12,538	13,790	13,790
101-12-412-51301 Worker's Compensation - Human Resour	214	221	155	180	180
101-12-412-51502 Drug Testing - Human Resources	2,574	2,000	3,485	2,000	2,800
Total Salary and Benefits	157,608	141,665	140,272	170,087	177,086
101-412-52000 Contractual					
101-12-412-52257 Legal Counsel - Human Resources	542	2,000	300	2,000	2,000
101-12-412-52921 Compensation Study - Human Resources	0	0	0	0	2,000
101-12-412-52922 Employee Appreciation - Human Resourc	1,620	0	0	0	_,;;;
101-12-412-52924 Wellness Program - Human Resources	7,500	7,500	7,500	7,500	7,500
101-12-412-52926 Employee Assist. Program - Human Res.	2,000	2,200	2,200	2,200	2,200
101-12-412-52927 Flexible Spending Acct Human Resour	4,687	9,560	2,200-	9,560	9,560
101-12-412-52928 Benefit Plan Administration	0	500	250	500	500
Total Contractual	16,349	21,760	8,050	21,760	23,760
101-412-53000 Training and Meetings					
101-12-412-53301 Training & Meetings - Human Resources	0	0	0	0	1,000
101-12-412-53306 Dues & Subscriptions - Human Resource	380	500	360	500	500
Total Training and Meetings	380	500	360	500	1,500
101-412-55000 Supplies					
101-12-412-55501 Office Supplies-Human Resources	406	1,100	500	1,450	1,450
Total Supplies	406	1,100	500	1,450	1,450
Total Human Resources	174,743	165,025	149,182	193,797	203,796

Purchasing

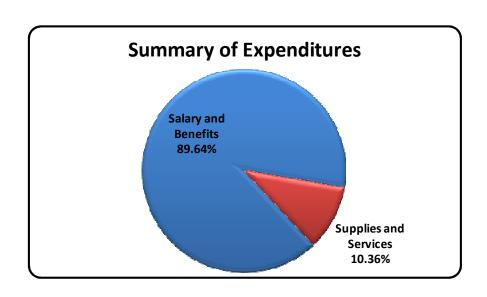
Program Description

The Purchasing Department is responsible for the procurement of goods, services, equipment, and construction for all County departments. Purchasing also administrates bids, contracts, insurance, bonds, credit cards, and the disposal of surplus property.

Budget Highlights

- 0.49% of General Fund Budget
- Partial reinstatement of Training and Meetings

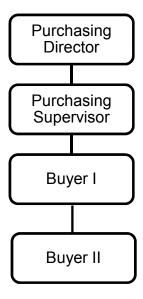
<u> </u>	 2013 Actuals	E	2014 Stimate	l	2015 Budget
Salary and Benefits	\$ 156,968	\$	112,886	\$	167,394
Supplies and Services:					
Contractual	-		-		250
Training and Meetings	738		170		1,535
Maintenance	13,686		16,457		15,000
Supplies	2,422		2,055		2,555
Total Supplies and Services:	16,846		18,682		19,340
Capital and Equipment	-		-		-
Other	-		-		-
Grants	-		-		-
TOTAL	\$ 173,814	\$	131,568	\$	186,734



Purchasing

Personnel Data

	2013 _Budget	2014 Budget	2015 Budget
Dunch as in a Dinastan	4	4	4
Purchasing Director	1	1	1
Purchasing Coordinator	1	0	0
Buyer	2	2	2
Total	4	3	3



Account Number	2013 Actuals	2014 Budget	2014 Year End Est.	2015 Recommended	2015 Appropriated
101-413 Purchasing		<u> </u>			
101-413-51000 Salary and Benefits					
101-12-413-51102 Salary - Purchasing 101-12-413-51201 FICA -Purchasing 101-12-413-51211 LAGERS -Purchasing 101-12-413-51221 Group Insurance - Purchasing 101-12-413-51301 Worker's Compensation - Purchasing	119,538 9,079 10,758 17,400 193	85,870 6,512 6,612 13,227 200	86,567 6,565 6,666 13,007 81	88,459 6,710 5,661 14,088 159	128,268 9,730 8,209 21,028 159
Total Salary and Benefits	156,968	112,421	112,886	115,077	167,394
101-413-52000 Contractual					
101-12-413-52257 Legal Counsel - Purchasing	0	250	0	250	250
Total Contractual	0	250	0	250	250
101-413-53000 Training and Meetings					
101-12-413-53301 Training & Meetings - Purchasing 101-12-413-53306 Dues & Subscriptions - Purchasing	223 515	0 550	0 170	0 535	1,000 535
Total Training and Meetings	738	550	170	535	1,535
101-413-54000 Maintenance					
101-12-413-54401 Office Equip.Repair/Maint - Purchasing	13,686	15,000	16,457	15,000	15,000
Total Maintenance	13,686	15,000	16,457	15,000	15,000
101-413-55000 Supplies					
101-12-413-55501 Office Supplies -Purchasing 101-12-413-55541 Legal Notices - Purchasing	456 1,966	555 2,000	555 1,500	555 2,000	555 2,000
Total Supplies	2,422	2,555	2,055	2,555	2,555
Total Purchasing	173,814	130,776	131,568	133,417	186,734

General Services

Program Description

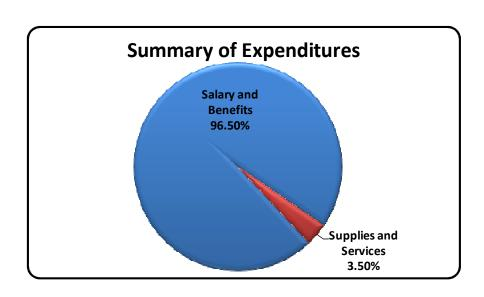
The General Services Department consists of four main area: Printing, Distribution, Microfilm, and Information Booth/Switchboard. Each area provides support to all county and state offices on the County Campus such as printing, copying, binding, folding, and gluing of county and state forms and books, and distribution of mail and office supplies. The Microfilm Center films, scans processes, inspects, and duplicates county and state records.

The General Services Department also provides service to the public on the switchboard and information booth for all County and State departments. The Switchboard and Information Booth have been closed for since 2013 due to budget constraints.

Budget Highlights

• 0.57% of General Fund

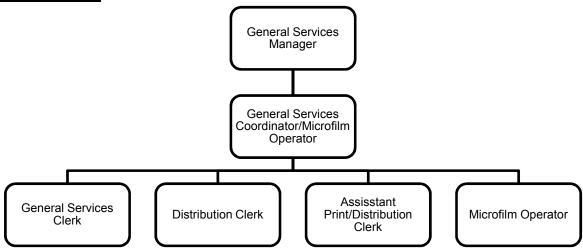
_	 2013 Actuals	2014 Estimate		2015 Budget	
Salary and Benefits	\$ 223,370	\$	195,776	\$	206,493
Supplies and Services:					
Contractual	-		-		-
Training and Meetings	-	-			-
Maintenance	-		-		-
Supplies	5,997		7,558		7,500
Total Supplies and Services:	5,997		7,558		7,500
Capital and Equipment	-		-		-
Other	-		-		-
Grants	-		-		-
TOTAL	\$ 229,367	\$	203,334	\$	213,993



General Services

Personnel Data

	2013 Budget	2014 Budget	2015 Budget
General Services Manager	1	1	1
Coordinator/Microfilm Operator	1	1	1
Press Operator/Distribution Clerk	1	1	1
Microfilm Operator	1	1	1
Assistant Printer/Distribution Clerk	1	0	0
General Services Clerk	1	1	1
Total	6	5	5



Account Number		2013 Actuals	2014 Budget	2014 Year End Est.	2015 Recommended	2015 Appropriated
101-414	General Services		<u> </u>			
101-414-51000	Salary and Benefits					
101-12-414-51102	Salary - General Services	161,868	140,878	142,015	145,101	150,623
101-12-414-51111	Salary - Part-Time General Services	703	0	0	0	0
101-12-414-51201	FICA -General Services	11,855	10,171	10,266	10,538	10,960
101-12-414-51211	LAGERS - General Services	14,438	10,848	10,935	9,286	9,640
101-12-414-51221	Group Insurance - General Services	34,267	32,892	32,353	35,031	35,031
101-12-414-51301	Worker's Compensation - General Servic	239	270	207	239	239
Total Sa	lary and Benefits	223,370	195,059	195,776	200,195	206,493
101-414-55000	Supplies					
101-12-414-55508	Microfilm - General Services	1,496	1,500	1,558	1,500	1,500
101-12-414-55524	Print/Distribution - General Services	4,501	6,000	6,000	6,000	6,000
Total Su	pplies	5,997	7,500	7,558	7,500	7,500
Total Ge	eneral Services	229,367	202,559	203,334	207,695	213,993

Pretrial

Program Description

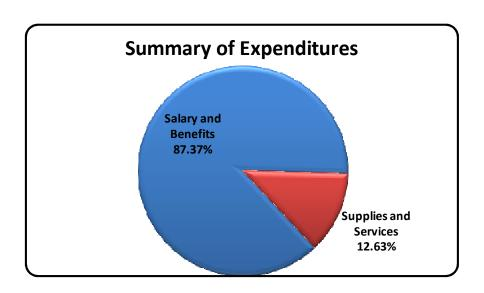
The purpose of Pretrial Services is to relieve jail overcrowding by assessing inmates to determine when release is appropriate, and supervising those defendants conditionally released by the courts. Pretrial Services also serves as a liaison between the jail, the Courts, and

other entities to address jail population issues as they arise.

Budget Highlights

• 0.42% of General Fund Budget

	 2013 Actuals	2014 Estimate		ļ	2015 Budget
Salary and Benefits	\$ 126,341	\$	121,599	\$	138,936
Supplies and Services:					
Contractual	25,539		13,337		17,500
Training and Meetings	-	-			2,329
Maintenance	-		-		-
Supplies	708		416		250
Total Supplies and Services:	26,247		13,753		20,079
Capital and Equipment	-		-		-
Other	-		-		-
Grants	 -		-		-
TOTAL	\$ 152,588	\$	135,352	\$	159,015

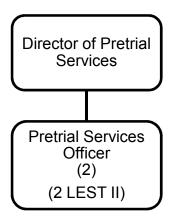


Pretrial

Personnel Data

Pretrial Services Director Pretrial Services Officer Total

2013	2014	2015
Budget	Budget	Budget
1	1	1
2	2	2
3	3	3



Account Number	2013 Actuals	2014 Budget	2014 Year End Est.	2015 Recommended	2015 Appropriated
101-415 Pretrial		-			
101-415-51000 Salary and Benefits					
101-25-415-51102 Salary - Pretrial	92,891	95,909	91,663	98,779	101,125
101-25-415-51201 FICA - Pretrial	6,721	6,930	6,604	7,128	7,307
101-25-415-51211 LAGERS - Pretrial	8,342	7,385	5,947	6,322	6,472
101-25-415-51221 Group Insurance - Pretrial	16,148	19,222	14,789	27,623	21,028
101-25-415-51301 Worker's Compensation - Pretrial	2,239	2,380	2,596	3,004	3,004
Total Salary and Benefits	126,341	131,826	121,599	142,856	138,936
101-415-52000 Contractual					
101-25-415-52201 Contract Services - Pretrial	25,539	19,829	13,337	17,500	17,500
Total Contractual	25,539	19,829	13,337	17,500	17,500
101-415-53000 Training and Meetings					
101-25-415-53301 Training & Meetings - Pretrial	0	0	0	2,329	2,329
Total Training and Meetings	0	0	0	2,329	2,329
101-415-55000 Supplies					
101-25-415-55501 Office Supplies - Pretrial	708	250	416	250	250
Total Supplies	708	250	416	250	250
Total Pretrial	152,588	151,905	135,352	162,935	159,015

Medical Examiner

Program Description

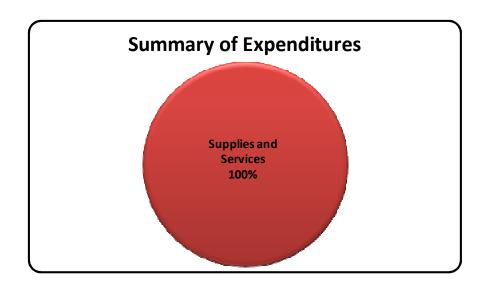
The Greene County Medical Examiner's Office is operated through a contract with the University of Missouri at Columbia. The autopsy typically is performed the day after the death is reported. The Medical Examiner will determine the need for an autopsy based on the information received through initial investigation. An autopsy is not done on every case referred to the Medical Examiner.

Cases are referred to the medical examiner based on criteria set forth in Missouri Statutes.

Budget Highlights

- 1.34% of General Fund Budget
- Contract increase of 3%

	2013 2014		2015			
		Actuals	Estimate		Budget	
Salary and Benefits	\$	-	\$	-	\$	-
Supplies and Services:						
Contractual		400,372	384,634			508,000
Training and Meetings		-		-		-
Maintenance		-		-		-
Supplies		233		-		-
Total Supplies and Services:		400,605		384,634		508,000
Capital and Equipment		-		-		-
Other		-		-		-
Grants						
TOTAL	\$	400,605	\$	384,634	\$	508,000



Account Number		2013 Actuals	2014 Budget	2014 Year End Est.	2015 Recommended	2015 Appropriated
101-416 Medical Examir	ner					
101-416-52000 Contractual						
	ces - Medical Examiner vices - Medical Examiner	399,277 1,095	387,823 2,000	384,999 365-	506,000 2,000	506,000 2,000
		,	,		,	•
Total Contractual		400,372	389,823	384,634	508,000	508,000
101-416-55000 Supplies						
101-53-416-55501 Office Supplies	s - Medical Examiner	233	0	0	0	0
Total Supplies		233	0	0	0	0
Total Medical Examiner	-	400,605	389,823	384,634	508,000	508,000

Information Systems

Program Description

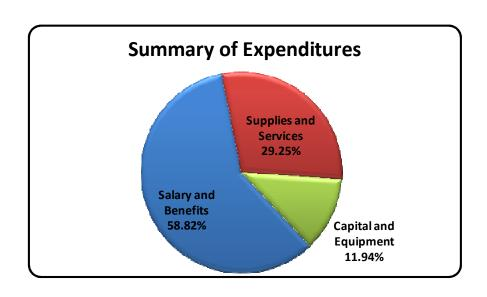
The Information Systems/Technology (IS/IT) department provides in-depth technical support for computer hardware, operating systems, application software, and peripheral equipment. This department is also responsible for in-house writing, re-engineering and maintenance of application software, including training. Responsibilities also include the installation and maintenance of the County telephone system, internet

service, imaging and LAN/WAN network.

Budget Highlights

- 5.74% of General Fund Budget
- Replacement and addition to campus fiber optics

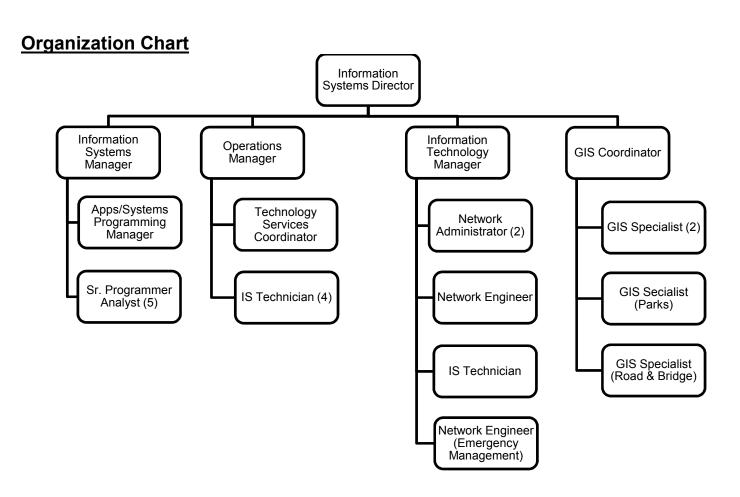
	2013	2014	2015
	Actuals	Estimate	Budget
Salary and Benefits	\$ 1,077,683	\$ 970,265	\$ 1,276,137
Supplies and Services:			
Contractual	36,828	23,592	28,500
Training and Meetings	798	1,473	2,600
Maintenance	330,633	384,865	592,130
Supplies	4,446	3,919	11,300
Total Supplies and Services:	372,705	413,849	634,530
Capital and Equipment	77,406	153,471	259,000
Other	-	-	-
Grants	280,402	-	-
TOTAL	\$ 1,808,196	\$ 1,537,585	\$ 2,169,667



Information Systems

Personnel Data

	2013	2014	2015
	Budget	Budget	Budget
Information Systems Director	1	1	1
Information Systems Manager	1	1	1
Information Technology Manager	1	1	1
Computer Operations Manager	1	1	1
Senior Programmer Analyst	5	5	5
Network Administrator	2	2	2
GIS Coordinator	1	1	1
Network Engineer	1	1	1
Systems Administrator	1	1	1
GIS Project Specialist	4	4	4
Information Services Technology Services Coord.	1	1	1
PC Maintenance Technician (I,II, III)	6	6	6
Total	25	25	25



Account Number	2013 Actuals	2014 Budget	2014 Year End Est.	2015 Recommended	2015 Appropriated
101-421 Information Systems					
101-421-51000 Salary and Benefits					
101-12-421-51102 Salary - Information Systems 101-12-421-51201 FICA -Information Systems 101-12-421-51211 LAGERS - Information Systems 101-12-421-51221 Group Insurance - Information Systems 101-12-421-51301 Worker's Compensation - Information Systems 101-12-421-51503 Uniform Allowance - Information Systems	855,220 63,097 70,355 87,294 1,717 0	887,473 65,775 68,335 112,455 1,730 750	766,454 56,762 56,712 88,558 1,133 646	912,478 67,892 58,399 118,524 1,483 750	985,877 80,074 68,582 139,371 1,483 750
Total Salary and Benefits	1,077,683	1,136,518	970,265	1,159,526	1,276,137
101-421-52000 Contractual					
101-12-421-52228 Internet Line Charges - Information Syst	36,828	28,500	23,592	28,500	28,500
Total Contractual	36,828	28,500	23,592	28,500	28,500
101-421-53000 Training and Meetings					
101-12-421-53301 Training & Meetings-Information Systems 101-12-421-53306 Dues & Subscriptions - Information Syst	548 250	2,000 600	1,473 0	2,000 600	2,000 600
Total Training and Meetings	798	2,600	1,473	2,600	2,600
101-421-54000 Maintenance					
101-12-421-54401 Maintenance - Information Systems 101-12-421-54405 Telephone Maintenance - Information Sys	328,413 2,220	619,630 90,000	315,604 69,261	517,130 75,000	517,130 75,000
Total Maintenance	330,633	709,630	384,865	592,130	592,130
101-421-55000 Supplies					
101-12-421-55501 Office Supplies - Information Systems	1,004	1,300	769	1,300	1,300
101-12-421-55505 Computer Supplies - Information System:	3,442	10,000	3,150	10,000	10,000
Total Supplies	4,446	11,300	3,919	11,300	11,300
101-421-56000 Capital and Equipment					
101-12-421-56612 Equipment - Information Systems 101-12-421-56613 Telecommunications - Information Syst	65,103 12,303	96,500 20,000	136,468 17,003	195,000 39,000	220,000 39,000
Total Capital and Equipment	77,406	116,500	153,471	234,000	259,000
101-421-58000 Grants					
101-12-421-58813 L.E.T. Grant 2008 - Information Syst	280,402	0	0	0	0
Total Grants	280,402	0	0	0	0
Total Information Systems	1,808,196	2,005,048	1,537,585	2,028,056	2,169,667

Emergency Management

Program Description

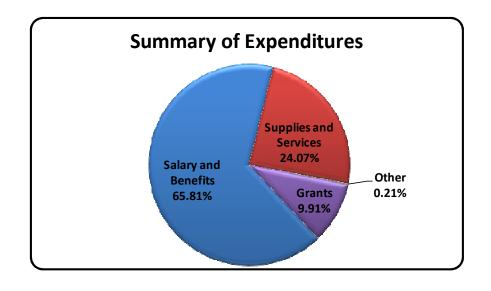
The vision of the Springfield-Greene County Office of Emergency Management is to be the most disaster-resilient community in America. To achieve this, the Springfield-Greene County Emergency Management Program, with community stakeholders, strives to be a national model of best practices in mitigation, preparedness, response, and recovery against high-impact events to reduce loss of life, damage to property and harm to the environment. The Springfield-Greene County Emergency Management Program will also strive

to lead enhanced regionalization of emergency management across Southwest Missouri.

Budget Highlights

- 1.82% of General Fund Budget
- Approximately 50% funded through State of Missouri Grant
- Approximately 35% funded by City of Springfield

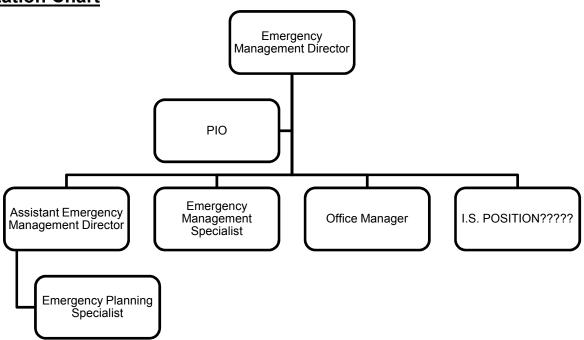
			2014		2015	
		Actuals		Estimate		Budget
Salary and Benefits	\$	399,216	\$	406,606	\$	453,160
Supplies and Services:						
Contractual		66,507		69,844		76,598
Training and Meetings		3,452		1,772		3,895
Maintenance		40,172		51,542		79,980
Supplies		6,007		4,775		5,300
Total Supplies and Services:		116,138		127,933		165,773
Capital and Equipment		105,030		-		-
Other		-		664		1,432
Grants		79,502		26,722		68,242
TOTAL	\$	699,886	\$	561,925	\$	688,607



Emergency Management

Personnel Data

	2013 Budget	2014 Budget	2015 Budget
Emergency Management Director	1	1	1
Assistant Director	1	1	1
Public Information Officer	0	1	1
Emergency Planning Specialist	1	1	1
Emergency Management Specialist	1	1	1
Homeland Security Specialist	1	1	1
Office Manager	0	1	1
Grants/Finance Coordinator	1	0	0
CERT Coordinator (Grant)	1	0	0
Total	7	7	7



1914-14-31-5111 Salary - Part Time, Emergency Managemen	Account Num	ber	2013 Actuals	2014 Budget	2014 Year End Est.	2015 Recommended	2015 Appropriated
1014-1431-5102 Salary - Emergency Management 297-454 316-208 287-942 330-881 331-625 1014-1431-5101 1014-1431-5101 1014-1431-5101 1014-1431-5101 1014-1431-5101 1014-1431-5101 1026-143	101-431	Emergency Mgmt		-			
101-41-431-5111 Salary - Part-Time, Emergency Management	101-431-51000	Salary and Benefits					
101-141-315-1201 FICA_Emergency Management 21,545 22,238 22,191 23,814 24,636 101-141-315-121 Corup Insurance -Emergency Management 33,512 23,775 20,252 19,686 101-141-315-1221 Corup Insurance -Emergency Management 39,413 52,188 40,996 66,108 57,998 101-141-315-1221 Corup Insurance -Emergency Management 39,413 52,188 40,996 66,108 57,998 101-141-315-1231 Corup Insurance -Emergency Management 41,800 1,697 1,360					- ,-	,	331,625
101-14-31-5121 LAGERS-Emergency Management 23.512 23.775 20.376 20.252 19.686 101-14-31-51301 Vorkmen's Comp. Emergency Managem 8.094 8.327 8.944 10.171 10		, , , ,					,
101-141-341-51221							,
101-14-131-51500 Morkmerls Comp. Emergency Managem 8.604 8.327 8.344 10,171 10,				,		,	,
101-41-431-51503 Uniform Allowance - Emergency Managem 928 1,000 1,697 1,360 1,3						,	
1014-31-52000 Contractual Contract Labor - Emergency Managemer 418		, , ,					,
101-41-431-52201 Contract Labor - Emergency Managemer 418	Total	Salary and Benefits	399,216	435,709	406,606	440,052	453,160
101-41-431-52212 Building & Liability Insurance EMO 12.514 18.883 12.803 13.200 13.200 13.200 101-41-431-5222 Utilities - Emergency Management 39.055 45.000 39.400 39.400 39.400 101-41-431-52225 Telephone - Emergency Management 12.136 12.844 12.604 13.024 13.024 13.024 101-41-431-52246 Exercises - Emergency Management 1.533 1.550 0 0 12.90 12.90 12.90 101-41-431-52249 Public Education - Emergency Management 180 1.000 962 950 950 950 101-41-431-52249 Public Education - Emergency Management 671 1.000 375 1.000	101-431-52000	O Contractual					
1014-14-13-5222 Utilities - Emergency Management 39,055 45,000 39,400 39,400 39,400 1014-14-13-5225 Telephone - Emergency Management 12,136 12,844 12,604 13,024 13,024 1014-14-13-5225 Telephone - Emergency Management 15,33 1,550 0 1,290 1,290 1,290 1014-14-13-5224 Dublic Education - Emergency Managemen 180 1,000 962 950 950 950 1014-14-13-5227 Legal Coursel - Emergency Managemen 671 1,000 375 1,000 1,	101-41-431-52	201 Contract Labor - Emergency Managemer	418	0	3,700	7,734	7,734
101-41-431-52225 Telephone - Emergency Management 12,136 12,844 12,604 13,024 13,024 13,020 101-41-431-52248 Exercises - Emergency Management 1,533 1,550 0 1,290 1,290 101-41-431-52249 Public Education - Emergency Managemen 180 1,000 3962 950 950 950 101-41-431-52249 Public Education - Emergency Managemen 180 1,000 3962 950 950 950 101-41-431-52249 Public Education - Emergency Managemen 671 1,000 375 1,000	101-41-431-52	212 Building & Liablility Insurance EMO	12,514	18,683	12,803	13,200	13,200
101-41-431-52248 Exercises - Emergency Management 1,533 1,550 0 1,290 1,290 1,290 101-41-431-5227 Legal Counsel - Emergency Managemen 180 1,000 962 956 956 101-41-431-5227 Legal Counsel - Emergency Managemen 671 1,000 375 1,000	101-41-431-52	221 Utilities - Emergency Management	39,055	45,000	39,400	39,400	39,400
101-41-431-52249		. , , ,		12,844	12,604	,	13,024
101-41-431-52257 Legal Counsel - Emergency Managemen 671 1,000 375 1,000 1,000 Total							
Total Contractual 66,507 80,077 69,844 76,598 76,598 101-431-53000 Training and Meetings 101-41-431-53001 Training & Meetings-Emergency Manage 2,760 3,000 1,427 3,200 3,200 101-41-431-53301 Training and Meetings 2,760 3,000 1,427 3,200 3,200 101-41-431-53400 Maintenance 662 980 345 695 695 101-431-54000 Maintenance							
101-431-5300	101-41-431-52	257 Legal Counsel - Emergency Managemen	671	1,000	375	1,000	1,000
101-41-431-5301 Training & Meetings-Emergency Manage 101-41-431-5306 101-431-5306 101-431-5306 101-431-5306 1010-431-5306 101-431-5306 101-431-5306 101-431-54000 101-41-431-54000 101-41-431-54000 101-41-431-54000 101-41-431-54000 101-41-431-54000 101-41-431-54000 101-41-431-54000 101-41-431-54000 101-41-431-54000 101-41-431-54000 101-41-431-54000 101-41-431-54000 101-41-431-54000 101-41-431-54000 101-41-431-54000 101-41-431-54000 101-41-431-54000 101-41-431-54000 101-431-55010	Total	Contractual	66,507	80,077	69,844	76,598	76,598
101-41-431-53306 Dues & Subscriptions - Emergency Mgml 692 980 345 695 695 695 Total Training and Meetings 3,452 3,980 1,772 3,895 3,895 101-431-54000 Maintenance	101-431-53000	Training and Meetings					
Total Training and Meetings 3,452 3,980 1,772 3,895 3,895 101-431-54000 Maintenance 101-41-431-54001 Office Equip.Maint Emergency Mgmt. 35,865 43,669 26,117 44,059 44,059 101-41-431-54402 Computer Maintenance - EMO 0 0 0 24,725 24,725 101-41-431-54406 Other Maintenance - Emergency Mgmt. 4,307 24,725 25,425 11,196 11,196 Total Maintenance 40,172 68,394 51,542 79,980 79,980 101-431-55000 Supplies Emergency Managemer 5,784 7,500 4,500 5,000 5,000 101-41-431-55521 Postage - Emergency Managemer 2,784 7,500 4,775 5,300 5,300 Total Supplies 6,007 7,900 4,775 5,300 5,300 101-431-56000 Capital and Equipment 105,030 0 0 0 0 101-431-57000 Other Other 0 0			,				
101-431-54000 Maintenance	101-41-431-53	306 Dues & Subscriptions - Emergency Mgml	692	980	345	695	695
101-41-431-54401 Office Equip.Maint Emergency Mgmt. 25,865 43,669 0 0 0 0 0 24,725 24,725 24,725 24,725 24,725 24,725 24,725 24,725 24,725 24,725 24,725 24,725 24,725 24,725 24,725 24,725 24,725 21,196 11,196 11,196 11,196 11,196 11,1	Total	Training and Meetings	3,452	3,980	1,772	3,895	3,895
101-41-431-54402 Computer Maintenance - EMO 0 0 0 24,725 24,725 11,196 11,298 20,000 20,000 20,000 20,000 20,000 20,000	101-431-54000) Maintenance					
Total Maintenance 4,307 24,725 25,425 11,196 11,196 Total Maintenance 40,172 68,394 51,542 79,980 79,980 101-431-55000 Supplies 101-4143-55501 Office Supplies - Emergency Management 5,784 7,500 4,500 5,000 5,000 300 101-431-55521 Postage - Emergency Management 223 400 275 300 300 101-431-56001 Capital and Equipment 105,030 0 0 0 0 0 0 101-431-56011 Capital - Emergency Management 105,030 0	101-41-431-54	401 Office Equip.Maint Emergency Mgmt.	35,865	43,669	26,117	44,059	44,059
Total Maintenance 40,172 68,394 51,542 79,980 79,980 101-431-55000 Supplies 5,784 7,500 4,500 5,000 5,000 101-41-431-55521 Postage - Emergency Management 223 400 275 300 300 Total Supplies 6,007 7,900 4,775 5,300 5,300 101-431-56000 Capital and Equipment 105,030 0 0 0 0 0 Total Capital and Equipment 105,030 0	101-41-431-54	402 Computer Maintenance - EMO	0	0	0	24,725	24,725
101-431-55001 Supplies 101-41-431-55501 Office Supplies - Emergency Management 5,784 7,500 4,500 5,000 5,000 101-41-431-55521 Postage - Emergency Management 223 400 275 300	101-41-431-54	406 Other Maintenance - Emergency Mgmt.	4,307	24,725	25,425	11,196	11,196
101-41-431-55501 Office Supplies - Emergency Management 5,784 7,500 4,500 5,000 5,000 101-41-431-55521 Postage - Emergency Management 223 400 275 300 300 Total Supplies 6,007 7,900 4,775 5,300 5,300 101-431-56000 Capital and Equipment 105,030 0 0 0 0 0 Total Capital and Equipment 105,030 0 0 0 0 0 0 0 101-431-57000 Other 0 0 664 1,432 1,432 1,432 101-431-58715 Purchases for Resale 0 0 664 1,432 1,432 101-431-58800 Grants 0 0 664 1,432 1,432 101-41-431-58812 Dimestic Preparedness - Emergency Mg 5,056 5,000 1,266 5,000 5,000 101-41-431-58819 Mitigation Grant 0 0 1,3289 22,000 22,000	Total	Maintenance	40,172	68,394	51,542	79,980	79,980
101-41-431-55521 Postage - Emergency Management 223 400 275 300 300 Total Supplies 6,007 7,900 4,775 5,300 5,300 101-431-56000 Capital and Equipment Total Capital and Equipment 105,030 0 0 0 0 0 Total Capital and Equipment 105,030 0 <t< td=""><td>101-431-55000</td><td>) Supplies</td><td></td><td></td><td></td><td></td><td></td></t<>	101-431-55000) Supplies					
Total Supplies 6,007 7,900 4,775 5,300 5,300 101-431-56000 Capital and Equipment 105,030 0 0 0 0 0 Total Capital and Equipment 105,030 0 0 0 0 0 101-431-57000 Other Other 101-41-431-57715 Purchases for Resale 0 0 664 1,432 1,432 Total Other 0 0 664 1,432 1,432 101-431-58000 Grants 0 0 664 1,432 1,432 101-41-431-58812 Domestic Preparedness - Emergency Mg 5,056 5,000 1,266 5,000 5,000 101-41-431-58814 Ottigen's Corp Grant 0 0 13,289 22,000 22,000 101-41-431-58818 VMD RHSOC 68,502 35,571 9,087 35,571 35,571 101-41-431-58819 District O Recycling Grant 1,544 0 3,080 5,671	101-41-431-55	501 Office Supplies - Emergency Managemer	5,784	7,500	4,500	5,000	5,000
101-431-56000 Capital and Equipment 101-41-431-56611 Capital - Emergency Management 105,030 0 0 0 0 0 0 Total Capital and Equipment 105,030 0 0 0 0 0 0 0 101-431-57000 Other 101-41-431-57715 Purchases for Resale 0 0 0 664 1,432 1,432 Total Other 0 0 0 664 1,432 1,432 101-431-58000 Grants 101-41-431-58812 Domestic Preparedness - Emergency Mg 5,056 5,000 1,266 5,000 5,000 101-41-431-58813 Mitigation Grant 0 0 13,289 22,000 22,000 101-41-431-58814 Citizen's Corp Grant 4,400 0 0 0 0 0 0 101-41-431-58818 WMD RHSOC 68,502 35,571 9,087 35,571 35,571 101-41-431-58819 District O Recycling Grant 1,544 0 3,080 5,671 5,671 Total Grants 79,502 40,571 26,722 68,242 68,242	101-41-431-55	521 Postage - Emergency Management	223	400	275	300	300
101-41-431-56611 Capital - Emergency Management 105,030 0 0 0 0 Total Capital and Equipment 105,030 0 0 0 0 101-431-57000 Other 0 0 664 1,432 1,432 Total Other 0 0 664 1,432 1,432 101-431-58000 Grants Grants 0 0 664 1,432 1,432 101-41-431-58812 Domestic Preparedness - Emergency Mg 5,056 5,000 1,266 5,000 5,000 101-41-431-58813 Mitigation Grant 0 0 13,289 22,000 22,000 101-41-431-58814 Citizen's Corp Grant 4,400 0 0 0 0 101-41-431-58818 WMD RHSOC 68,502 35,571 9,087 35,571 35,571 101-41-431-58819 District O Recycling Grant 1,544 0 3,080 5,671 5,671 Total Grants 79,502 4	Total	Supplies	6,007	7,900	4,775	5,300	5,300
Total Capital and Equipment 105,030 0 0 0 0 101-431-57000 Other Total Other 0 0 664 1,432 1,432 Total Other 0 0 664 1,432 1,432 101-431-58000 Grants 0 0 664 1,432 1,432 101-41-431-58812 Domestic Preparedness - Emergency Mg 5,056 5,000 1,266 5,000 5,000 101-41-431-58813 Mitigation Grant 0 0 13,289 22,000 22,000 101-41-431-58814 Citizen's Corp Grant 4,400 0 0 0 0 101-41-431-58818 WMD RHSOC 68,502 35,571 9,087 35,571 35,571 101-41-431-58819 District O Recycling Grant 1,544 0 3,080 5,671 5,671 Total Grants 79,502 40,571 26,722 68,242 68,242	101-431-56000	Capital and Equipment					
101-431-57000 Other 101-41-431-57715 Purchases for Resale 0 0 0 664 1,432 1,432 Total Other 0 0 0 664 1,432 1,432 101-431-58000 Grants 101-41-431-58812 Domestic Preparedness - Emergency Mg 5,056 5,000 1,266 5,000 5,000 101-41-431-58813 Mitigation Grant 0 0 13,289 22,000 22,000 101-41-431-58814 Citizen's Corp Grant 4,400 0 0 0 0 0 0 0 101-41-431-58818 WMD RHSOC 68,502 35,571 9,087 35,571 35,571 101-41-431-58819 District O Recycling Grant 1,544 0 3,080 5,671 5,671 Total Grants 79,502 40,571 26,722 68,242 68,242	101-41-431-56	611 Capital - Emergency Management	105,030	0	0	0	0
101-41-431-57715 Purchases for Resale 0 0 664 1,432 1,432 Total Other 0 0 664 1,432 1,432 101-431-58000 Grants Grants 5,000 1,266 5,000 5,000 101-41-431-58812 Domestic Preparedness - Emergency Mg 5,056 5,000 1,266 5,000 5,000 101-41-431-58813 Mitigation Grant 0 0 13,289 22,000 22,000 101-41-431-58814 Citizen's Corp Grant 4,400 0 0 0 0 101-41-431-58818 WMD RHSOC 68,502 35,571 9,087 35,571 35,571 101-41-431-58819 District O Recycling Grant 1,544 0 3,080 5,671 5,671 Total Grants 79,502 40,571 26,722 68,242 68,242	Total	Capital and Equipment	105,030	0	0	0	0
Total Other 0 0 664 1,432 1,432 101-431-58000 Grants 101-41-431-58812 Domestic Preparedness - Emergency Mg 5,056 5,000 1,266 5,000 5,000 101-41-431-58813 Mitigation Grant 0 0 13,289 22,000 22,000 101-41-431-58814 Citizen's Corp Grant 4,400 0 0 0 0 101-41-431-58818 WMD RHSOC 68,502 35,571 9,087 35,571 35,571 101-41-431-58819 District O Recycling Grant 1,544 0 3,080 5,671 5,671 Total Grants 79,502 40,571 26,722 68,242 68,242	101-431-57000	O Other					
101-431-58000 Grants 101-41-431-58812 Domestic Preparedness - Emergency Mg 5,056 5,000 1,266 5,000 5,000 101-41-431-58813 Mitigation Grant 0 0 13,289 22,000 22,000 101-41-431-58814 Citizen's Corp Grant 4,400 0 0 0 0 0 0 0 0 0 0 0 0 0 0 0 0 0	101-41-431-57	715 Purchases for Resale	0	0	664	1,432	1,432
101-41-431-58812 Domestic Preparedness - Emergency Mg 5,056 5,000 1,266 5,000 5,000 101-41-431-58813 Mitigation Grant 0 0 13,289 22,000 22,000 101-41-431-58814 Citizen's Corp Grant 4,400 0 0 0 0 101-41-431-58818 WMD RHSOC 68,502 35,571 9,087 35,571 35,571 101-41-431-58819 District O Recycling Grant 1,544 0 3,080 5,671 5,671 Total Grants 79,502 40,571 26,722 68,242 68,242	Total	Other	0	0	664	1,432	1,432
101-41-431-58813 Mitigation Grant 0 0 13,289 22,000 22,000 101-41-431-58814 Citizen's Corp Grant 4,400 0 0 0 0 0 101-41-431-58818 WMD RHSOC 68,502 35,571 9,087 35,571 35,571 101-41-431-58819 District O Recycling Grant 1,544 0 3,080 5,671 5,671 Total Grants 79,502 40,571 26,722 68,242 68,242	101-431-58000) Grants					
101-41-431-58813 Mitigation Grant 0 0 13,289 22,000 22,000 101-41-431-58814 Citizen's Corp Grant 4,400 0 0 0 0 0 101-41-431-58818 WMD RHSOC 68,502 35,571 9,087 35,571 35,571 101-41-431-58819 District O Recycling Grant 1,544 0 3,080 5,671 5,671 Total Grants 79,502 40,571 26,722 68,242 68,242	101-41-431-58	812 Domestic Preparedness - Emergency Mo	5,056	5,000	1,266	5,000	5,000
101-41-431-58818 WMD RHSOC 68,502 35,571 9,087 35,571 35,571 101-41-431-58819 District O Recycling Grant 1,544 0 3,080 5,671 5,671 Total Grants 79,502 40,571 26,722 68,242 68,242							22,000
101-41-431-58819 District O Recycling Grant 1,544 0 3,080 5,671 5,671 Total Grants 79,502 40,571 26,722 68,242 68,242		•	4,400		0	0	0
Total Grants 79,502 40,571 26,722 68,242 68,242							
	101-41-431-58	819 District O Recycling Grant	1,544	0	3,080	5,671	5,671
Total Emergency Mgmt 699,886 636,631 561,925 675,499 688,607	Total	Grants	79,502	40,571	26,722	68,242	68,242
	Total	Emergency Mgmt	699,886	636,631	561,925	675,499	688,607

Pre-Disaster Mitigation

Program Description

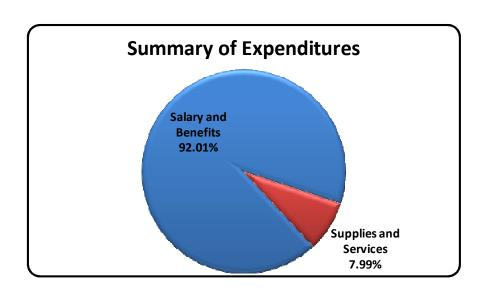
Services provided to the following area municipalities: City of Ash Grove, City of Willard, City of Battlefield & City of Strafford. Services will include: Mitigation planning, writing jurisdictional EOP's, approval of EOP with State, Nims training, jurisdictional training courses, jurisdictional exercises, provide public education seminars & presentations, recommend improvements to

the local emergency mgmt programs, represent area municipality at relevant county or regional emergency management meetings.

Budget Highlights

• 0.14% of General Fund Budget

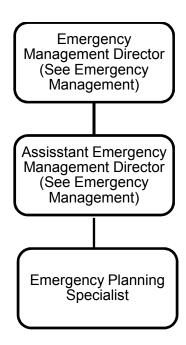
	 2013 Actuals	2014 Estimate				2015 Budget
Salary and Benefits	\$ 45,817	\$	42,477	\$	47,205	
Supplies and Services:						
Contractual	-		920		1,832	
Training and Meetings	251		897		1,968	
Maintenance	-		-		-	
Supplies	43		1,083		300	
Total Supplies and Services:	294		2,900		4,100	
Capital and Equipment	-		-		-	
Other	-		-		-	
Grants	-		-		-	
TOTAL	\$ 46,111	\$	45,377	\$	51,305	



Pre-Disaster Mitigation

Personnel Data

	2013	2014	2015
	Budget	Budget	Budget
Emergency Planning Specialist	1	1	1
Total	1	1	1



Account Number	2013 Actuals	2014 Budget	2014 Year End Est.	2015 Recommended	2015 Appropriated
101-432 Pre-Disaster Emergency Mg	ımt Services				
101-432-51000 Salary and Benefits					
101-41-432-51102 Salary - Pre-Disaster EMO	32,614	32,614	32,878	33,592	34,483
101-41-432-51201 FICA - Pre-Disaster EMO	2,445	2,444	2,486	2,534	2,602
101-41-432-51211 LAGERS - Pre-Disaster EN	10 2,710	2,511	1,179	2,150	2,207
101-41-432-51221 Group Insurance - PreDisa	ster EMO 5,800	6,581	5,166	7,009	7,009
101-41-432-51301 Worker's Compensation-Pr	eDisaster EM 2,248	1,121	768	904	904
Total Salary and Benefits	45,817	45,271	42,477	46,189	47,205
101-432-52000 Contractual					
101-41-432-52225 Telephone - Pre-Disaster E	iMO 0	920	920	920	1,832
Total Contractual	0	920	920	920	1,832
101-432-53000 Training and Meetings					
101-41-432-53301 Training & Meetings - Pre-I	Disaster EMO 251	1,733	897	1,968	1,968
Total Training and Meetings	251	1,733	897	1,968	1,968
101-432-55000 Supplies					
101-41-432-55501 Supplies - Pre-Disaster EM	O 43	200	1,083	300	300
Total Supplies	43	200	1,083	300	300
Total Pre-Disaster Emergency Mgm	t Services 46,111	48,124	45,377	49,377	51,305

County Administrator

Program Description

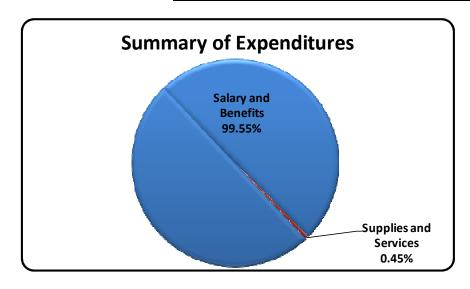
The County Administrator services to plan, direct, and supervise functions of all offices and departments which fall directly under the jurisdiction of the Greene County Commission. These include the County Highway Department, Resource Management Department, Emergency Management Office, Information Systems, Human Resources, Budget Office, Pretrial Services, General Services, and Purchasing. The County Administrator also coordinates County Commission policies, initiatives, and activities with other County offices and other governmental entities and agencies

and maintains a close working relationship with the City of Springfield and other cities, Springfield Area Chamber of Commerce, State and Federal agencies, other counties and municipalities, school districts, business and professional organizations.

Budget Highlights

- 0.29% of General Fund Budget
- County Administrator position funded as Full Time position

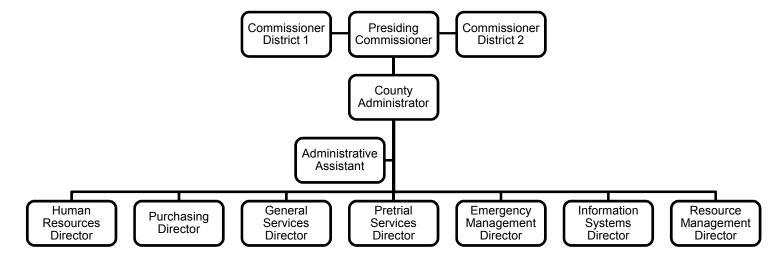
	2013		2014		2015	
		Actuals Estimate		Budget		
Salary and Benefits	\$	109,863	\$	73,182	\$	110,399
Supplies and Services:						
Contractual		-		-		-
Training and Meetings		-		-		-
Maintenance		-		-		-
Supplies		81		(21)		500
Total Supplies and Services:		81		(21)		500
Capital and Equipment		-		-		-
Other		-		-		-
Grants		-		-		-
TOTAL	\$	109,944	\$	73,161	\$	110,899



County Administrator

Personnel Data

	2013	2014	2015
	Budget	Budget	Budget
County Administrator	0.5	0	1
Administrative Assistant	1	0	0
Total	1.5	0	1



Account Number	er	2013 Actuals	2014 Budget	2014 Year End Est.	2015 Recommended	2015 Appropriated
101-441	County Administrator		-			
101-441-51000	Salary and Benefits					
101-13-441-5110	02 Salary - County Administrator	83,084	0	14,127	0	73,524
101-13-441-5111	11 Salary - Part-Time County Administrator	7,828	44,868	51,423	53,274	19,595
101-13-441-5120	01 FICA-County Administrator	6,664	3,432	5,006	4,033	7,124
101-13-441-5121	11 LAGERS - County Administrator	6,606	0	1,493	2,192	4,705
101-13-441-5122	21 Group Insurance -County Administrator	5,533	130	1,076	5,246	5,246
101-13-441-5130	O1 Worker's Compensation - County Admin	148	152	57	205	205
Total	Salary and Benefits	109,863	48,582	73,182	64,950	110,399
101-441-55000	Supplies					
101-13-441-5550	O1 Office Supplies - County Administrator	0	500	100	500	500
101-13-441-5550	D2 Leadership Academy Supplies - Op Mgr	81	0	121-	0	0
Total	Supplies	81	500	21-	500	500
Total	County Administrator	109,944	49,082	73,161	65,450	110,899

Building Operations

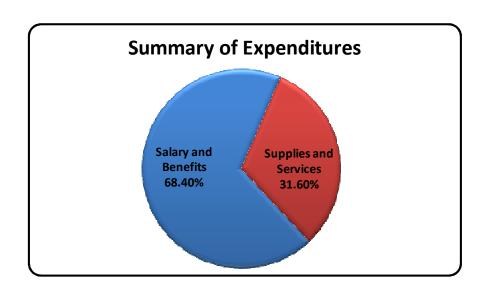
Program Description

Building Operations is responsible for the maintenance and repair of County building including the Historic Courthouse, Jail, Juvenile Justice Center, Judicial Courts Facility, and others.

Budget Highlights

- 2.48% of General Fund Budget
- Courthouse Special Projects Replace County Clerk's office windows

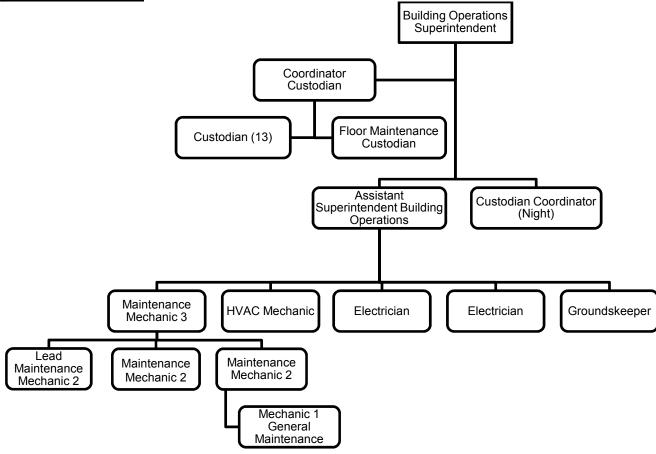
	2013 Actuals		2014 Estimate						l	2015 Budget
Salary and Benefits	\$	721,296	\$	573,964	\$	732,976				
Supplies and Services:										
Contractual		28,648		20,256		11,000				
Training and Meetings		-		-		-				
Maintenance		296,275		335,875		257,193				
Supplies		110,659		55,903		70,475				
Total Supplies and Services:		435,582		412,034		338,668				
Capital and Equipment		-		-		-				
Other		-		-		-				
Grants		115,766		-		-				
TOTAL	\$	1,272,644	\$	985,998	\$	1,071,644				



Building Operations

Personnel Data

	2013	2014	2015
	Budget	Budget	Budget
Superintendent Building Operations	1	1	1
Assistant Superintendent	1	1	1
HVAC Mechanic	1	1	1
Electrician	2	2	1
Maintenance Mechanic Construction	3	3	5
Coordinator, Custodian	1	1	1
Lead Maintenance Mechanic	1	1	0
Administrative Clerk	1	0	0
Custodian	10	10	10
Total	21	20	20



Account Number	2013 Actuals	2014 Budget	2014 Year End Est.	2015 Recommended	2015 Appropriated
101-442 Building Operations					1-11
101-442-51000 Salary and Benefits					
101-13-442-51102 Salary - Building Operations 101-13-442-51201 FICA - Building Operations. 101-13-442-51211 LAGERS-Building Operations 101-13-442-51221 Group Insurance - Building Operations 101-13-442-51301 Worker's Compensation - Building Ops	518,281 39,185 45,224 104,716 13,890	478,968 36,069 36,882 118,788 14,741	417,154 31,314 28,537 84,894 12,065	479,751 36,132 30,613 133,525 15,451	509,671 40,680 33,675 133,499 15,451
Total Salary and Benefits	721,296	685,448	573,964	695,472	732,976
101-442-52000 Contractual					
101-13-442-52201 Temporary Services - Building Operation: 101-13-442-52202 Contractual Services - Building Ops 101-13-442-52237 Chemicals Disposal - Building Operations	27,194 877 577	6,000 0 0	19,905 0 351	6,000 0 0	6,000 5,000 0
Total Contractual	28,648	6,000	20,256	6,000	11,000
101-442-54000 Maintenance					
101-13-442-54408 Courthouse - Base 101-13-442-54410 Jail - Base 101-13-442-54411 Jail - Special Projects 101-13-442-54412 Admin.Office Building - Base 101-13-442-54413 Admin.Office Building - Base 101-13-442-54415 833-845 Boonville-Base 101-13-442-54417 Elevator Maintenance 101-13-442-54418 Justice Center Elevator Maintenance 101-13-442-54419 Archives Building - Base 101-13-442-54420 Asbestos Removal - Building Operations 101-13-442-54424 Juvenile Building - Base 101-13-442-54425 Other Buildings - Base 101-13-442-54426 Judicial Courts Building - Base 101-13-442-54427 Judicial Courts Building - Special Proj 101-13-442-54428 Judicial Courts Building - Special Proj 101-13-442-54439 Public Safety Center (PSC) - Base 101-13-442-54434 Public Safety Center (PSC) Elevator Main 101-13-442-54438 915-917 Boonville Public Adm - Base 101-13-442-544439 915-917 Boonville Public Adm-Spec Proj 101-13-442-544441 918-917 Boonville Juvenile - Base	34,613 4,944 79,653 7,000 4,493 62 5,023 6,312 5,084 0 17,092 9,866 5,999 52,459 11,714 9,957 572 13,046 1,621 0 780 14,356 4,627	30,375 0 80,000 0 6,000 0 6,500 5,000 1,500 18,000 0 7,500 41,030 0 9,000 12,500 1,500 1,500 0 6,000 0	32,475 0 145,060 0 3,045 0 693 7,161 2,831 0 89,562 0 2,614 42,417 0 8,917 0 2,519- 1,072 376 1,817 0 354	30,375 0 80,000 0 6,000 0 6,718 6,718 5,000 1,500 18,000 0 7,500 41,030 0 9,302 0 12,500 1,550 0 6,000 0	30,375 25,000 80,000 0 6,000 0 6,718 6,718 5,000 1,500 18,000 0 7,500 41,030 0 9,302 0 12,500 1,550 0 6,000 0
101-13-442-54442 911&921 Boonville Juvenile - Spec Proj	7,002	0	0	0	0
Total Maintenance	296,275	231,405	335,875	232,193	257,193
101-442-55000 Supplies					
101-13-442-55501 Office Supplies - Building Operations 101-13-442-55551 Janitor Supplies - Building Ops (HCH) 101-13-442-55552 Janitor Supplies - Admin Building 101-13-442-55553 Janitor Supplies - 843 Boonville 101-13-442-55555 Janitor Supplies - 833-843 Boonville 101-13-442-55555 Janitor Supplies - Juvenile 101-13-442-55556 Janitor Supplies - Archives 101-13-442-55558 Janitor Supplies - Judicial Building 101-13-442-55559 Janitor Supplies - PSC	887 25,554 9,680 0 1,878 21,013 10,715 9,570 16,031 4,641	1,200 16,000 2,600 0 8,000 7,400 1,000 18,500 6,000	786 13,500 921 4 7,581 6,617 620 8,558 8,393	1,200 16,000 2,600 0 8,000 7,400 1,000 18,500 6,000	1,200 16,000 2,600 0 8,000 7,400 1,000 18,500 6,000

Account Number	2013 Actuals	2014 Budget	2014 Year End Est.	2015 Recommended	2015 Appropriated
101-13-442-55561 Janitorial Supplies - 915-917 Boonville	3,476	2,700	1,176	2,700	2,700
101-13-442-55562 Janitorial Supplies - 911&921 Boonville	0	0	770	0	0
101-13-442-55563 Janitorial Supplies - Morgue	0	0	1,067	0	0
101-13-442-55595 Safety Supplies - Building Operations	918	2,000	633	2,000	2,000
101-13-442-55596 Small Tools - Building Operations	6,296	5,075	5,273	5,075	5,075
Total Supplies	110,659	70,475	55,903	70,475	70,475
101-442-58000 Grants					
101-13-442-58811 Energy Performance Contract	115,766	0	0	0	0
Total Grants	115,766	0	0	0	0
Total Building Operations	1,272,644	993,328	985,998	1,004,140	1,071,644

Resource Management

Program Description

Resource Management is divided into three divisions: Planning and Zoning, Building Regulations, and Environmental.

The Planning and Zoning division administers the zoning and subdivision regulations, as well as long range planning through the comprehensive plan for the unincorporated areas of Greene County. This division is also responsible for guiding the development of the County with regard to all classification of land use, i.e. residential, environmental, industrial, recreational, etc., taking into consideration population patters and densities, environmental and physical constraints, transportation networks and the comprehensive plan, to determine the highest and best use of land resources.

The Building Regulations division reviews building and site development plans, assesses fees, and issues required permits. During building construction, scheduled inspections of electrical, plumbing, mechanical, and structural systems are made. This office also issues occupancy permits, assists in

enforcing zoning ordinances and handles inquiries regarding building and private property problems.

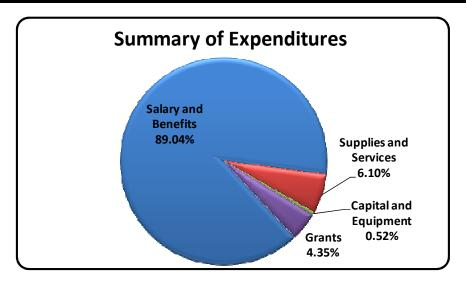
The Environmental division of Resource Management administers the County's storm water, sinkhole erosion and sediment control, floodplain and on-site wastewater system regulations. This division reviews proposed development plans and plats for compliance with environmental regulations, performs field inspections and provides information to developers, consultants and the general public regarding environmental issues.

Budget Highlights

- 2.56% of General Fund Budget
- Addition of 1 FTE (Permit Specialist)
- Permit Software
- Increase in Dues and Subscriptions
- Movement of partial Stormwater expenses from Environmental Parks (Fund 207) to General Fund

	 2013 Actuals	2014 Estimate		2015 Budge	
Salary and Benefits	\$ 847,759	\$	715,252	\$	860,066
Supplies and Services:					
Contractual	22,012	4,243			48,850
Training and Meetings	971	730		1,	
Maintenance	-		-		-
Supplies	6,030		2,110		8,750
Total Supplies and Services:	29,013		7,083		58,900
Capital and Equipment	-		-		5,000
Other	-		-		-
Grants	44,548		41,500		42,000
TOTAL	\$ 921,320	\$	763,835	\$	965,966

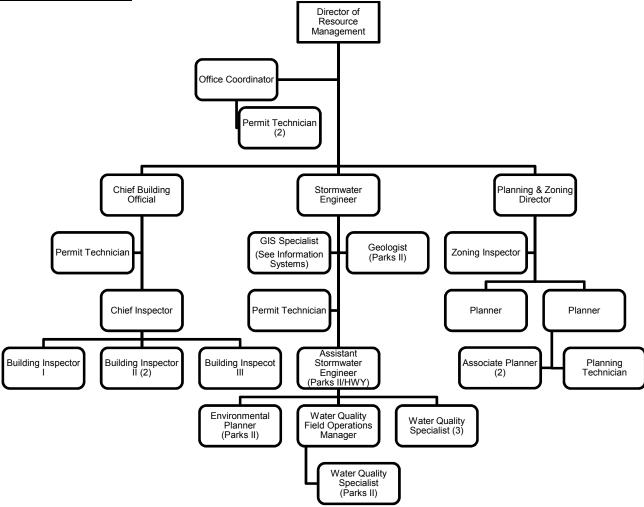
Resource Management



Personnel Data

	2013	2014	2015
	Budget	Budget	Budget
Director of Resource Management	1	1	1
Planning and Zoning Director	1	1	1
Stormwater Engineer	1	1	1
Chief Building Official	1	1	1
Water Quality Field Operations	1	1	1
Water Quality Specialist	2	2	2
Building Inspector	3	3	3
Planner	1	1	1
Code Compliance Officer	1	0	0
Office Coordinator	1	0	0
Permit Technician	0	1	2
Administrative Clerk	1	0	0
Total	14	12	13

Organization Chart



Account Number	2013 Actuals	2014 Budget	2014 Year End Est.	2015 Recommended	2015 Appropriated
101-444 Resource Management		<u> </u>			
101-444-51000 Salary and Benefits					
101-42-444-51102 Salary - Resource Mgmt 101-42-444-51201 FICA - Resource Mgmt 101-42-444-51211 LAGERS - Resource Mgmt 101-42-444-51221 Group Insurance - Resource Mgmt 101-42-444-51301 Worker's Compensation - Resource Mgm	655,617 47,186 58,282 72,575 14,099	606,944 43,321 46,735 72,625 14,544	557,153 39,520 41,542 64,588 12,449	620,194 44,396 39,197 77,259 14,403	664,579 47,792 42,030 91,262 14,403
Total Salary and Benefits	847,759	784,169	715,252	795,449	860,066
101-444-52000 Contractual					
101-42-444-52251 Contract Labor - Resource Mgmt 101-42-444-52253 Engineering/Consulting - Resource Mgmt 101-42-444-52257 Legal Counsel - Resource Mgmt 101-42-444-52267 Recording Fees - Resource Mgmt	0 0 22,243 231-	0 0 13,500 500	0 0 4,152 91	31,600 3,500 13,500 250	31,600 3,500 13,500 250
Total Contractual	22,012	14,000	4,243	48,850	48,850
101-444-53000 Training and Meetings					
101-42-444-53306 Dues & Subscriptions - Resource Mgmt	971	300	730	300	1,300
Total Training and Meetings	971	300	730	300	1,300
101-444-55000 Supplies					
101-42-444-55501 Office Supplies - Resource Mgmt 101-42-444-55541 Legal Publication - Resource Mgmt 101-42-444-55542 Legal Publications-Applicant - RM 101-42-444-55595 Safety Supplies - Resource Management	2,908 122 3,000 0	6,000 500 0	2,010 100 0 0	7,500 250 0 1,000	7,500 250 0 1,000
Total Supplies	6,030	6,500	2,110	8,750	8,750
101-444-56000 Capital and Equipment					
101-42-444-56611 Capital - Resource Mgmt	0	0	0	0	5,000
Total Capital and Equipment	0	0	0	0	5,000
101-444-58000 Grants					
101-42-444-58811 Riverbluff Cave 101-42-444-58899 Community Awareness	8,066 36,482	10,000 31,500	10,000 31,500	10,000 32,000	10,000 32,000
Total Grants	44,548	41,500	41,500	42,000	42,000
Total Resource Management	921,320	846,469	763,835	895,349	965,966

Vehicle Services

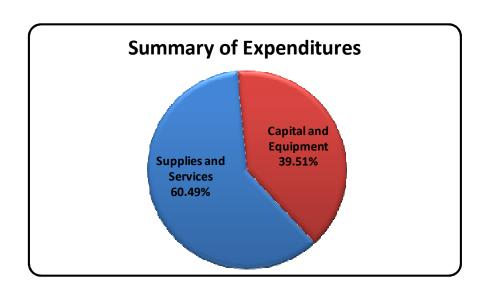
Program Description

General Fund vehicles are purchased through Vehicle Services. Vehicle maintenance, including labor provided by Road and Bridge, and fuel costs for General Fund vehicles are charged to Vehicle Services.

Budget Highlights

- Estimate of \$3.00 per gallon
- Total of approximately 120,000 gallons estimated
- Estimates for Environmental Parks Vehicle Services moved to General Fund in 2015
- Replacement of 13 Chargers Sheriff Patrol
- Replacement of 2 Jail Transport vehicles

	 2013 Actuals	2014 Estimate		2015 Budget	
Salary and Benefits	\$ -	\$ -		\$	-
Supplies and Services:					
Contractual	39,151	50,000			50,000
Training and Meetings	548,607	563,509		543,1	
Maintenance	-		-		-
Supplies	-		-		
Total Supplies and Services:	587,758		613,509		593,170
Capital and Equipment					387,500
Capital and Equipment	-		-		367,300
Other	-		-		-
Grants	 -		-		-
TOTAL	\$ 587,758	\$	613,509	\$	980,670



Account Number	2013 Actuals	2014 Budget	2014 Year End Est.	2015 Recommended	2015 Appropriated
101-501 Vehicle Service Center					
101-501-52000 Contractual					
101-13-501-52242 Contract Vehicle Operations	39,151	50,000	50,000	50,000	50,000
Total Contractual	39,151	50,000	50,000	50,000	50,000
101-501-53000 Training and Meetings					
101-13-501-53312 Vehicle Operation - Sheriff	157,525	158,000	212,896	200,000	200,000
101-13-501-53313 Vehicle Operation - Environmental	5,568	6,500	5,939	10,500	10,500
101-13-501-53315 Vehicle Operation - Emergency Manager	4,389	5,500	5,832	6,200	6,200
101-13-501-53316 Vehicle Operation - Planning & Zoning	0	100	0	0	0
101-13-501-53317 Vehicle Operation - Building Regulations	9,129	12,000	9,469	10,000	10,000
101-13-501-53318 Vehicle Operation - Prosecuting Attorney	387	1,000	1,218	1,200	1,200
101-13-501-53319 Vehicle Operation - Juvenile	5,711	6,500	7,563	6,400	6,400
101-13-501-53321 Vehicle Operation - PA Title IV-D	1,719	4,000	493	650	650
101-13-501-53322 Vehicle Operation - Pre-Trial	861	1,000	408	800	800
101-13-501-53323 Vehicle Operation - County Administrator	536	800	234	200	200
101-13-501-53324 Vehicle Fuel - Sheriff	351,721	380,000	311,629	300,000	300,000
101-13-501-53326 Vehicle Operation - Information Systems	331	500	151	300	300
101-13-501-53327 Vehicle Operations - Public Admin	444	1,000	606	620	620
101-13-501-53328 Vehicle Operations - Animal Control	2,274	2,500	409	800	800
101-13-501-53331 Vehicle Operation - Building Operations	8,012	4,000	6,662	5,500	5,500
Total Training and Meetings	548,607	583,400	563,509	543,170	543,170
101-501-56000 Capital and Equipment					
101-13-501-56611 Capital - Vehicle Service Center	0	0	0	0	387,500
Total Capital and Equipment	0	0	0	0	387,500
Total Vehicle Service Center	587,758	633,400	613,509	593,170	980,670

Health Department

Program Description

Greene County reimburses the City of Springfield for selected County program expenses within the Springfield – Greene County Health Department. There are five divisions within the Health Department: Division of Administration, Division of Community Health and Epidemiology, Division of Maternal Child and Family Health, Division of Chronic Disease Prevention, and the Division of Environmental Compliance.

Division of Administration programs include general departmental administration, vital records, business office, emergency preparedness, and contract management.

Division of Community Health and Epidemiology programs include disease prevention and control,

laboratory services, communicable disease testing and clinics, and data analysis.

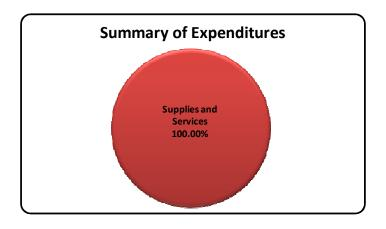
The Division of Maternal Child and Family Health is responsible for the WIC program, immunizations, prenatal case work, and community health promotion through public health nursing outreach.

The Environmental Compliance Division includes programs for milk inspection, food service inspections, and animal control.

Budget Highlights

• 2.49% of General Fund Budget

	2013	2014		2015	
	 Actuals		stimate	Budget	
Salary and Benefits	\$ -	\$	-	\$	-
Supplies and Services:					
Contractual	439,657	690,222			940,787
Training and Meetings	-	-			-
Maintenance	-		-		-
Supplies	 -		-		
Total Supplies and Services:	439,657		690,222		940,787
Capital and Equipment	-		-		-
Other	-		-		-
Grants	-		-		-
TOTAL	\$ 439,657	\$	690,222	\$	940,787



Account Numb	ber	2013 Actuals	2014 Budget	2014 Year End Est.	2015 Recommended	2015 Appropriated
101-511	Health Department		<u> </u>			
101-511-52000	Contractual					
101-51-511-528	312 Food & Beverage Control - Health Dept.	134,372	187,714	187,714	220,267	220,267
101-51-511-528	313 Water Supplies - Health Dept.	21,176	20,105	20,105	27,236	27,236
101-51-511-528	317 Communicable Disease Cntrl Health De	94,621	137,803	137,803	159,540	159,540
101-51-511-528	318 Immunizable Disease Cntrl Health Dept	79,061	17,292	17,292	117,597	117,597
101-51-511-528	319 Maternal Health - Health Dept.	48,895	86,051	86,051	94,151	94,151
101-51-511-528	323 Vital Records - Health Dept.	60,037	56,301	56,301	76,665	76,665
101-51-511-528	328 Animal Control-Sheriff - Greene County	1,495	0	0	0	0
101-51-511-528	331 Community Nursing - Health Dept.	0	56,735	56,735	44,759	44,759
101-51-511-528	332 Emergency Preparedness - Health Dept.	0	20,608	20,608	16,258	16,258
101-51-511-528	333 Laboratory - Health Dept.	0	107,613	107,613	84,898	84,898
101-51-511-528	334 Chronic Disease Prevention	0	0	0	51,742	51,742
101-51-511-528	335 Jordan Valley Services	0	0	0	47,674	47,674
Total	Contractual	439,657	690,222	690,222	940,787	940,787
Total	Health Department	439,657	690,222	690,222	940,787	940,787

County Operations, Contracts, Transfers, and Contingency

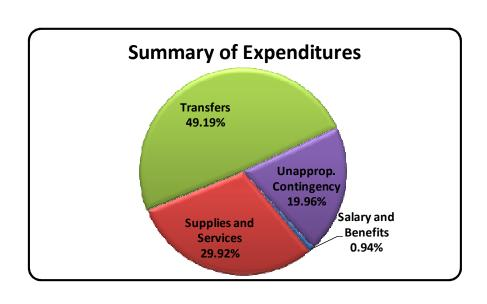
Program Description

Budget Highlights

No Description

• 2.81% of General Revenue Budget

	2013	2014	2015
	Actuals	Estimate	Budget
Salary and Benefits	\$ 66,819	\$ 30,000	\$ 50,000
Supplies and Services:			
Contractual	1,661,141	1,360,740	1,379,103
Training and Meetings	23,626	472	23,585
Maintenance	-	-	-
Supplies	190,802	166,711	190,000
Total Supplies and Services:	1,875,569	1,527,923	1,592,688
Capital and Equipment	-	-	-
Other	88,897	-	-
Grants	-	-	-
Transfers	1,744,954	2,431,576	2,618,835
Unappropriated Contingency		-	1,062,450
TOTAL	\$ 3,776,239	\$ 3,989,499	\$ 5,323,973




Account Number	er	2013 Actuals	2014 Budget	2014 Year End Est.	2015 Recommended	2015 Appropriated
101-521	County Operations		<u> </u>			
101-521-51000	Salary and Benefits					
101-14-521-5140	01 Unemployment Insurance - GR	66,819	80,000	30,000	50,000	50,000
Total	Salary and Benefits	66,819	80,000	30,000	50,000	50,000
101-521-52000	Contractual					
101-14-521-522	11 Liability Insurance	80,533	157,089	83,481	86,000	86,000
101-14-521-522	,	49,618	53,207	52,834	55,000	55,000
101-14-521-522		749,039	791,000	750,000	775,000	775,000
	25 Telephone - GR	28,918	30,000	27,464	30,000	30,000
	26 Mobile Communication	74,633	70,914	78,336	73,410	70,560
101-14-521-522	31 Agri. Extension Center 33 Armored Car Service	10,000 14,517	10,000	10,000	10,000	27,000
	35 Bonds-County Officials	3,250	12,650 2,248	13,332 2,772	14,400 4,478	14,400 4,478
	36 Campus Master Plan	808	2,240	37,406	50,000	50,000
101-14-521-522	•	52,000	40,000	40,000	40,000	40,000
	62 Petit Jury Script	34,741	60,000	39,000	60,000	60,000
	65 Rent-Public Defender	88,165	88,165	88,165	88,165	88,165
101-14-521-5226		14,154	10,000	10,000	10,500	10,500
	15 Legislative Services	0	30,000	27,000	30,000	30,000
Total	Contractual	1,200,376	1,355,273	1,259,790	1,326,953	1,341,103
101-521-53000	Training and Meetings					
101-14-521-5330	01 Training & Meetings - County Officials	480	0	472	300	300
101-14-521-533		18,136	0	0	0	18,200
	38 SW MO Council of Government	2,500	0	0	0	2,500
101-14-521-533	39 Other Dues (Chamber)	2,510	0	0	0	2,585
Total	Training and Meetings	23,626	0	472	300	23,585
101-521-55000	Supplies					
101-14-521-5552	21 County Postage	190,802	190,000	166,711	190,000	190,000
Total	Supplies	190,802	190,000	166,711	190,000	190,000
101-521-57000	Other					
101-14-521-5770	01 Criminal Fee Bills	88,897	0	0	0	0
Total	Other	88,897	0	0	0	0
Total	County Operations	1,570,520	1,625,273	1,456,973	1,567,253	1,604,688
101-531	Contracts					
101-531-52000	Contractual					
101-14-531-522	56 Judicial Building Lease	460,765	100,950	100,950	38,000	38,000
Total	Contractual	460,765	100,950	100,950	38,000	38,000
Total	Contracts	460,765	100,950	100,950	38,000	38,000
101-541	Community Services					
101-541-99000	New Account					
	98 New Account Number Request -	0	0	0	725,500	0
Total	New Account	0	0	0	725,500	0
						0
Total	Community Services	0	0	0	725,500	Ü

Account Num	ber	2013 Actuals	2014 Budget	2014 Year End Est.	2015 Recommended	2015 Appropriated
101-911	Transfers					
101-911-59000) Transfers					
101-19-911-59 101-19-911-59 101-19-911-59	904 Transfer to LEST Fund	0 1,538,768 206,186	465,421 1,535,604 1,153,515	614,211 323,286 1,152,264	0 1,865,085 1,373,150	0 1,245,685 1,373,150
Total	Transfers	1,744,954	3,154,540	2,089,761	3,238,235	2,618,835
Total	Transfers	1,744,954	3,154,540	2,089,761	3,238,235	2,618,835
101-921 101-921-59000	Unapprop. Contingency Transfers					
101-19-921-59	999 Unappropriated Contingency - GR	0	1,043,000	0	1,062,450	1,062,450
Total	Transfers	0	1,043,000	0	1,062,450	1,062,450
Total	Unapprop. Contingency	0	1,043,000	0	1,062,450	1,062,450
Total	General Revenue	32,482,739	35,208,625	31,782,032	37,602,020	37,780,114



Road & Bridge Fund -201



Road and Bridge

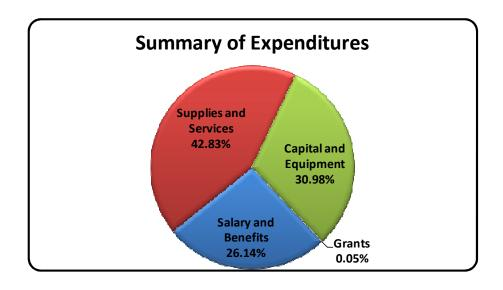
Program Description

The Greene County Highway Department is responsible for maintaining 1,284 miles of roadway and over 8,000 acres of right-of-way. Maintenance duties of the department include vegetation control, snow removal, bridge maintenance, pavement maintenance, box culvert maintenance and construction, road widening, shoulder stabilization, pipe installation, and the removal of dead animals. The department also contracts road paving and large construction projects.

Budget Highlights

- Farm Road 170 (Republic Rd)
- Farm Road 141 Bridge Replacements
- Farm Road 178 (Weaver Rd)
- Kansas Extension Project
- Financial Administrative Fee

	2013	2013 2014	
	Actuals	Estimate	Budget
Salary and Benefits	\$ 5,980,344	\$ 5,958,495	\$ 6,965,627
Supplies and Services:			
Contractual	2,489,107	2,345,340	2,473,103
Training and Meetings	308,568	449,327	398,500
Maintenance	311,366	329,403	296,710
Supplies	7,577,555	8,784,879	8,243,235
Total Supplies and Services:	10,686,596	11,908,949	11,411,548
Capital and Equipment	3,732,002	6,113,186	8,256,021
Other	-	-	-
Grants	14,985	13,071	13,071
TOTAL	\$20,413,927	\$23,993,701	\$26,646,267

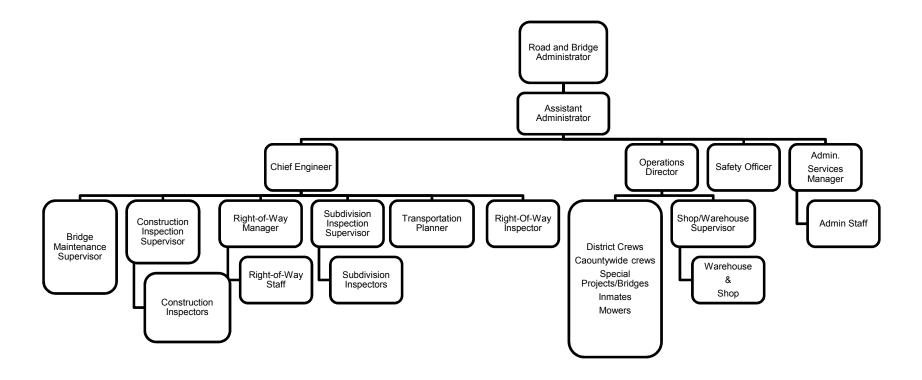


Road and Bridge

Personnel Data

= <u></u>	2013	2014	2015
	Budget	Budget	Budget
Lliabura y Administrator	4	4	4
Highway Administrator Assistant Administrator	1 1	1 1	1 1
			1
Chief Engineer	0	1	
Operations Director	1	1	1
Civil Engineer/Planner	1	1	1
Project Manager	0	1	1
Survey Supervisor	1	1	1
Administrative Services Manager	1	1	1
District Supervisor	3	3	3
Special Projects Supervisor	1	1	1
Construction Inspection Supervisor	1	1	1
Bridge Maintenance Supervisor	1	1	1
Traffic Control Supervisor	1	1	1
Shop Warehouse Supervisor	1	1	1
Safety Officer	0	1	1
Subdivision Inspection Supervisor	1	1	1
Environmental Engineer/Transportation Planner	1	1	1
Inspector II	3	3	3
Right of Way Inspector	1	1	1
Inspector III	2	2	3
Project Bridge Inspector II	1	1	1
Right of Way Agent	1	1	1
Shop Foremen	1 1	1 1	1 1
Survey Technician Facilities Management Systems Technician	1	0	0
Crew Leader	5	5	5
Materials Manager	1	1	1
Mechanics	10	9	9
Night Foreman	1	1	1
Traffic Control Specialist	0	1	1
Maintenance Specialist	8	8	8
Inmate Crew Leader	1	1	1
Traffic Control Technician	3	3	3
Senior Maintenance Crew Worker	21	21	21
Accounts Payable Coordinator	1 3	1 3	1 3
Warehouse Supply Agent Maintenance Crew Worker	3 37	3 37	3 37
Administrative Clerk II	1	1	1
Clerical Coordinator/Admin. Secretary	1	1	1
Assistant Stormwater Engineer	0.5	0.5	0.5
Purchasing Coordinator	0	1	1
Total	120.5	123.5	124.5

Organization Chart



Account Number	2013 Actuals	2014 Budget	2014 Year End Est.	2015 Recommended	2015 Appropriated
201 Road and Bridge 201-41000 Taxes		<u> </u>			
201-94-41101 Real Property 201-94-41102 Personal Property 201-94-41103 Railroad & Utility 201-94-41104 Sur Tax 201-94-41105 Payments in Lieu of Tax 201-94-41111 County Sales Tax 201-94-41112 Motor Vehicle Sales Tax 201-94-41121 Financial Inst. Tax	5,015,716 1,066,877 113,497 940,049 5,548 11,587,995 561,484 8,834	4,899,800 997,600 115,200 954,000 2,000 11,672,000 525,000 10,000	4,837,164 1,042,890 113,500 938,469 8,278 12,429,768 600,000 10,000	4,646,600 946,000 109,300 950,000 8,300 12,320,000 625,000 9,000	4,646,600 946,000 109,300 950,000 8,300 12,554,066 625,000 9,000
Total Taxes	19,300,000	19,175,600	19,980,069	19,614,200	19,848,266
201-42000 Collector Commission					
201-96-42131 Collector Fees 201-96-42132 Collector Assessment Fee	68,677- 39,199-	65,000- 35,000-	69,403- 34,702-	65,000- 35,000-	65,000- 35,000-
Total Collector Commission	107,876-	100,000-	104,105-	100,000-	100,000-
201-43000 Licenses & Permits					
201-91-43424 Inspection Fees 201-91-43611 Right of Way Permits	19,748 7,405	14,000 7,000	29,000 12,620	14,000 10,000	14,000 10,000
Total Licenses & Permits	27,153	21,000	41,620	24,000	24,000
201-44000 Fees & Charges					
201-91-44614 Sidewalks - District 4	0	0	0	12,880	12,880
Total Fees & Charges	0	0	0	12,880	12,880
201-45000 Federal Revenue					
201-93-45611 Special Bridge Project	0	1,368,000	970,000	1,480,000	1,480,000
Total Federal Revenue	0	1,368,000	970,000	1,480,000	1,480,000
201-46000 State Revenue					
201-94-46611 CART 201-94-46612 Mo Vehicle Fee Inc	2,460,068 345,059	2,460,000 340,000	2,460,000 340,000	2,460,000 360,000	2,460,000 360,000
Total State Revenue	2,805,127	2,800,000	2,800,000	2,820,000	2,820,000
201-47000 Other Jurisdiction Revenue					
201-91-47612 Signs 201-93-47611 Special Road Project 201-93-47619 Other Grants	0 257,832 92,000	5,000 3,597,000 0	1,300 1,966,500 0	5,000 1,248,000 0	5,000 1,248,000 0
Total Other Jurisdiction Revenue	349,832	3,602,000	1,967,800	1,253,000	1,253,000
201-48000 Other Revenue					
201-65-48701 Employees Misc Fund Receipts 201-91-48103 Maps 201-91-48111 Material Sales - Road & Bridge 201-91-48121 Rent & Utilities 201-96-48196 Sales of Surplus Property 201-96-48197 Insurance Claims & Reimburser 201-96-48198 Overpayment Refunds	431 70 10,392 15,025 140,647 0	300 0 8,000 15,000 170,000 0	500 43 8,000 15,000 170,000 0	400 100 8,000 15,000 70,000 403 0	400 100 8,000 15,000 70,000 403 159

Account Numb	ber	2013 Actuals	2014 Budget	2014 Year End Est.	2015 Recommended	2015 Appropriated
201-96-48199	Other Misc	230,270	10,000	545,500	10,000	10,000
201-96-48414	Legislative Reimbursement	16,680	0	16,680	0	0
201-96-48635	Vehicle Service Center Reimbur	260,300	240,000	318,351	350,000	350,000
Total	Other Revenue	673,831	443,300	1,074,074	453,903	453,903
201-49000 I	nterest, Transfers & Loan Proceed	ls				
201-95-49111	Bank Interest - R&B	7,728	480	1,046	1,500	1,500
201-95-49112	Investment Interest	88,267	55,000	62,643	80,000	80,000
201-95-49114	Interest on Delinquent Property	56,445	60,000	60,000	55,000	55,000
Total	Interest, Transfers & Loan Pro	152,440	115,480	123,689	136,500	136,500
Total	Road and Bridge	23,200,507	27,425,380	26,853,147	25,694,483	25,928,549


Account Number		2013 Actuals	2014 Budget	2014 Year End Est.	2015 Recommended	2015 Appropriated
201 Road and Bridge	e		-			1-1
201-561 Salaries						
201-561-51000 Salary and Benef	fits					
201-62-561-51102 Salary - Bargair		2,399,166	2,509,125	2,303,617	2,503,384	2,591,023
201-62-561-51103 Salary - Non-Ba		1,746,169	1,983,753	1,837,595	2,059,114	2,178,818
	rary, Road & Bridge	212,114	252,680	175,749	260,260	268,068
201-62-561-51115 Overtime - Road 201-62-561-51201 FICA - Road & I		30,213	10,000	19,260	40,000	40,000
201-62-561-51201 FICA - Road & 1 201-62-561-51211 LAGERS - Road	O .	321,416 359,100	329,627 343,251	318,856 305,749	359,628 293,674	376,654 302,844
201-62-561-51211	•	654,253	812,198	697,697	857,765	851,658
201-62-561-51301 Worker's Comp		187,179	203,325	221,343	256,562	256,562
201-62-561-51401 Unemployment	•	8,732	25,000	25,000	25,000	25,000
201-62-561-51506 Employee Reim		5,543	800	3,816	17,500	6,000
Total Salary and Benefits	S	5,923,885	6,469,759	5,908,682	6,672,887	6,896,627
Total Salaries		5,923,885	6,469,759	5,908,682	6,672,887	6,896,627
201-562 Employee Benef	îts					
201-562-51000 Salary and Bene	fite					
•	ognition - Road & Bridge	7,734	10,000	6,225	10,000	10,000
201-63-562-51501 Employee Reco		9,083	14,000	10,000	10,000	10,000
201-63-562-51503 Uniforms- Road		19,653	33,000	17,407	30,000	30,000
	e - Road & Bridge	15,777	20,000	11,681	7,000	14,500
201-63-562-51505 Tool Allowance	- Road & Bridge	4,212	4,500	4,500	0	4,500
Total Salary and Benefits	5	56,459	81,500	49,813	57,000	69,000
Total Employee Benefits		56,459	81,500	49,813	57,000	69,000
201-563 Contractual						
201-563-52000 Contractual						
201-62-563-52201 Contract Labor	<u> </u>	28,917	0	10,840	11,730	11,730
·	ments - Road & Bridge	0	0	0	2,000	2,000
•	Study - Road & Bridge	0	0	0	2,000	2,000
	er Service - Road & Bridg	3,774	3,600	3,887	3,887	3,88
201-62-563-52257 Legal Counsel -		25,193	30,000	66,643	30,000	30,000
	nistrative Service Fee vices - Road & Bridge	0 88,500	0 0	0 0	100,000 0	100,000
201-62-563-52259 Legislative Service 201-62-563-52266 Security Contra	· ·	60,294	70,000	70,000	72,800	72,800
201-62-563-52200 Security Contra 201-62-563-52911 Economic Deve	. •	6,212	8,000	6,000	8,000	8,000
201-62-563-52912 Community Dev	•	40,913	0	0,000	0,000	0,000
201-62-563-52913 OTO (Ozarks T	•	28,472	30,000	28,823	30,000	30,000
201-63-563-52245 Crossing Guard	Contract	65,102	0	0	0	. (
201-63-563-52255 Inmate Work Re	elease Program	9,860	10,500	7,352	10,500	10,500
201-63-563-52269 Strafford TIF		14,154	8,000	10,500	10,500	10,500
Total Contractual		371,391	160,100	204,045	281,417	281,417
201-563-54000 Maintenance						
201-62-563-54433 Equipment Ren	tal - Road & Bridge	11,240	15,000	3,210	15,000	15,000
201-63-563-54406 Signal Maintena	ance	306	12,000	10,680	1,000	1,000
Total Maintenance		11,546	27,000	13,890	16,000	16,000
Total Contractual		382,937	187,100	217,935	297,417	297,417
201-564 Administration						
201-564-52000 Contractual						
201-62-564-52211 Liability Insuran	ce - Road & Bridge	92,436	100,000	62,801	100,000	100,000
201-62-564-52212 Prop.lns.& Bond	•	7,595	10,000	8,043	10,000	10,000
201-62-564-52221 Utilities - Road	& Bridge	82,105	80,000	80,000	84,000	84,000
						161

Account Number	2013 Actuals	2014 Budget	2014 Year End Est.	2015 Recommended	2015 Appropriated
201-62-564-52225 Telephone - Road & Bridge	28,637	33,282	31,500	31,500	30,420
201-62-564-52228 Fiber Ds3 Line Service - Road & Bridge	30,309	35,000	35,000	32,000	32,000
201-62-564-52267 Recording Fees - Road & Bridge	2,786	1,000	3,564	2,500	2,500
Total Contractual	243,868	259,282	220,908	260,000	258,920
201-564-53000 Training and Meetings					
201-62-564-53301 Training/Dues- Road & Bridge	25,706	30,000	30,000	30,000	30,000
201-63-564-53302 Safety Training - Road & Bridge	2,450	4,000	7,444	8,000	8,000
Total Training and Meetings	28,156	34,000	37,444	38,000	38,000
201-564-54000 Maintenance					
201-62-564-54401 Office Equipment Repair - Road & Bridge	0	1,000	9	1,000	1,000
201-62-564-54402 Computer Repair & Maint Road & Bridg	33,288	30,000	30,000	30,000	30,000
201-62-564-54407 Building Repair & Maint Road & Bridge	43,446	32,000	65,750	25,000	25,000
201-62-564-54422 Asbestos/Other Hazardous - Road & Brid	0	0	5,259	0	0
Total Maintenance	76,734	63,000	101,018	56,000	56,000
201-564-55000 Supplies					
201-62-564-55501 Office Supplies - Road & Bridge	14,472	12,000	16,818	16,050	16,050
201-62-564-55521 Postage - Road & Bridge	752	1,000	1,000	1,000	1,000
201-62-564-55542 Advertising - Road & Bridge	3,748	3,000	5,000	3,000	3,000
201-62-564-55551 Janitorial Supplies - Road & Bridge	11,609	12,000	12,000	12,000	12,000
201-62-564-55593 Engineering Supplies - Road & Bridge 201-62-564-55597 Employee Misc Fund - Operating Cks On	1,399 399	2,000 500	2,000 500	1,800 500	1,800 500
201-62-564-55597 Employee Misc Fund - Operating Cks On 201-62-564-55599 Misc.Supplies - Road & Bridge	545	500	739	500	500
201-63-564-55595 Safety Supplies - Road & Bridge	11,009	15,000	10,529	18,000	18,000
,					
Total Supplies	43,933	46,000	48,586	52,850	52,850
Total Administration	392,691	402,282	407,956	406,850	405,770
201-571 Bridge Maintenance					
201-571-55000 Supplies					
201-63-571-55612 Grout and Concrete - Bridge Repair	1,333	5,000	1,663	5,000	5,000
201-63-571-55613 Paint, Sealants & Caulk - Bridge Repair	12,955	15,000	7,173	15,000	15,000
201-63-571-55615 Bridge Mudjacking - Bridge Repair	102,562	45,000	218,203	75,000	75,000
201-63-571-55616 Misc Maintenance - Bridge Repair	964	3,000	765	1,500	1,500
Total Supplies	117,814	68,000	227,804	96,500	96,500
Total Bridge Maintenance	117,814	68,000	227,804	96,500	96,500
201-573 Road Material Supply					
201-573-52000 Contractual					
201-63-573-52611 Statutory Paving-Spfd Road & Bridge	1,673,426	1,719,098	1,719,098	1,727,766	1,727,766
201-63-573-52612 Statutory Paving-Other Cities - R & B	200,422	201,289	201,289	205,000	205,000
Total Contractual	1,873,848	1,920,387	1,920,387	1,932,766	1,932,766
201-573-55000 Supplies					
201-63-573-55596 Small Tools & Supplies - Road Materials	15,810	20,000	28,315	20,000	20,000
201-63-573-55617 Other Utilities - Road Materials	3,782	3,600	4,134	3,600	3,600
201-63-573-55618 Guardrail Repairs - Road Materials	4,175	10,000	156	10,000	10,000
201-63-573-55619 Vegetation Spraying - Road Materials	7,650	15,000	9,952	15,000	15,000
201-63-573-55621 Concrete/Sidewalks/Curbs - Road Materi	25,573	120,000	107,966	120,000	120,000
201-63-573-55623 Stone and Sand - Road Materials	420,580	500,000	407,674	500,000	500,000
201-63-573-55624 Salt & Calcium Chloride - Road Materials 201-63-573-55625 Bulk Paving Oil - Road Materials	138,068 431,949	200,000 600,000	448,476 467,041	206,000	206,000 600,000
201-63-573-55626 Bulk Paving Oil - Road Material 201-63-573-55626 Bulk Paving Oil Htg Fuel - Road Material	431,949 1,138	1,500	467,041 625	600,000 1,500	1,500
201-63-573-55627 Drainage Pipes - Road Materials	49,023	90,000	49,437	90,000	90,000
The state of the s	.5,525	55,000	.5, 101	30,000	162

Account Number	2013 Actuals	2014 Budget	2014 Year End Est.	2015 Recommended	2015 Appropriated
201-63-573-55628 Road Signs & Supplies - Road Materials	110,646	120,000	102,193	130,800	130,800
201-63-573-55629 Striping & Misc Supplies - Road Material	234,155	220,000	232,658	255,200	255,200
201-63-573-55631 Contract Paving - Road Materials 201-63-573-55632 Paving-Other Jurisdictions-Road Material	4,714,067	5,500,000 200.000	5,748,896	5,000,000	5,000,000
201-63-573-55633 In-House Paving/Patching-Road Material	232,215 60,119	60,000	16,287 63,065	150,000 61,800	150,000 61,800
201-63-573-55635 Paving Supplies - Road Materials	29,483	65,000	90,000	65,000	65,000
201-63-573-55648 Contract Fencing - Road Materials	10,523	15,000	0	0	0
Total Supplies	6,488,956	7,740,100	7,776,875	7,228,900	7,228,900
Total Road Material Supply	8,362,804	9,660,487	9,697,262	9,161,666	9,161,666
201-574 Equipment Operation					
201-574-54000 Maintenance					
201-63-574-54611 Tire Shop Sup/Repair - Equip.Operation	2,080	5,000	2,572	5,000	5,000
Total Maintenance	2,080	5,000	2,572	5,000	5,000
201-574-55000 Supplies					
201-63-574-55635 Compressed Natural Gas (CNG)	3,142	4,000	4,000	4,000	4,000
201-63-574-55636 Diesel Fuel - Equipment Operation	558,634	450,000	427,139	500,000	500,000
201-63-574-55637 Gasoline - Equipment Operation	146,843	150,000	82,706	150,000	150,000
201-63-574-55638 Oil,Grease,Antifreeze,Freon - Equip.Op.	49,698	45,000	61,642	50,000	50,000
201-63-574-55639 Misc Cleaners - Equipment Operation	15,820	15,000	10,000	15,000	15,000
201-63-574-55641 New Tires & Tubes - Equipment Operation 201-63-574-55642 Recap Tires - Equipment Operation	106,104 7,586	80,000 5,000	105,739 70	100,000 5,000	100,000 5,000
201-63-574-55643 Welding Steel - Equipment Operation	166	5,000	652	300	300
· · · · ·					
Total Supplies	887,993	749,000	691,948	824,300	824,300
Total Equipment Operation	890,073	754,000	694,520	829,300	829,300
201-575 Operation Equipment Repairs/Maintenance					
201-575-53000 Training and Meetings					
201-63-575-53325 Vehicle Parts/Repairs - Equipment Repai	280,412	200,000	411,883	360,500	360,500
Total Training and Meetings	280,412	200,000	411,883	360,500	360,500
201-575-54000 Maintenance					
201-63-575-54404 Radio Maintenance - Equipment Repair	32,708	55,000	34,725	70,900	52,000
201-63-575-54433 Equipment Rental - Equipment Repair	1,147	0	508	1,000	1,000
201-63-575-54612 Equipment Parts/Repairs-Equipment Rep	169,732	150,000	150,897	154,500	154,500
201-63-575-54613 Engine Replace/Overhaul-Equipment Re	13,323	5,000	20,473	5,000	5,000 5,150
201-63-575-54614 Truck & Equip Damage - Equipment Rep 201-63-575-54616 Fuel System Repair/Maint Equip.Repair	906 3,190	5,000 2,000	0 5,320	5,150 2,060	5,150 2,060
Total Maintenance	221,006	217,000	211,923	238,610	219,710
201-575-55000 Supplies					
201-63-575-55596 Small Tools/Supplies - Equipment Repair	2,144	0	1,093	0	0
201-63-575-55644 Welding Supplies - Equipment Repair	11,232	10,000	11,797	10,300	10,300
201-63-575-55645 Shop Supplies - Equipment Repair	23,274	25,000	22,564	25,750	25,750
201-63-575-55646 Warehouse Supplies - Equipment Repair 201-63-575-55647 Wash Bay Supplies - Equipment Repair	141 2,068	1,500 2,000	162 4,050	1,545 3,090	1,545 3,090
Total Supplies	38,859	38,500	39,666	40,685	40,685
Total Operation Equipment Repairs/Maintenance	540,277	455,500	663,472	639,795	620,895
201-576 Box Culverts					
201-576-56000 Capital and Equipment					
201-64-576-56791 General Box Culverts - Road & Bridge	197,034	350,000	685,465	350,000	350,000

Account Numb	ber	2013 Actuals	2014 Budget	2014 Year End Est.	2015 Recommended	2015 Appropriated
Total	Capital and Equipment	197,034	350,000	685,465	350,000	350,000
Total	Box Culverts	197,034	350,000	685,465	350,000	350,000
201-581	Capital & Infrastructure					
201-581-56000	Capital and Equipment					
201-62-581-566 201-62-581-566 201-63-581-566 201-63-581-566 201-63-581-566 201-63-581-566 201-63-581-566 201-63-581-566 201-63-581-566 201-63-581-566 201-64-581-566 201-64-581-566	Computer Equipment - Road & Bridge Campus Improvements - Road & Bridge Safety Equipment - Road & Bridge Shop Equipment - Road & Bridge Trucks Over 1 Ton - Road & Bridge Trucks Under 1 Ton - Road & Bridge Vegetation Control Equip Road & Bridge Traffic Control Equipment- Road & Bridge Other Buildings - Road & Bridge Other Equipment - Road & Bridge New Road Construction - Control General Road Work	0 31,230 0 174 13,317 424,083 49,879 2,645 8,918 68,204 649,565 559,823 48,907 171,638	0 31,300 25,000 0 700,000 0 86,000 467,900 4,465,000 25,000	0 39,848 61,269 0 0 657,240 0 75,062 0 0 384,494 2,981,231 34,688 0	6,237 3,000 21,500 0 6,150 812,000 68,000 650 6,200 0 438,284 4,564,000 130,000	6,237 3,000 21,500 0 6,150 778,000 102,000 650 6,200 0 438,284 4,564,000 130,000
201-64-581-568	•	0	0	27,780	0	0
201-64-581-568	324 District 4 - Sidewalk Expense	4,764	0	17,866	0	0
Total	Capital and Equipment	2,033,147	5,805,200	4,279,478	6,056,021	6,056,021
Total	Capital & Infrastructure	2,033,147	5,805,200	4,279,478	6,056,021	6,056,021
201-582	Bridges					
201-582-56000	Capital and Equipment					
201-64-582-567	791 Bridge Replacement - Control	1,501,821	3,478,000	1,148,243	1,850,000	1,850,000
Total	Capital and Equipment	1,501,821	3,478,000	1,148,243	1,850,000	1,850,000
201-582-99000	New Account					
201-64-582-999	998 New Account Number Request -	0	0	0	90,600	0
Total	New Account	0	0	0	90,600	0
Total	Bridges	1,501,821	3,478,000	1,148,243	1,940,600	1,850,000
201-911	Transfers					
201-911-59000	Transfers					
	901 Transfer to Other Funds	14,985	13,071	13,071	13,071	13,071
Total	Transfers	14,985	13,071	13,071	13,071	13,071
Total	Transfers	14,985	13,071	13,071	13,071	13,071

Assessment Fund -202



Assessor

Program Description

The Assessor is responsible for maintaining an accurate inventory of all real estate parcels, both taxable and exempt, plus a cadastral (tax) map as of January 1st of each year, as well as inventory of taxable tangible personal property. The Assessor is tasked with establishing the market value of real and personal property in accordance with the Missouri Constitution and Statutes. Assessed values are calculated and assessment rolls are prepared and delivered to the County Clerk. Taxable personal property is revalued annually and real estate is reassessed every odd numbered year, both as of January 1st.

Assessors determine whether a property is exempt or taxable and defend established values when

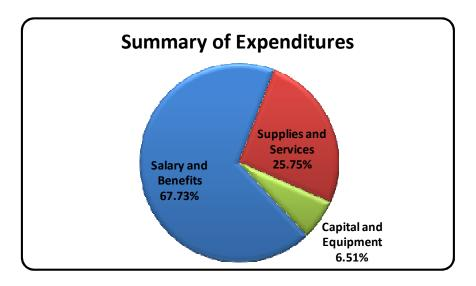
appealed to the County Board of Equilication, the Missouri State Tax Commission and the courts.

Budget Highlights

- Vehicle Operations is a new account to record expenses for two cars transferred to Assessment for our appraisers.
- Real Estate Forms was increased due to an estimated major increase in Value Change Notice mailings for the 2015 reassessment.
- Computer Equipment decreased due 2014 included an anticipated purchase of field computer units which will not be necessary in 2015.

	2013 Actuals	2014 Estimate	2015 Budget
Salary and Benefits	\$ 1,134,972	\$ 1,191,891	\$ 1,349,750
Supplies and Services:			
Contractual	59,878	167,050	138,736
Training and Meetings	30,938	39,012	70,750
Maintenance	151,325	185,855	187,200
Supplies	88,320	88,912	116,500
Total Supplies and Services:	330,461	480,829	513,186
Capital and Equipment	62,487	54,805	129,800
Other	-	-	-
Grants	-	-	-
TOTAL	\$ 1,527,920	\$ 1,727,525	\$ 1,992,736

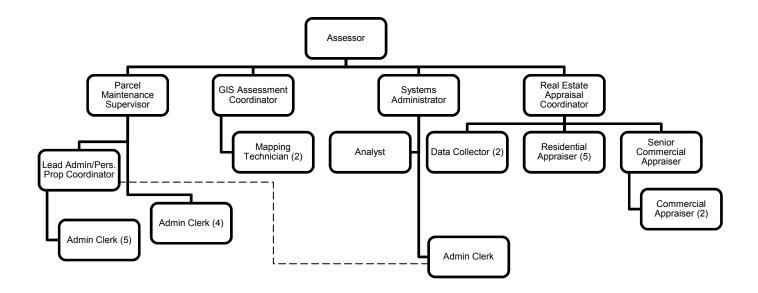
Assessor



Personnel Data

	2013	2014	2015
	Budget	Budget	Budget
Assessor	1	1	1
System Administrator	1	1	1
Real Estate Appraisal Coordinator	1	1	1
Analyst	1	1	1
Parcel Maintenance Supervisor	1	1	1
Senior Commercial Appraiser	1	1	1
Commercial Appraser	2	2	2
GIS Assessment Coordinator	1	1	1
General Residential Appraiser	8	6	5
Data Collector	0	2	2
Mapping Technician	3	2	2
Lead Adminstrative Clerk	1	1	1
Administrative Clerk	9	10	11
Total	30	30	30


Organization Chart




Account Num	ber	2013 Actuals	2014 Budget	2014 Year End Est.	2015 Recommended	2015 Appropriated
	Assessment Fees & Charges					
202-91-44119	Occupancy Fee	244,355	239,000	239,000	240,000	240,000
202-91-44121	Technology Fee	125,000	125,000	125,000	125,000	125,000
202-91-44131	Subscription Fees	34,400	32,000	39,000	34,000	34,000
Total	Fees & Charges	403,755	396,000	403,000	399,000	399,000
202-46000	State Revenue					
202-91-46111	State Of Missouri	360,036	360,036	360,036	360,036	360,036
Total	State Revenue	360,036	360,036	360,036	360,036	360,036
202-47000	Other Jurisdiction Revenue					
202-96-47112	Collector	1,220,746	1,234,246	1,329,741	1,225,000	1,225,000
Total	Other Jurisdiction Revenue	1,220,746	1,234,246	1,329,741	1,225,000	1,225,000
202-48000	Other Revenue					
202-91-48103	Sale of Maps	892	1,200	1,200	900	900
Total	Other Revenue	892	1,200	1,200	900	900
202-49000	Interest, Transfers & Loan Proceed	ds				
202-95-49111	Bank Interest - Asr	0	0	300	300	300
202-95-49112	Interest on Investments - Asr	0	0	5,800	7,500	7,500
Total	Interest, Transfers & Loan Pro	0	0	6,100	7,800	7,800
Total	Assessment	1,985,429	1,991,482	2,100,077	1,992,736	1,992,736

Account Number	-	2013 Actuals	2014 Budget	2014 Year End Est.	2015 Recommended	2015 Appropriated
202 202-611	Assessment - Personnel					
202-611-51000	Salary and Benefits					
202-12-611-51104 202-12-611-51111	Salary - Assessor Salary - Appraisers, Assessment Salary - Part-Time, Assessment FICA - Assessment	73,866 423,781 0 59,319	73,866 486,657 15,740 65,221	73,866 414,439 0 61,227	76,082 443,644 0 67,003	78,101 460,492 0 71,015
	2 FICA - Data Info., Assessment 1 LAGERS - Assessment	1,996 69,392	1,260 66,990	2,917 60,487	0 58,648	0 62,005
202-12-611-51212 202-12-611-51221	2 LAGERS - Data Info., Assessment 1 Group Insurance - Assessment 2 Group Insurance - Data Info., Assessmer	2,348 147,344 2,535	1,600 191,690 0	2,936 164,121 4,009	0 201,451 0	0 201,421 0
	Salary and Benefits	1,117,756	1,258,598	1,172,587	1,268,484	1,328,255
	Assessment - Personnel	1,117,756	1,258,598	1,172,587	1,268,484	1,328,255
202-612	Assessment Operations	.,,	1,200,000	., =,00.	1,200,101	.,020,200
202-612-51000	Salary and Benefits					
202-12-612-51301	Worker's Compensation - Assessment	17,286	19,721	15,581	18,195	18,195
202-12-612-51401 202-13-612-51502	1 Unemployment Expense - Assessment 2 Physicals & Drug Testing - Assessment	304- 234	3,000 300	3,623 100	3,000 300	3,000 300
Total S	Salary and Benefits	17,216	23,021	19,304	21,495	21,495
202-612-52000	Contractual					
202-12-612-52235 202-13-612-52211	1 General Liability - Assessment	213 1,377	100 2,000	100 1,745	100 2,000	100 2,000
202-13-612-52226 202-13-612-52246 202-13-612-52257	Defense of Values - Assessment	546 0 31,184	3,000 5,000 30,000	700 0 62,731	3,000 5,000 40,000	3,000 5,000 40,000
202-14-612-52201 202-14-612-52202 202-14-612-52234 202-14-612-52239	2 Consultants - GIS/IS - Assessment	24,958 0 1,600 0	30,000 132,848 1,500 0	15,000 85,274 1,500 0	20,000 125,407 3,000 0	20,000 65,386 3,000 250
	Contractual	59,878	204,448	167,050	198,507	138,736
202-612-53000	Training and Meetings					
202-13-612-53302 202-13-612-53303	Training & Meetings - Assessment Car Allowance-Appraisers - Assessment Vehicle Operations - Assessment Dues & Subscriptions - Assessment	14,839 6,243 0 9,856	30,250 20,000 0 12,110	18,069 9,668 1,275 10,000	33,325 20,000 6,000 11,425	33,325 20,000 6,000 11,425
	raining and Meetings	30,938	62,360	39,012	70,750	70,750
202-612-54000	Maintenance					
202-13-612-54401	1 Equipment Maintenance - Assessment	286	1,300	0	1,300	1,300
Total N	Maintenance	286	1,300	0	1,300	1,300
202-612-55000	Supplies					
202-13-612-55512 202-13-612-55512 202-13-612-55513 202-13-612-55514	1 Office Supplies - Assessment 1 Appraisal Supplies - Assessment 2 Personal Property Lists - Assessment 3 Real Estate Forms - Assessment 4 Map Copies & Supplies - Assessment 1 Postage - Assessment	9,162 0 20,037 865 60 58,196	9,500 1,600 16,000 6,000 300 80,000	8,000 1,000 19,545 1,006 0 59,361	10,000 1,200 16,000 9,000 300 80,000	10,000 1,200 16,000 9,000 300 80,000
Total S	Supplies	88,320	113,400	88,912	116,500	116,500
Total A	Assessment Operations	196,638	404,529	314,278	408,552	348,781
202-613	Assessment Equipment & Maintenance					170

Account Number		2013 Actuals	2014 Budget	2014 Year End Est.	2015 Recommended	2015 Appropriated
202-613-54000	0 Maintenance					
202-18-613-54	402 Computer Maint. Soft/Hardware-Assessn	151,039	185,855	185,855	185,900	185,900
Total	Maintenance	151,039	185,855	185,855	185,900	185,900
202-613-56000	O Capital and Equipment					
202-18-613-56 202-18-613-56		18,412 44,075	10,000 132,500	10,000 44,805	10,000 119,800	10,000 119,800
Total	Capital and Equipment	62,487	142,500	54,805	129,800	129,800
Total	Assessment Equipment & Maintenance	213,526	328,355	240,660	315,700	315,700
Total	Assessment	1,527,920	1,991,482	1,727,525	1,992,736	1,992,736



Real Property Improvement Fund -203



Real Property

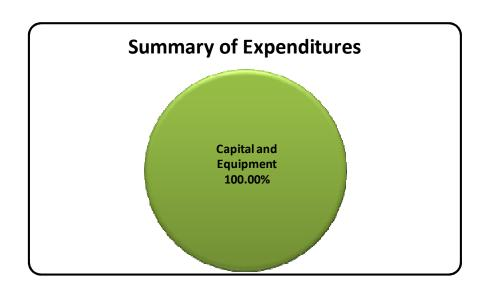
Program Description

NO DESCRIPTION

Budget Highlights

 Addition of Courtroom and relocation of effected offices


	2013 Actual		2014 Estimate		2015 Budge	
Salary and Benefits	\$	-	\$	-	\$	-
Supplies and Services:						
Contractual		-		-		-
Training and Meetings		-	-			-
Maintenance		-	-			
Supplies		-	-			-
Total Supplies and Services:		-	-			-
Capital and Equipment	1,809,6	661	2,019,	936	1,196	,000
Other		-		-		-
Transfers	1,189,9	961	506,	341		-
Grants		-		-		
TOTAL	\$ 2,999,6	622	\$ 2,526,	277	\$ 1,196	,000



Account Number		2013 Actuals	2014 Budget	2014 Year End Est.	2015 Recommended	2015 Appropriated	
203 203-45000	Real Property Improvement Federal Revenue						
203-93-45641	1 DOJ Grant 2009	181,271	0	0	0	0	
Total	Federal Revenue	181,271	0	0	0	0	
203-46000	State Revenue						
203-92-46513	3 MO - DERT Reimbursement	18,066-	0	0	0	0	
Total	State Revenue	18,066-	0	0	0	0	
203-47000 Other Jurisdiction Revenue							
203-96-47611	1 Springfield Dan Kinney Reimbul	128,235	0	0	0	0	
Total	Other Jurisdiction Revenue	128,235	0	0	0	0	
203-49000 Interest, Transfers & Loan Proceeds							
203-93-49711	1 Build America Bonds	0	1,111,095	1,607,227	0	0	
203-95-49111	1 Bank Interest - RPI	782	0	32	0	0	
203-95-49112	2 Interest on Investments	16	0	0	0	0	
203-96-49100) Transfers	1,748,575	465,421	414,401	0	681,000	
Total	Interest, Transfers & Loan Pro	1,749,373	1,576,516	2,021,660	0	681,000	
Total	Real Property Improvement	2,040,813	1,576,516	2,021,660	0	681,000	

Account Num	nber	2013 Actuals	2014 Budget	2014 Year End Est.	2015 Recommended	2015 Appropriated
203 203-551	Real Property Improvement Capital Outlay					
203-551-5600	0 Capital and Equipment					
203-18-551-56 203-18-551-56 203-18-551-56 203-18-551-56 203-18-551-56	6624 Public Safety Center 6625 Morgue 6626 Justice Center Improvements	0 170,262 998,770 0 268,364 372,265	0 0 1,033,009 465,421 0	0 0 1,405,725 614,211 0 0	0 0 0 0 0	1,196,000 0 0 0 0 0
Total	Capital and Equipment	1,809,661	1,498,430	2,019,936	0	1,196,000
Total 203-911 203-911-5900	Capital Outlay Transfers Transfers	1,809,661	1,498,430	2,019,936	0	1,196,000
203-85-911-59	9901 Transfer to Bond Fund	1,189,961	534,915	506,341	0	0
Total	Transfers	1,189,961	534,915	506,341	0	0
Total	Transfers	1,189,961	534,915	506,341	0	0
Total	Real Property Improvement	2,999,622	2,033,345	2,526,277	0	1,196,000

E-911 Fund -204



Program Description

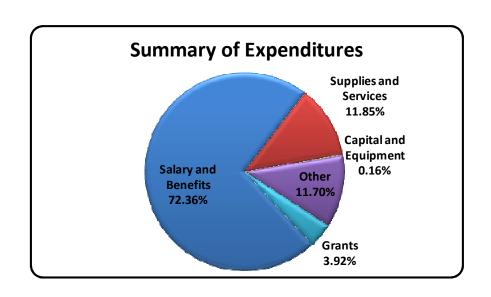
The Emergency Communications Department is committed to efficiently and compassionately answering the public's 9-1-1 call for emergency service response. The Springfield-Greene County 911 Emergency Communications Department serves as the access point for the 9-1-1 caller needing public safety services. Departmental personnel have the direct responsibility for quick relay and dispatch for fire, police, and emergency

medical services. Calls from the entire county are processed through the 911 Operations Room at the Public Safety Center. We currently serve fourteen (14) fire agencies, nine (9) law enforcement agencies, and transfer to local emergency medical services.

Budget Highlights

Four positions unfrozen


	2013	2014	2015
	Actuals	Estimate	Budget
Colony and Donofita	Ф 2 024 2 7 6	¢ 2 070 002	¢ 4 207 222
Salary and Benefits	\$ 3,824,376	\$ 3,878,893	\$ 4,207,233
Supplies and Services:			
Contractual	116,382	116,767	232,762
Training and Meetings	18,022	33,133	26,500
Maintenance	365,343	323,817	409,030
Supplies	21,508	20,847	20,500
Total Supplies and Services:	521,255	494,564	688,792
Capital and Equipment	226,400	850,839	9,500
Other	909,412	680,926	680,400
Grants	-	-	228,075
TOTAL	\$ 5,481,443	\$ 5,905,222	\$ 5,814,000




Account Nur	mber	2013 Actuals	2014 Budget	2014 Year End Est.	2015 Recommended	2015 Appropriated
204 204-41000	E-911 Taxes		-			
204-94-41111	1 Sales Tax - 911	5,508,195	5,490,000	5,888,864	5,814,000	5,940,000
Total	Taxes	5,508,195	5,490,000	5,888,864	5,814,000	5,940,000
204-48000	Other Revenue					
204-96-48199	Other Misc	2,843	4,000	3,367	3,300	3,300
Total	Other Revenue	2,843	4,000	3,367	3,300	3,300
204-49000	Interest, Transfers & Loan Proceed	s				
204-95-49111 204-95-49112		2,203 3,261	180 5,350	382 9,128	300 7,000	300 7,000
Total	Interest, Transfers & Loan Pro	5,464	5,530	9,510	7,300	7,300
Total	E-911	5,516,502	5,499,530	5,901,741	5,824,600	5,950,600

204 E-911 204-621 911 Personnel 204-621-51000 Salary and Benefits 204-35-621-51102 Salary - Springfield 911 2,316,507 2,545,614 2,593,254 2,791,9 204-35-621-51103 Salary - Republic 911 195,833 0 0 0 204-35-621-51115 Salary - Springfield Overtime 911 225,661 132,476 200,576 195,2 204-35-621-51105 Salary - Republic Overtime 911 9,158 0 0 0 204-35-621-51201 FICA - Springfield/Greene County 192,941 197,451 212,311 213,3 204-35-621-51202 FICA - Republic 15,682 0 0 0 204-35-621-51212 Deferred Compensation - Republic 11,870 0 0 0 204-35-621-51212 Group Insurance - Springfield/GC 315,904 415,475 338,210 407,3 204-35-621-51301 Worker's Compensation - Springfield 71,335 135,888 71,066 100,0	0 0 0 0 0 0 0 195,229 0 0 0 0 0 0 0 0 0 0 0 0 0 0 0 0 0 0
204-621-51000 Salary and Benefits 204-35-621-51102 Salary - Springfield 911 2,316,507 2,545,614 2,593,254 2,791,9 204-35-621-51103 Salary - Republic 911 195,833 0 0 0 204-35-621-51115 Salary - Springfield Overtime 911 225,661 132,476 200,576 195,2 204-35-621-51116 Salary - Republic Overtime 911 9,158 0 0 204-35-621-51201 FICA - Springfield/Greene County 192,941 197,451 212,311 213,3 204-35-621-51202 FICA - Republic 15,682 0 0 204-35-621-51211 LAGERS - Springfield/Greene County 428,131 454,266 455,979 490,8 204-35-621-51212 Deferred Compensation - Republic 11,870 0 0 204-35-621-51221 Group Insurance - Springfield/GC 315,904 415,475 338,210 407,3 204-35-621-51222 Group Insurance - Republic 35,099 0 0	0 0 0 0 0 0 0 195,229 0 0 0 0 0 0 0 0 0 0 0 0 0 0 0 0 0 0
204-35-621-51102 Salary - Springfield 911 2,316,507 2,545,614 2,593,254 2,791,9 204-35-621-51103 Salary - Republic 911 195,833 0 0 0 204-35-621-51115 Salary - Springfield Overtime 911 225,661 132,476 200,576 195,2 204-35-621-51116 Salary - Republic Overtime 911 9,158 0 0 0 204-35-621-51201 FICA - Springfield/Greene County 192,941 197,451 212,311 213,3 204-35-621-51202 FICA - Republic 15,682 0 0 0 204-35-621-51211 LAGERS - Springfield/Greene County 428,131 454,266 455,979 490,8 204-35-621-51212 Deferred Compensation - Republic 11,870 0 0 0 204-35-621-51221 Group Insurance - Springfield/GC 315,904 415,475 338,210 407,3 204-35-621-51222 Group Insurance - Republic 35,099 0 0 0	0 0 0 0 0 0 0 195,229 0 0 0 0 0 0 0 0 0 0 0 0 0 0 0 0 0 0
204-35-621-51103 Salary - Republic 911 195,833 0 0 204-35-621-51115 Salary - Springfield Overtime 911 225,661 132,476 200,576 195,2 204-35-621-51116 Salary - Republic Overtime 911 9,158 0 0 204-35-621-51201 FICA - Springfield/Greene County 192,941 197,451 212,311 213,3 204-35-621-51202 FICA - Republic 15,682 0 0 204-35-621-51211 LAGERS - Springfield/Greene County 428,131 454,266 455,979 490,8 204-35-621-51212 Deferred Compensation - Republic 11,870 0 0 204-35-621-51221 Group Insurance - Springfield/GC 315,904 415,475 338,210 407,3 204-35-621-51222 Group Insurance - Republic 35,099 0 0	0 0 0 0 0 0 0 195,229 0 0 0 0 0 0 0 0 0 0 0 0 0 0 0 0 0 0
204-35-621-51115 Salary - Springfield Overtime 911 225,661 132,476 200,576 195,2 204-35-621-51116 Salary - Republic Overtime 911 9,158 0 0 204-35-621-51201 FICA - Springfield/Greene County 192,941 197,451 212,311 213,3 204-35-621-51202 FICA - Republic 15,682 0 0 0 204-35-621-51211 LAGERS - Springfield/Greene County 428,131 454,266 455,979 490,8 204-35-621-51212 Deferred Compensation - Republic 11,870 0 0 204-35-621-51221 Group Insurance - Springfield/GC 315,904 415,475 338,210 407,3 204-35-621-51222 Group Insurance - Republic 35,099 0 0	29 195,229 0 0 58 213,358 0 0 32 490,862 0 0 76 407,376 0 0 71 100,071 0 0
204-35-621-51116 Salary - Republic Overtime 911 9,158 0 0 204-35-621-51201 FICA - Springfield/Greene County 192,941 197,451 212,311 213,3 204-35-621-51202 FICA - Republic 15,682 0 0 204-35-621-51211 LAGERS - Springfield/Greene County 428,131 454,266 455,979 490,8 204-35-621-51212 Deferred Compensation - Republic 11,870 0 0 204-35-621-51221 Group Insurance - Springfield/GC 315,904 415,475 338,210 407,3 204-35-621-51222 Group Insurance - Republic 35,099 0 0 0	0 0 58 213,358 0 0 62 490,862 0 0 76 407,376 0 0 71 100,071 0 0
204-35-621-51201 FICA - Springfield/Greene County 192,941 197,451 212,311 213,33 204-35-621-51202 FICA - Republic 15,682 0 0 204-35-621-51211 LAGERS - Springfield/Greene County 428,131 454,266 455,979 490,8 204-35-621-51212 Deferred Compensation - Republic 11,870 0 0 0 204-35-621-51221 Group Insurance - Springfield/GC 315,904 415,475 338,210 407,3 204-35-621-51222 Group Insurance - Republic 35,099 0 0 0	58 213,358 0 0 52 490,862 0 0 76 407,376 0 0 71 100,071 0 0 33 4,198,883
204-35-621-51202 FICA - Republic 15,682 0 0 204-35-621-51211 LAGERS - Springfield/Greene County 428,131 454,266 455,979 490,8 204-35-621-51212 Deferred Compensation - Republic 11,870 0 0 204-35-621-51221 Group Insurance - Springfield/GC 315,904 415,475 338,210 407,3 204-35-621-51222 Group Insurance - Republic 35,099 0 0	0 0 62 490,862 0 0 76 407,376 0 0 71 100,071 0 0
204-35-621-51212 Deferred Compensation - Republic 11,870 0 0 204-35-621-51221 Group Insurance - Springfield/GC 315,904 415,475 338,210 407,3 204-35-621-51222 Group Insurance - Republic 35,099 0 0	0 0 76 407,376 0 0 71 100,071 0 0 33 4,198,883
204-35-621-51221 Group Insurance - Springfield/GC 315,904 415,475 338,210 407,3 204-35-621-51222 Group Insurance - Republic 35,099 0 0	76 407,376 0 0 71 100,071 0 0 33 4,198,883
204-35-621-51222 Group Insurance - Republic 35,099 0 0	0 0 71 100,071 0 0 33 4,198,883
	71 100,071 0 0 33 4,198,883
	33 4,198,883
204-35-621-51302 Worker's Compensation - Republic 922 0 0	
Total Salary and Benefits 3,819,043 3,881,170 3,871,396 4,198,8	4,198,883
Total 911 Personnel 3,819,043 3,881,170 3,871,396 4,198,8	
204-622 911 Operations	
204-622-51000 Salary and Benefits	
204-35-622-51503 Uniform Allowance - 911 5,333 8,350 7,497 8,3	8,350
Total Salary and Benefits 5,333 8,350 7,497 8,3	8,350
204-622-52000 Contractual	
204-35-622-52211 General Liability - 911 11,534 6,500 22,794 49,0	00 49,000
204-35-622-52221 Utilities - 911 60,842 65,000 50,948 55,0	
204-35-622-5225 Telephone - 911 1,377 0 1,548 1,5 204-35-622-52257 Legal Counsel - 911 645 5,000 150 5,0	
204-35-622-52263 Professional Services - 911 2,230 1,000 1,577 3,0	
204-35-622-52272 Spfd Allocated Overhead - 911 39,754 79,500 39,750 119,2	52 119,262
Total Contractual 116,382 157,000 116,767 232,7	32 232,762
204-622-53000 Training and Meetings	
204-35-622-53301 Training & Meetings - 911 17,428 20,000 32,070 25,0	00 25,000
204-35-622-53306 Dues & Subscriptions - 911 594 1,000 1,063 1,5	00 1,500
Total Training and Meetings 18,022 21,000 33,133 26,5	26,500
204-622-54000 Maintenance	
204-35-622-54401 Misc Equipment Maintenance - 911 32,969 41,400 1,156 60,6	00 60,600
204-35-622-54402 Network Line - 911 198,537 217,075 188,373 206,7	
204-35-622-54403 Equipment Lease - 911 22,938 17,464 12,310 16,2	
204-35-622-54404 CAD System Maintenance - 911 102,114 104,400 105,664 104,4 204-35-622-54405 CAD Dedicated Phone Line (MULES) - \(\) 0 2,500 0 1,0	
204-35-622-54406 Building Maintenance - 911 8,785 17,000 16,314 20,0	
Total Maintenance 365,343 399,839 323,817 409,0	30 409,030
204-622-55000 Supplies	
204-35-622-55501 Office Supplies - 911 21,279 20,000 20,589 20,0	00 20.000
	00 500
Total Supplies 21,508 20,500 20,847 20,5	20,500
204-622-57000 Other	
204-35-622-57705 Language Line Interpreter - 911 812 1,000 786 1,2 204-35-622-57799 Other Expense - 911 0 0 100	00 1,200 0 0
Total Other 812 1,000 886 1,2	1,200
Total 911 Operations 527,400 607,689 502,947 698,3	12 698,342 180

Account Nun	nber	2013 Actuals	2014 Budget	2014 Year End Est.	2015 Recommended	2015 Appropriated
204-623	911 Equipment					
204-623-5600	0 Capital and Equipment					
204-35-623-56 204-35-623-56 204-35-623-56	6612 Computer Equipment - 911	0 0 226,400	500 9,000 254,400	0 0 850,839	500 9,000 0	500 9,000 0
Total	Capital and Equipment	226,400	263,900	850,839	9,500	9,500
204-623-5700	0 Other					
204-35-623-5 204-35-623-5	· · · · · · · · · · · · · · · · · · ·	572,417 336,183	680,040 0	680,040 0	679,200 0	679,200 0
Total	Other	908,600	680,040	680,040	679,200	679,200
Total	911 Equipment	1,135,000	943,940	1,530,879	688,700	688,700
204-921	Unapprop. Contingency					
204-921-5900	0 Transfers					
204-35-921-59	9999 Unappropriated Contingency - 911	0	66,731	0	228,075	228,075
Total	Transfers	0	66,731	0	228,075	228,075
Total	Unapprop. Contingency	0	66,731	0	228,075	228,075
Total	E-911	5,481,443	5,499,530	5,905,222	5,814,000	5,814,000



Sewer District Fund -205



Sewer District Fund

Program Description

Greene County, Missouri provides assistance to the citizens of Greene County for the extension of sanitary sewer services to unincorporated areas of the County. The process to extend sanitary services to property owners begins with the formation of a sewer district. Once the district is formed, several steps remain before it is possible for a property owner in the sewer district to connect to the sanitary sewer system.

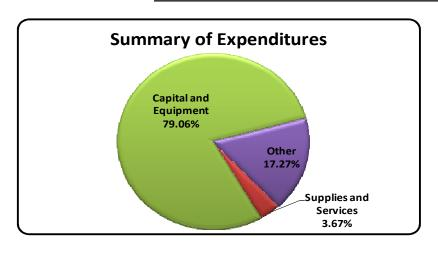
A sewer district is a corporate body and a political subdivision of the State. The County Commission

serves as the governing body. The area in a sewer district includes the lots, tracts or parcels of ground which are contained in a natural drainage area which may be conveniently served by a sewer. Once the sewer district is formed, the County provides for the construction of the sewer main(s) and finances the cost of the sewer district by issuing a tax lien on each property within the district in the form of a special tax bill.

Budget Highlights

• Construction expenses for 2 sewer districts


				2015 Budget		
	<u>—</u> '	Totaalo		otimato	'	Daagot
Salary and Benefits	\$	-	\$	-	\$	-
Supplies and Services:						
Contractual		5,885 10,655		10,655		10,000
Training and Meetings		-	-			-
Maintenance		-		-		-
Supplies		-		-		-
Total Supplies and Services:		5,885		10,655		10,000
Capital and Equipment		173,795		851,640		215,500
Other		540		65,048		47,082
Grants						
TOTAL	\$	180,220	\$	927,343	\$	272,582



Account Number	2013 Actuals	2014 Budget	2014 Year End Est.	2015 Recommended	2015 Appropriated
205 Sewer District					
205-41000 Taxes					
205-94-41411 Plainview East Receipts	0	12,579	26,308	12,579	12,579
205-94-41412 Oak Knolls West Receipts	0	18,348	50,869	12,982	12,982
205-94-41413 Suburban Heights Receipts	0	9,127	15,613	7,368	7,368
205-94-41414 Southwest Village Receipts	0	24,560	52,662	20,723	20,723
205-94-41415 Glendale Terrace East Receipts	0	26,698	0	0	0
205-94-41416 Newport Ridgecrest Receipts	0	31,748	93,354	23,859	23,859
Total Taxes	0	123,060	238,806	77,511	77,511
205-48000 Other Revenue					
205-96-48198 Collection Repayment - Suburba	6,287	0	0	0	0
205-96-48199 Other Misc	0	0	342,559	0	0
Total Other Revenue	6,287	0	342,559	0	0
205-49000 Interest, Transfers & Loan Procee	ds				
205-93-49711 Sewer Loan Proceeds	0	976,000	196,044	1,251,886	1,251,886
Total Interest, Transfers & Loan Pro	0	976,000	196,044	1,251,886	1,251,886
Total Sewer District	6,287	1,099,060	777,409	1,329,397	1,329,397

Account Number	2013 Actuals	2014 Budget	2014 Year End Est.	2015 Recommended	2015 Appropriated
205 Sewer District 205-631 Sewer - Operations					
205-631-52000 Contractual					
205-98-631-52257 Legal Counsel - Sewer	5,885	10,000	10,655	10,000	10,000
Total Contractual	5,885	10,000	10,655	10,000	10,000
205-631-56000 Capital and Equipment					
205-98-631-56641 Construction - Sewer 205-98-631-56642 Design Expense - Sewer	164,018 9,777	886,562 1,000	847,028 4,612	210,500 5,000	210,500 5,000
Total Capital and Equipment	173,795	887,562	851,640	215,500	215,500
205-631-57000 Other					
205-82-631-57792 Southwest Village Sewer Payment	0	37,967	65,048	20,723	20,723
205-82-631-57793 Glendale Terrace East Sewer Payment	0	26,698	0	0	0
205-82-631-57794 Newport Ridgecrest Sewer Payment	0	31,748	0	23,859	23,859
205-98-631-57793 Collection Cost - Sewer	507	2,500	0	2,500	2,500
205-98-631-57799 Miscellaneous - Sewer	33	0	0	0	0
Total Other	540	98,913	65,048	47,082	47,082
Total Sewer - Operations	180,220	996,475	927,343	272,582	272,582
Total Sewer District	180,220	996,475	927,343	272,582	272,582

Law Enforcement Sales Tax I Fund -206



Account Nui	mber	2013 Actuals	2014 Budget	2014 Year End Est.	2015 Recommended	2015 Appropriated
206 206-41000	Law Enforcement Sales Tax I Taxes					
206-94-4111	1 LEST Sales Tax	11,553,046	11,500,000	12,379,914	12,168,000	12,500,000
Total	Taxes	11,553,046	11,500,000	12,379,914	12,168,000	12,500,000
206-46000	State Revenue					
206-92-4622	1 Grant Receipts - LEST I	46,423	10,498	83,516	95,275	94,265
Total	State Revenue	46,423	10,498	83,516	95,275	94,265
206-48000	Other Revenue					
206-96-48199	Other Misc	8,002	0	0	0	0
Total	Other Revenue	8,002	0	0	0	0
206-49000	Interest, Transfers & Loan Proceed	ls				
206-95-49112 206-96-4910		23 1,538,768	0 1,535,604	0 323,286	0 1,865,085	0 1,245,685
Total	Interest, Transfers & Loan Pro	1,538,791	1,535,604	323,286	1,865,085	1,245,685
Total	Law Enforcement Sales Tax I	13,146,262	13,046,102	12,786,716	14,128,360	13,839,950

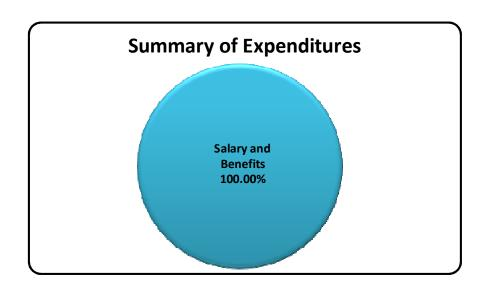
Juvenile LEST I

Program Description

The demand for juvenile services has increased significantly over past years. Greene County is struggling to keep pace with the needs of county residents. In 1998, one deputy juvenile officer and one domestic relations officer were added to the staff. In 1999, staff additions included one probation officer and

another domestic relations officer. In 2000, another deputy juvenile officer was added along with a probation unit supervisor. For 2001, another probation officer and a staff attorney position were added. In 2002, the staff commitment in juvenile service for LEST I was completed.

	2013 Actuals				_		2015 Budget
Salary and Benefits	\$	391,508	\$	393,326	\$ 423,635		
Supplies and Services:							
Contractual		-		-	-		
Training and Meetings		-		-	-		
Maintenance		-		-	-		
Supplies		-		-			
Total Supplies and Services:		-		-	-		
Capital and Equipment		-		-	-		
Other		-		-	-		
Grants		-		-			
TOTAL	\$	391,508	\$	393,326	\$ 423,635		



Juvenile LEST I

Personnel Data

	2013 Budget	2014 Budget	2015 Budget
Attorney II	1	1	1
Supervisor, Probation Unit	1	1	1
Domestic Relations Officer	2	2	2
Deputy Juvenile Officer	2	2	2
Probation Officer	2	2	2
Total	8	8	8

Organization Chart

(See General Fund Juvenile Courts)

Account Numb	ber	2013 Actuals	2014 Budget	2014 Year End Est.	2015 Recommended	2015 Appropriated
206 206-164	Law Enforcement Sales Tax I Juvenile					
206-164-51000						
206-22-164-51	102 Salary - Juvenile, LEST	301,118	308,360	301,190	317,637	324,348
206-22-164-512	201 FICA - Juvenile, LEST	21,421	21,815	21,419	22,777	23,838
206-22-164-512	211 LAGERS - Juvenile, LEST	26,232	23,744	22,551	20,329	21,113
206-22-164-512	221 Group Insurance - Juvenile, LEST	42,737	51,434	48,166	54,321	54,336
Total	Salary and Benefits	391,508	405,353	393,326	415,064	423,635
Total	Juvenile	391,508	405,353	393,326	415,064	423,635

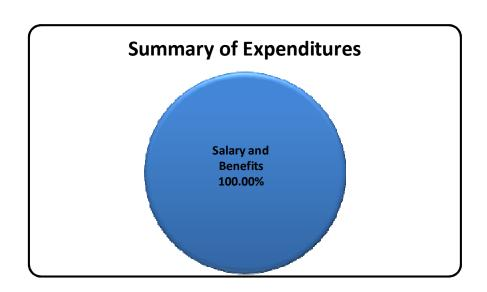
Prosecuting Attorney LEST I

Program Description

The Prosecuting Attorney (PA) added two assistant prosecuting attorneys (APA) and one secretary in 1998. In 1999, one additional APA was added. The passage of the 1997 Law Enforcement Sales Tax resulted in at

least 70 additional law enforcement officers in Greene County. This significantly increased the workload in the Prosecuting Attorney's Office. The additional staff assists in timely dispositions of cases.

	 2013 2014 Actuals Estimate E		_		2015 Budget	
Salary and Benefits	\$ 304,801	\$	324,283	\$	369,116	
Supplies and Services:						
Contractual	-		-		-	
Training and Meetings	-		-	-		
Maintenance	-		-		-	
Supplies	 -		-			
Total Supplies and Services:	-		-		-	
Capital and Equipment	-		-		-	
Other	-		-		-	
Grants	-		-		-	
TOTAL	\$ 304,801	\$	324,283	\$	369,116	



Prosecuting Attorney LEST I

Personnel Data

	2013 Budget	2014 Budget	2015 Budget
Assistant Prosecuting Attorney	5	5	5
Secretary	2	2	2
Total	7	7	7

Organization Chart

(See General Fund Prosecuting Attorney)

Account Numbe	er	2013 Actuals	2014 Budget	2014 Year End Est.	2015 Recommended	2015 Appropriated
206-184	Prosecuting Attorney					_
206-184-51000	Salary and Benefits					
206-23-184-5110	2 Salary - Prosecuting Atty, LEST	239,204	284,586	255,016	290,139	271,182
206-23-184-5120	01 FICA - Prosecuting Atty, LEST	17,758	20,867	19,384	22,037	22,940
206-23-184-5121	11 LAGERS - Prosecuting Atty, LEST	16,142	21,913	14,378	18,106	19,284
206-23-184-5122	21 Group Insurance - Prosecuting Atty, LES	31,477	46,015	35,016	48,237	55,247
206-23-184-5130	01 Worker's Compensation - PA, LEST	220	473	489	463	463
Total	Salary and Benefits	304,801	373,854	324,283	378,982	369,116
Total	Prosecuting Attorney	304,801	373,854	324,283	378,982	369,116

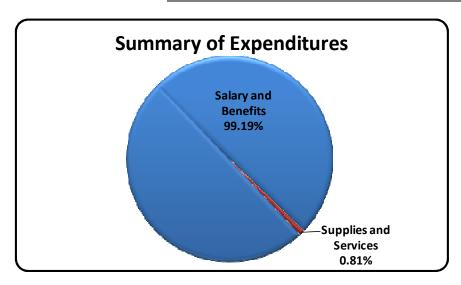
Sheriff LEST I

Program Description

The Sheriff office added three traffic safety officers and fully equipped patrol vehicles in 1998. The additional officers provide traffic enforcement in highly traveled areas of the county. The officers devote their efforts to speed enforcement, safety belt use, and DWI

enforcement. In 1999, the Sheriff added one detective, one drug enforcement officer and a training clerk. These additional staff provide resources in areas that have experienced rapid growth in the last few years.

	2013 Actuals		2014 Estimate		2015 Budget	
						<u> </u>
Salary and Benefits	\$	556,531	\$	581,335	\$	620,073
Supplies and Services:						
Contractual		5,081		4,675		5,041
Training and Meetings		-		-		-
Maintenance		-		-		-
Supplies		-		-		_
Total Supplies and Services:		5,081		4,675		5,041
Capital and Equipment		-		-		-
Other		-		-		-
Grants		-		-		-
TOTAL	\$	561,612	\$	586,010	\$	625,114



Sheriff LEST I

Personnel Data

	2013 Budget	2014 Budget	2015 Budget
Sergeant	3	3	3
Corporal	1	1	1
Executive Assistant to Sheriff	1	1	1
Deputy	6	6	6
Clerk	1	1	1
Total	12	12	12

Organization Chart

(See General Fund Sheriff)

Account Number	er	2013 Actuals	2014 Budget	2014 Year End Est.	2015 Recommended	2015 Appropriated
206-204	Sheriff		<u> </u>			
206-204-51000	Salary and Benefits					
206-31-204-5110	02 Salary - Sheriff, LEST	381,105	387,608	386,033	401,544	416,560
206-31-204-511	15 Salary - Sheriff Grant OT, LEST	17,590	0	20,507	19,440	19,440
206-31-204-511	17 Salary - Sheriff Holiday Pay, LEST	11,298	10,000	10,581	10,300	10,300
206-31-204-511	19 Salary - DSSSF	9,606	9,628	10,582	11,960	11,362
206-31-204-5120	01 FICA - Sheriff, LEST	31,029	29,177	32,025	32,406	33,509
206-31-204-512	11 LAGERS - Sheriff, LEST	34,973	33,754	36,211	32,590	33,212
206-31-204-5122	21 Group Insurance - Sheriff, LEST	62,562	78,471	75,342	84,110	84,096
206-31-204-5130	01 Worker's Compensation - Sheriff, LEST	8,368	8,540	10,054	11,594	11,594
Total	Salary and Benefits	556,531	557,178	581,335	603,944	620,073
206-204-52000	Contractual					
206-31-204-5222	26 Mobile Communication - LEST	5,081	4,921	4,675	3,768	5,041
Total	Contractual	5,081	4,921	4,675	3,768	5,041
Total	Sheriff	561,612	562,099	586,010	607,712	625,114

Jail LEST I

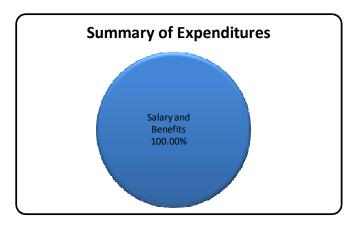
Program Description

In 1999, Greene County began construction on a county municipal jail, which was completed in 2001. The project involved the demolition of the oldest portion of the jail constructed in 1936, construction

of the three story tower and renovation of the existing five story tower. The Justice Center was designed for an inmate capacity of 512 and office space for the patrol division, detectives, warrant and fugitive divisions and evidence storage.

Summary of Expenditures

	2013 Actuals	2014 Estimate	2015 Budget
Salary and Benefits	\$ 2,858,386	\$ 2,926,927	\$ 3,346,606
Supplies and Services:			
Contractual	-	-	-
Training and Meetings	-	-	-
Maintenance	-	-	-
Supplies	_	-	-
Total Supplies and Services:	-	-	-
Capital and Equipment	-	-	-
Other	-	-	-
Grants	_	-	
TOTAL	\$ 2,858,386	\$ 2,926,927	\$ 3,346,606



Personnel Data

	2013	2014	2015
	Budget	Budget	Budget
Correctional Officer	82	82	82
Total	82	82	82

Organization Chart

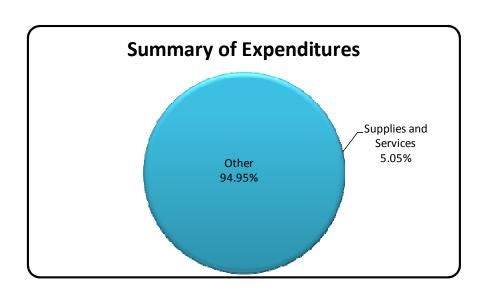
Account Number	er	2013 Actuals	2014 Budget	2014 Year End Est.	2015 Recommended	2015 Appropriated
206-205	Jail					
206-205-51000	Salary and Benefits					
206-32-205-5110	02 Salary - Jail, LEST	1,974,464	2,329,662	2,052,525	2,321,112	2,206,416
206-32-205-5111	11 Salary - Jail Part-Time, LEST	0	0	0	14,520	14,520
206-32-205-5111	15 Salary - Jail Grant Overtime, LEST	29,815	0	37,210	50,000	50,000
206-32-205-5111	17 Salary - Jail Holiday Pay, LEST	97,885	106,500	94,110	109,695	112,986
206-32-205-5111	19 Salary - DSSSF	334	870	1,437	1,196	1,794
206-32-205-5120	01 FICA - Jail, LEST	157,885	175,374	163,903	187,398	196,104
206-32-205-5121	11 LAGERS - Jail, LEST	177,680	182,204	140,253	166,158	168,523
206-32-205-5122	21 Group Insurance - Jail, LEST	362,382	500,530	379,616	532,261	528,986
206-32-205-5130	01 Worker's Compensation - Jail, LEST	57,941	57,943	57,873	67,277	67,277
Total	Salary and Benefits	2,858,386	3,353,083	2,926,927	3,449,617	3,346,606
Total	Jail	2,858,386	3,353,083	2,926,927	3,449,617	3,346,606

LEST I Municipality Distributions and Other


Program Description

NO DESCRIPTION.


	2013 Actuals	2014 Estimate	2015 Budget
Salary and Benefits	\$ -	\$ -	\$ -
Supplies and Services:			
Contractual	12,385	12,883	18,341
Training and Meetings	-	-	-
Maintenance	269,663	298,184	440,100
Supplies		-	
Total Supplies and Services:	282,048	311,067	458,441
Capital and Equipment	-	-	-
Other	7,829,139	8,245,103	8,617,038
Grants		-	
TOTAL	\$ 8,111,187	\$ 8,556,170	\$ 9,075,479



Account Number	2013 Actuals	2014 Budget	2014 Year End Est.	2015 Recommended	2015 Appropriated
206-532 Municipal Distributions		-			
206-532-57000 Other					
206-33-532-57781 Ash Grove - LEST 206-33-532-57782 Battlefield - LEST 206-33-532-57784 Republic - LEST 206-33-532-57786 Springfield - LEST 206-33-532-57787 Strafford - LEST 206-33-532-57788 Walnut Grove - LEST 206-33-532-57789 Willard - LEST	19,467 16,644 20,763 294,174 6,665,526 60,406 12,504 41,680	19,741 16,644 21,056 298,314 6,665,400 61,256 12,505 42,267	21,335 16,644 21,393 306,393 7,055,629 59,276 12,505 42,103	20,701 16,644 22,080 312,824 7,052,572 64,235 12,505 44,323	21,702 16,644 23,148 327,957 7,245,000 67,343 12,505 46,467
Total Other	7,131,164	7,137,183	7,535,278	7,545,884	7,760,766
Total Municipal Distributions	7,131,164	7,137,183	7,535,278	7,545,884	7,760,766
206-535 Other					
206-535-52000 Contractual					
206-33-535-52211 Liability Insurance - LEST	12,385	22,437	12,883	13,300	13,300
Total Contractual	12,385	22,437	12,883	13,300	13,300
206-535-54000 Maintenance					
206-33-535-54404 Communication System Maint - LEST	269,663	475,568	298,184	535,750	440,100
Total Maintenance	269,663	475,568	298,184	535,750	440,100
206-535-57000 Other					
206-33-535-57792 Interest Comm.System - LEST 206-33-535-57793 Trustee Expense - LEST 206-83-535-57791 Principal Comm.System - LEST	50,475 2,500 645,000	44,025 2,500 670,000	37,325 2,500 670,000	15,313 2,500 843,500	15,313 2,500 843,500
Total Other	697,975	716,525	709,825	861,313	861,313
206-535-99000 New Account					
206-83-535-99998 New Account Number Request -	0	0	0	320,738	0
Total New Account	0	0	0	320,738	0
Total Other	980,023	1,214,530	1,020,892	1,731,101	1,314,713
Total Law Enforcement Sales Tax I	12,227,494	13,046,102	12,786,716	14,128,360	13,839,950



Parks Sales Tax Fund -207



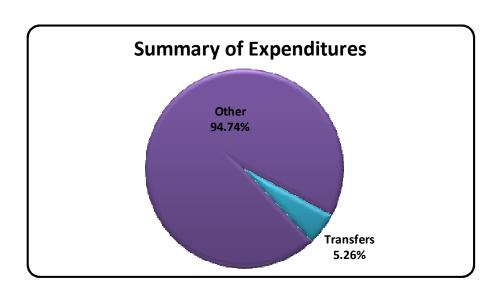
Account Nun	nber	2013 Actuals	2014 Budget	2014 Year End Est.	2015 Recommended	2015 Appropriated
207 207-41000	Park Sales Tax Taxes					
207-94-41111 207-94-41112 207-94-41113	2 Park Fund Sales Tax II	5,510,736 5,506,026 503	5,520,000 5,520,000 0	5,898,558 5,907,098 0	5,890,000 5,890,000 0	5,950,000 5,960,000 0
Total	Taxes	11,017,265	11,040,000	11,805,656	11,780,000	11,910,000
207-48000	Other Revenue					
207-96-48199	Park Tax II-Other	54,565	22,500	56,681	27,865	27,865
Total	Other Revenue	54,565	22,500	56,681	27,865	27,865
207-49000	Interest, Transfers & Loan Proceed	ls				
207-95-49111 207-95-49112		0 0	0	0 0	50 1,000	50 1,000
Total	Interest, Transfers & Loan Pro	0	0	0	1,050	1,050
Total	Park Sales Tax	11,071,830	11,062,500	11,862,337	11,808,915	11,938,915

Parks Municipality Distributions and Transfers

Program Description

NO DESCRIPTION.

_		2013 Actuals	-	2014 timate		2015 udget
Salary and Benefits	\$	-	\$	-	\$	-
Supplies and Services:						
Contractual	\$	-	\$	-	\$	-
Training and Meetings	\$	-	\$	-	\$	-
Maintenance	\$	-	\$	-	\$	-
Supplies	\$	-	\$	-	\$	-
Total Supplies and Services:		-		-		-
Capital and Equipment	\$	-	\$	-	\$	-
Other	\$1	0,373,503	\$10,	,972,453	\$11,	283,707
Transfers	\$	623,734	\$	626,547	\$	626,293
Grants	\$	-	\$	-	\$	
TOTAL	\$1	0,373,503	\$10,	,972,453	\$11,	283,707



Account Number	er	2013 Actuals	2014 Budget	2014 Year End Est.	2015 Recommended	2015 Appropriated
207	Park Sales Tax		•			
207-533	Parks I					
207-533-57000	Other					
207-74-533-5778	31 Ash Grove - Park Tax	29,687	29,808	31,294	31,806	32,130
207-74-533-5778	32 Battlefield - Park Tax	111,600	112,056	117,644	115,608	120,785
207-74-533-5778	33 Fair Grove - Park Tax	28,037	28,152	29,556	30,039	30,345
207-74-533-5778	34 Republic - Park Tax	294,668	295,872	310,626	315,704	318,920
207-74-533-5778	B5 Rogersville - Park Tax	5,498	5,520	5,795	5,890	5,950
207-74-533-5778	36 Springfield - Park Tax	2,562,657	2,572,845	2,734,889	2,792,551	2,822,327
207-74-533-5778	37 Strafford - Park Tax	47,279	47,472	49,839	50,654	51,170
207-74-533-5778	88 Walnut Grove - Park Tax	13,194	13,248	13,909	14,136	14,280
207-74-533-5778	39 Willard - Park Tax	105,553	105,984	111,269	113,088	114,240
207-74-533-5779	91 Springfield/Greene Co Park Tax	1,675,648	1,682,496	1,766,397	1,795,272	1,813,560
Total	Other	4,873,821	4,893,453	5,171,218	5,264,748	5,323,707
Total	Parks I	4,873,821	4,893,453	5,171,218	5,264,748	5,323,707
207-534	Parks II					
207-534-57000	Other					
207-74-534-5778	31 Ash Grove - Park Tax II	29,698	29,808	31,327	31,806	32,184
207-74-534-5778	32 Battlefield - Park Tax II	111,644	112,056	117,765	119,567	120,988
207-74-534-5778	33 Fair Grove - Park Tax II	28,048	28,152	29,586	30,039	30,396
207-74-534-5778	34 Republic - Park Tax II	294,783	295,872	310,946	315,704	319,456
207-74-534-5778	B5 Rogersville - Park Tax II	5,500	5,520	5,801	5,890	5,960
207-74-534-5778	36 Springfield - Park Tax II	3,187,616	3,199,392	3,362,396	3,413,844	3,454,416
207-74-534-5778	37 Strafford - Park Tax II	47,297	47,472	49,891	50,654	51,256
207-74-534-5778	38 Walnut Grove - Park Tax II	13,199	13,248	13,923	14,136	14,304
207-74-534-5778	39 Willard - Park Tax II	105,594	105,984	111,384	113,088	114,432
207-74-534-5779	91 Springfield/Greene Co Park Tax II	1,676,303	1,682,496	1,768,216	1,795,272	1,816,608
Total	Other	5,499,682	5,520,000	5,801,235	5,890,000	5,960,000
Total	Parks II	5,499,682	5,520,000	5,801,235	5,890,000	5,960,000

Environmental-Parks

Program Description

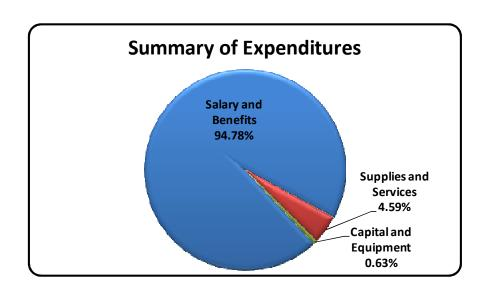
The Environmental section of Resource Management administers the County's stormwater, sinkhole, erosion and sediment control, floodplain and on-site wastewater system regulations. This section reviews proposed development plans and plats for compliance with environmental regulations, performs field inspections

and provides information to developers, consultants and the public regarding environmental issues.

Budget Highlights

 Partial expenses moved to General Fund (Fund 101)

	2013		_	2014		2015	
		Actuals		Estimate		Budget	
Salary and Benefits	\$	290,704	\$	281,184	\$	225,754	
Supplies and Services:							
Contractual		6,280		3,730		1,440	
Training and Meetings		4,807		7,559		4,500	
Maintenance		-		-		-	
Supplies		1,200		2,935		5,000	
Total Supplies and Services:		12,287		14,224		10,940	
Capital and Equipment		750		100		1,500	
Other		-		-		-	
Grants		-				-	
TOTAL	\$	303,741	\$	295,508	\$	238,194	



Environmental Parks


Personnel Data

	2013 Budget	2014 Budget	2015 Budget
County Administrator	0.25	0	0
Assistant Stormwater Engineer	0.5	0.5	0.5
Environmental Engineer/Planner	1	2	2
Water Quality Specialist	1	1	1
Geologist	1	0	0
Total	3.75	3.5	3.5


Organization Chart

(See General Fund Resource Management)

Account Number	er	2013 Actuals	2014 Budget	2014 Year End Est.	2015 Recommended	2015 Appropriated
207-651	Parks - Personnel	7.0000.0				
207-651-51000	Salary and Benefits					
207-72-651-5110 207-72-651-5120 207-72-651-512 207-72-651-512	02 Salary - Env. Parks 03 Salary - GIS 01 FICA - Env. Parks 11 LAGERS - Env. Parks 21 Group Insurance - Env. Parks 01 Worker's Compensation - Env. Parks	176,570 45,219 16,436 19,961 27,225 5,293	150,156 45,219 14,787 12,957 27,338 5,384	170,907 45,583 16,384 15,465 27,840 5,005	151,975 11,643 12,389 10,472 26,174 5,784	157,915 12,120 12,880 10,882 26,173 5,784
Total	Salary and Benefits	290,704	255,841	281,184	218,437	225,754
207-651-52000 207-72-651-5222	Contractual 26 Mobile Communication - Parks	1,084	1,164	1,080	1,080	1,440
Total	Contractual	1,084	1,164	1,080	1,080	1,440
Total	Parks - Personnel	291,788	257,005	282,264	219,517	227,194
207-652	Parks - Operations					
207-652-52000 207-73-652-5225	Contractual 53 Engineering/Consulting - Env. Parks	5,196	5,000	2,650	0	0
Total	Contractual	5,196	5,000	2,650	0	0
207-73-652-5330	Training and Meetings Training & Meetings - Env. Parks Subscriptions - Env. Parks Vehicle Expense - Env. Parks	799 345 3,663	2,500 1,800 4,500	707 3,095 3,757	2,500 2,000 0	2,500 2,000 0
Total	Training and Meetings	4,807	8,800	7,559	4,500	4,500
207-73-652-5559	Supplies 01 Office Supplies - Env. Parks 95 Safety Supplies - Env. Parks 99 Construction Supplies - Env. Parks	1,185 0 15	1,500 500 7,000	843 0 2,092	0 0 5,000	0 0 5,000
Total	Supplies	1,200	9,000	2,935	5,000	5,000
Total	Parks - Operations	11,203	22,800	13,144	9,500	9,500
207-653	Parks - Capital					
207-653-56000	Capital and Equipment					
	11 Office Furniture & Equip Env. Parks 12 Computer Equipment - Env. Parks	750 0	1,500 500	0 100	1,000 500	1,000 500
Total	Capital and Equipment	750	2,000	100	1,500	1,500
Total	Parks - Capital	750	2,000	100	1,500	1,500
207-911	Transfers					
207-911-59000	Transfers					
207-73-911-5990	01 Transfer to Bond Fund	623,734	626,547	626,547	626,293	626,293
Total	Transfers	623,734	626,547	626,547	626,293	626,293
Total	Transfers	623,734	626,547	626,547	626,293	626,293
Total	Park Sales Tax	11,300,978	11,321,805	11,894,508	12,011,558	12,148,194



Law Enforcement Sales Tax II Fund -216



Account Nu	mber	2013 Actuals	2014 Budget	2014 Year End Est.	2015 Recommended	2015 Appropriated
216 216-41000	Law Enforcement Sales Tax II Taxes					
216-94-4111	1 LEST II Sales Tax	5,776,523	5,750,000	5,758,644	6,084,000	6,250,000
Total	Taxes	5,776,523	5,750,000	5,758,644	6,084,000	6,250,000
216-46000	State Revenue					
216-92-4622	1 Grant Receipts - LEST II	57,515	10,500	100,000	131,237	131,237
Total	State Revenue	57,515	10,500	100,000	131,237	131,237
216-48000	Other Revenue					
216-96-4819	9 Other Misc - LEST II	405	0	0	0	0
Total	Other Revenue	405	0	0	0	0
216-49000	Interest, Transfers & Loan Proceed	ls				
216-95-4911 216-95-4911		1,317 0	240 0	450 3,399	300 4,000	300 4,000
Total	Interest, Transfers & Loan Pro	1,317	240	3,849	4,300	4,300
Total	Law Enforcement Sales Tax II	5,835,760	5,760,740	5,862,493	6,219,537	6,385,537

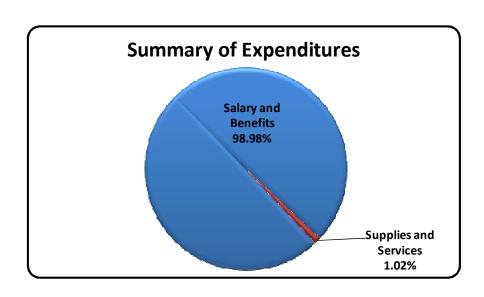
Juvenile LEST II

Program Description

The demand for juvenile services has increased significantly over past years. Greene County is struggling to keep pace with the needs of county residents. The 2012 Law Enforcement Sales Tax

provided funding for 13 additional staff members. These originally were staffed as seven deputy juvenile officers, three secretaries, two probation officers, and one attorney.

_	2013 2014 Actuals Estimate		2015 Budget		
Salary and Benefits	\$	311,425	\$ 392,969	\$	583,321
Supplies and Services:					
Contractual		-	-		-
Training and Meetings		26	-		-
Maintenance		559	-		-
Supplies		-	-		6,026
Total Supplies and Services:		585	-		6,026
Capital and Equipment		5,263	_		-
Other		-	-		-
Grants		-	-		-
TOTAL	\$	317,273	\$ 392,969	\$	589,347



Juvenile LEST II

Personnel Data

	2013	2014	2015
	Budget	Budget	Budget
Attorney II	1	1	1
Supervisor, Juvenile Officer	0	0	1
Director of Community Based Services	0	0	1
Deputy Juvenile Officer	7	6	3
Clinical Coordinator	0	0	1
Probation Officer	2	3	3
Secretary	3	3	2
Total	13	13	12

Organization Chart

See Juvenile Courts

Account Number		2013 Actuals	2014 Budget	2014 Year End Est.	2015 Recommended	2015 Appropriated
	v Enforcement Sales Tax II enile		<u> </u>			
216-164-51000 Sala	ry and Benefits					
216-22-164-51221 Gro	•	245,956 18,383 13,805 33,183 98	420,394 31,466 29,860 79,239 600	299,338 22,184 20,416 51,011 20	387,754 28,898 24,817 70,431 0	445,961 33,344 26,989 77,027
Total Salary	and Benefits	311,425	561,559	392,969	511,900	583,321
	tractual bile Communication Juv - LEST II	0	1,854	0	0	0
Total Contra	actual	0	1,854	0	0	0
216-164-53000 Trair	ning and Meetings					
216-22-164-53301 Tra	ining & Meetings, Juv - LEST II	26	1,339	0	0	0
Total Trainin	ng and Meetings	26	1,339	0	0	0
216-164-55000 Supp	olies					
	ice Supplies-Juvenile LEST II ner Supplies, Juv - LEST II	559 0	0 6,026	0 0	0 6,026	0 6,026
Total Supplie	es	559	6,026	0	6,026	6,026
216-164-56000 Capi	ital and Equipment					
216-22-164-56611 Cap	pital - Juvenile - LEST II	5,263	0	0	0	0
Total Capita	l and Equipment	5,263	0	0	0	0
Total Juveni	ile	317,273	570,778	392,969	517,926	589,347

Prosecuting Attorney LEST II

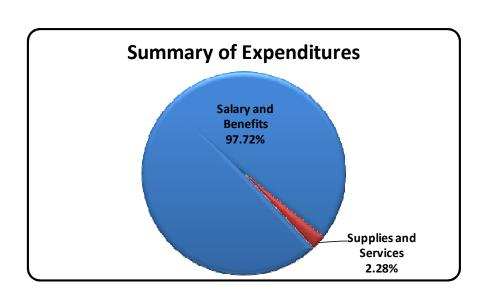
Program Description

The 2012 Law Enforcement Sales Tax provided funding for 13 additional staff for the Prosecuting Attorney's Office. These positions consisted of seven assistant prosecuting attorneys, one paralegal/investigator, two victim/witness advocates, and three secretaries. The

passage of the Law Enforcement Sales Tax II resulted in at least 24 additional law enforcement officers in Greene County. This will significantly increase the workload in the PA's office. The additional staff allows for timely disposition of cases.

Summary of Expenditures

	 2013 Actuals	E	2014 Estimate	l	2015 Budget
Salary and Benefits	\$ 591,841	\$	847,168	\$	713,740
Supplies and Services:					
Contractual	16,486		7,608		-
Training and Meetings	11,288		14,112		6,900
Maintenance	-		-		-
Supplies	6,413		4,541		9,747
Total Supplies and Services:	34,187		26,261		16,647
Capital and Equipment	72,930		-		-
Other	-		-		-
Grants	-		-		
TOTAL	\$ 698,958	\$	873,429	\$	730,387



Prosecuting Attorney LEST II

Personnel Data

	2013 Budget	2014 Budget	2015 Budget
Senior Assistant Prosecuting Attorney	0	5	3
Assistant Prosecuting Attorney	7	4	4
Paralegal/Investigator	1	1	1
Victim/Witness Advocate	2	3	2
Secretary	3	5	3
Total	13	18	13

Organization Chart

(See General Fund Prosecuting Attorney)

Account Number	2013 Actuals	2014 Budget	2014 Year End Est.	2015 Recommended	2015 Appropriated
216-184 Prosecuting Attorney					
216-184-51000 Salary and Benefits					
216-23-184-51102 Salary - Prosecuting Atty, LES 216-23-184-51111 Salary - Part-Time PA LEST II 216-23-184-51201 FICA - Prosecuting Atty, LES 216-23-184-51211 LAGERS - Prosecuting Atty, L 216-23-184-51221 Group Insurance - Pros Atty, I 216-23-184-51301 Worker's Compensation - PA,	9,882 T II 36,093 EST II 29,471 LEST II 52,403	681,782 0 51,664 51,956 110,365 849	657,251 0 49,557 45,121 93,893 1,346	711,901 0 53,435 45,249 117,901 1,301	548,627 0 40,974 33,786 89,052 1,301
Total Salary and Benefits	591,841	896,616	847,168	929,787	713,740
216-184-52000 Contractual					
216-23-184-52201 Contract Services - Prosecuto	r LEST II 16,486	0	7,608	0	0
Total Contractual	16,486	0	7,608	0	0
216-184-53000 Training and Meetings					
216-23-184-53301 Training & Meetings, PA - LES 216-23-184-53306 Prof Organiztion Dues-PA LES		11,382 0	11,382 2,730	4,200 2,700	4,200 2,700
Total Training and Meetings	11,288	11,382	14,112	6,900	6,900
216-184-55000 Supplies					
216-23-184-55501 Office Supplies - PA LEST II 216-23-184-55531 Books & Publications - PA LE 216-23-184-55599 Other Supplies, PA - LEST II	3,359 ST II 3,054 0	3,034 0 2,023	2,045 473 2,023	3,034 4,690 2,023	3,034 4,690 2,023
Total Supplies	6,413	5,057	4,541	9,747	9,747
216-184-56000 Capital and Equipment 216-23-184-56611 Capital, PA - LEST II	72,930	0	0	0	0
Total Capital and Equipment	72,930	0	0	0	0
Total Prosecuting Attorney	698,958	913,055	873,429	946,434	730,387

Sheriff LEST II

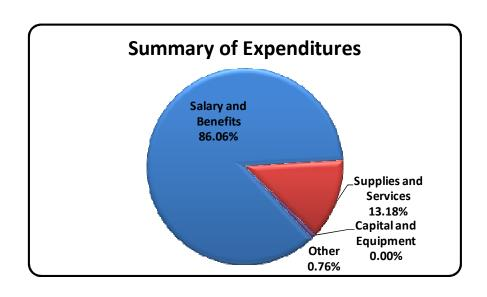
Program Description

The 2012 Law Enforcement Sales Tax provided funding for 20 deputies, six detectives, and seven support staff. The addition of those officers will provide traffic enforcement in highly traveled areas of the County. The

officers will devote their efforts to speed enforcement, safety belt use, and DWI enforcement. These additional staff will provide resources in areas that have experienced rapid growth in the last few years.

Summary of Expenditures

	2013	2014	2015
	Actuals	Estimate	Budget
Salary and Benefits	\$ 1,165,483	\$ 1,606,287	\$ 1,689,398
Supplies and Services:			
Contractual	13,220	16,978	16,263
Training and Meetings	82,371	131,564	229,430
Maintenance	2,694	18,050	5,000
Supplies	6,548	5,836	8,000
Total Supplies and Services:	104,833	172,428	258,693
Capital and Equipment	962,101	12,494	-
Other	6,588	6,973	15,000
Grants		-	
TOTAL	\$ 2,239,005	\$ 1,798,182	\$ 1,963,091



Sheriff LEST II

Personnel Data

	2013	2014	2015
	Budget	Budget	Budget
Deputy	20	20	20
Sergeant	6	6	6
Court Security	0	1	1
Public Relations Coordinator	1	1	1
Payroll/Grants Coordinator	1	1	1
Administrative Assistant/Finance	1	1	1
Clerk	4	4	4
Total	33	34	34

Organization Chart

(See General Fund Sheriff)

Account Number	2013 Actuals	2014 Budget	2014 Year End Est.	2015 Recommended	2015 Appropriated
216-204 Sheriff					
216-204-51000 Salary and Benefits					
216-31-204-51102 Salary - Sheriff, LEST II 216-31-204-51117 Salary - Sheriff Grant OT, LEST II 216-31-204-51119 Salary - Sheriff Holiday Pay, LEST II 216-31-204-51201 FICA - Sheriff, LEST II 216-31-204-51221 Group Insurance - Sheriff, LEST II	743,295 29,054 20,619 12,216 60,018 63,265 122,623	1,060,978 0 15,036 22,675 79,444 86,831 220,608	1,060,072 40,354 27,587 28,607 85,397 97,478 210,472	1,091,401 34,491 15,486 32,890 88,290 84,856 236,548	1,107,364 34,491 15,486 32,890 89,817 83,699 222,596
216-31-204-51301 Worker's Compensation - Sheriff, LEST II 216-31-204-51502 Preemployment/Drug Test-Shf LEST II	21,323 2,376	15,886 1,000	32,515 579	37,114 1,000	37,114 1,000
216-31-204-51503 Uniforms, Sheriff - LEST II	90,694	64,941	23,226	64,941	64,941
Total Salary and Benefits	1,165,483	1,567,399	1,606,287	1,687,017	1,689,398
216-204-52000 Contractual					
216-31-204-52226 Mobile Communication Sheriff - LEST II	13,220	4,028	16,978	16,263	16,263
Total Contractual	13,220	4,028	16,978	16,263	16,263
216-204-53000 Training and Meetings					
216-31-204-53301 Training & Meetings, Sheriff - LEST II 216-31-204-53311 Vehicle Expense, Sheriff - LEST II	7,851 74,520	6,150 223,280	7,192 124,372	6,150 223,280	6,150 223,280
Total Training and Meetings	82,371	229,430	131,564	229,430	229,430
216-204-54000 Maintenance					
216-31-204-54401 Equip Repair/Maint-Sheriff LEST II	2,694	0	18,050	5,000	5,000
Total Maintenance	2,694	0	18,050	5,000	5,000
216-204-55000 Supplies					
216-31-204-55501 Office Supplies - Sheriff LEST II 216-31-204-55599 Other Supplies, Sheriff - LEST II	6,548 0	7,000 0	4,943 893	7,000 1,000	7,000 1,000
Total Supplies	6,548	7,000	5,836	8,000	8,000
216-204-56000 Capital and Equipment					
216-31-204-56611 Capital, Sheriff - LEST II	943,435	0	12,494	0	0
216-31-204-56621 Bldg Improvements Shf - LEST II	18,666	0	0	0	0
Total Capital and Equipment	962,101	0	12,494	0	0
216-204-57000 Other					
216-31-204-57711 Investigative Costs - Sheriff LEST II	6,588	15,000	6,973	15,000	15,000
Total Other	6,588	15,000	6,973	15,000	15,000
Total Sheriff	2,239,005	1,822,857	1,798,182	1,960,710	1,963,091

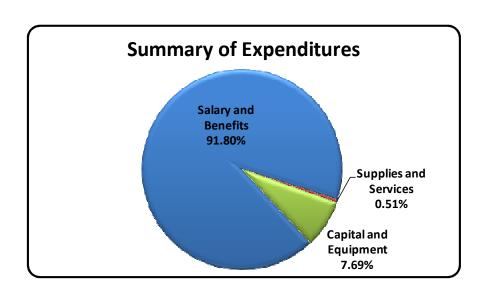
Jail LEST II

Program Description

The 2012 Law Enforcement Sales Tax provided funding for the addition of 40 correctional officers, one registered nurse, and three support staff.

Summary of Expenditures

	2013 Actuals	2014 Estimate	2015 Budget
Salary and Benefits	\$ 1,083,374	\$ 1,811,931	\$ 1,970,425
Supplies and Services:			
Contractual	599	1,465	672
Training and Meetings	3,405	1,552	4,280
Maintenance	1,577	9,440	1,000
Supplies	1,294	5,000	5,000
Total Supplies and Services:	6,875	17,457	10,952
Capital and Equipment	19,320	-	165,000
Other	-	-	-
Grants		-	-
TOTAL	\$ 1,109,569	\$ 1,829,388	\$ 2,146,377



Jail LEST II

Personnel Data

	2013 Budget	2014 Budget	2015 Budget
Lieutenant	0	1	1
Sergeant	0	1	1
Registered Nurse	1	1	1
Corporal	0	5	5
Correctional Officer	40	32	32
Cook	0	1	1
Clerk	3	3	3
Total	44	44	44

Organization Chart

(See General Fund Sheriff)

Account Number	2013 Actuals	2014 Budget	2014 Year End Est.	2015 Recommended	2015 Appropriated
216-205 Jail					
216-205-51000 Salary and Benefits					
216-32-205-51102 Salary - Jail, LEST II	766,062	1,324,399	1,251,759	1,386,563	1,292,373
216-32-205-51111 Salary - Part-Time - Jail LEST II	6,581	38,022	31,272	39,163	40,338
216-32-205-51115 Salary - Jail Grant Overtime, LEST II	15,363	0	28,886	44,000	44,000
216-32-205-51117 Salary - Jail Holiday Pay, LEST II	29,888	32,211	46,222	47,592	47,592
216-32-205-51119 Salary - Jail DSSSF - LEST II	866	2,252	2,273	2,392	1,196
216-32-205-51201 FICA - Jail, LEST II 216-32-205-51211 LAGERS - Jail, LEST II	60,867	102,038	101,819	114,158	107,260
216-32-205-51211 LAGERS - Jall, LEST II 216-32-205-51221 Group Insurance - Jail, LEST II	43,757 109,078	100,816 294,573	79,666 217,761	98,971 288,944	89,594 277,105
216-32-205-51301 Worker's Compensation - Jail, LEST II	27,002	294,573 22,225	34,318	266,944 37,967	37,967
216-32-205-51502 Preemployment/Drug Test-Jail LEST II	784	3,000	3,000	3,000	3,000
216-32-205-51503 Uniforms, Jail - LEST II	23,126	30,000	14,955	30,000	30,000
Total Salary and Benefits	1,083,374	1,949,536	1,811,931	2,092,750	1,970,425
216-205-52000 Contractual					
216-32-205-52226 Mobile Communication Jail LEST II	599	1,272	1,465	1,272	672
Total Contractual	599	1,272	1,465	1,272	672
216-205-53000 Training and Meetings					
216-32-205-53301 Training & Meetings, Jail - LEST II	3,405	4,280	1,552	4,280	4,280
Total Training and Meetings	3,405	4,280	1,552	4,280	4,280
216-205-54000 Maintenance					
216-32-205-54401 Equip Repair/Maint Jail LEST II	1,577	0	9,440	1,000	1,000
Total Maintenance	1,577	0	9,440	1,000	1,000
216-205-55000 Supplies					
216-32-205-55501 Office Supplies - Jail LEST II	1,294	5,000	5,000	5,000	5,000
Total Supplies	1,294	5,000	5,000	5,000	5,000
216-205-56000 Capital and Equipment					
216-32-205-56611 Capital, Jail - LEST II	19,320	4,824	0	5,000	165,000
Total Capital and Equipment	19,320	4,824	0	5,000	165,000
Total Jail	1,109,569	1,964,912	1,829,388	2,109,302	2,146,377

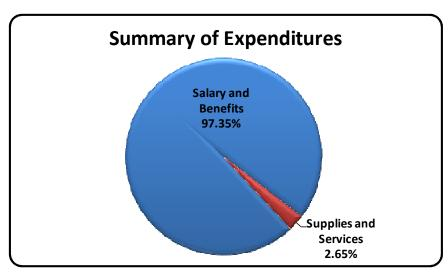
Pretrial LEST II

Program Description

The 2012 Law Enforcement Sales Tax provided funding for two additional Pretrial Officers.

Summary of Expenditures

-	 2013 Actuals	2014 stimate	2015 Budget
Salary and Benefits	\$ 46,790	\$ 79,616	\$ 83,254
Supplies and Services:			
Contractual	715	1,130	1,080
Training and Meetings	73	379	500
Maintenance	-	-	-
Supplies	 686	461	682
Total Supplies and Services:	1,474	1,970	2,262
Capital and Equipment	6,586	-	-
Other	-	-	-
Grants	-	-	-
TOTAL	\$ 54,850	\$ 81,586	\$ 85,516



Personnel Data


	2013 Budget	2014 Budget	2015 Budget
Pretrial Services Officer	2	2	2
Total	2	2	2

Organization Chart


(See General Fund Pretrial Services)

Account Number		2013 Actuals	2014 Budget	2014 Year End Est.	2015 Recommended	2015 Appropriated
216-415 Pretrial			<u> </u>			
216-415-51000 Salary a	and Benefits					
216-25-415-51301 Worke	Pretrial - LEST II	37,933 2,896 574 3,898 1,430 59	55,910 4,250 4,305 13,161 1,156 100	56,358 4,291 4,340 12,746 1,881	57,574 4,390 3,685 13,605 2,156 100	59,103 4,507 3,783 13,605 2,156 100
Total Salary an	d Benefits	46,790	78,882	79,616	81,510	83,254
216-415-52000 Contract 216-25-415-52226 Mobile	tual Communication Pretrial LEST II	715	0	1,130	1,080	1,080
Total Contractu	al	715	0	1,130	1,080	1,080
216-415-53000 Training	and Meetings					
216-25-415-53301 Trainir	ng & Meetings, Pretrial - LEST II	73	500	379	500	500
Total Training a	and Meetings	73	500	379	500	500
216-415-55000 Supplie	S					
	Supplies - Pretrial LEST II Supplies, Pretrial - LEST II	367 319	682 0	461 0	682 0	682 0
Total Supplies		686	682	461	682	682
216-415-56000 Capital 216-25-415-56611 Capital	and Equipment I, Pretrial - LEST II	6,586	0	0	0	0
Total Capital ar	nd Equipment	6,586	0	0	0	0
Total Pretrial		54,850	80,064	81,586	83,772	85,516

Account Numb	er	2013 Actuals	2014 Budget	2014 Year End Est.	2015 Recommended	2015 Appropriated
216-535	Other					T. J. J.
216-535-52000	Contractual					
216-33-535-522 216-33-535-522	,	11,498 0	30,000 0	13,692 0	14,103 0	14,103 800
Total	Contractual	11,498	30,000	13,692	14,103	14,903
216-535-99000 216-33-535-999	New Account 98 New Account Number Request - LEST II	0	0	0	725,188	0
Total	New Account	0	0	0	725,188	0
Total	Other	11,498	30,000	13,692	739,291	14,903
216-911	Transfers					
216-911-59000	Transfers					
216-39-911-599	01 Transfer for RPI Courts Remodel	0	0	0	0	681,000
Total	Transfers	0	0	0	0	681,000
Total	Transfers	0	0	0	0	681,000
Total	Law Enforcement Sales Tax II	4,431,153	5,381,666	4,989,246	6,357,435	6,210,621



Senior Services Fund -208



Senior Services Fund

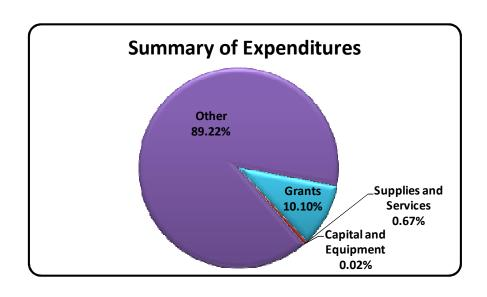
Program Description

The revenue from the Senior Citizens' Services tax is to provide programs, which will improve the health, nutrition, and quality of life of persons aged sixty and older. Many Greene County Seniors especially wanted help so they could stay in their own homes as long as they could safely do so. Using this revenue, the Senior Services Fund Board has addressed a number of issues by making grants to agencies in Greene County that

provide services to seniors. By augmenting the services of agencies that had years of experience in assisting seniors, it was possible to avoid duplicating administrative expenses. This means that nearly all of the tax dollars are spent on increased services, or on altogether new services. The members of the Senior Services Fund Board are pleased to be able to facilitate the delivery of these services to our county's senior citizens.

Summary of Expenditures


	2013 Actuals	2014 Estimate	2015 Budget
Salary and Benefits	\$ -	\$ -	\$ -
Supplies and Services:			
Contractual	6,347	6,338	12,800
Training and Meetings	511	2,442	2,500
Maintenance	-	-	-
Supplies	955	318	1,200
Total Supplies and Services:	7,813	9,098	16,500
Capital and Equipment	-	-	500
Other	2,132,321	2,313,354	2,208,700
Grants	-	-	250,000
TOTAL	\$ 2,140,134	\$ 2,322,452	\$ 2,475,700



Account Num	ber	2013 Actuals	2014 Budget	2014 Year End Est.	2015 Recommended	2015 Appropriated
	Senior Services Fund Taxes		•			
208-94-41101 208-94-41102 208-94-41103 208-94-41105 208-94-41121	Real Property Personal Property Railroad & Utility Payments in Lieu of Tax Financial Inst. Tax	1,831,563 398,814 41,424 696 3,224	1,764,000 380,000 39,000 20 5,300	1,644,636 354,583 38,590 2,815 3,400	1,770,000 380,000 39,000 600 5,300	1,770,000 380,000 39,000 600 5,300
Total	Taxes	2,275,721	2,188,320	2,044,024	2,194,900	2,194,900
208-42000	Collector Commission					
208-96-42131 208-96-42132	Collector Fees Collector Assessment Fee	21,740- 14,442-	21,000- 13,000-	23,597- 12,000-	21,000- 13,000-	21,000- 13,000-
Total	Collector Commission	36,182-	34,000-	35,597-	34,000-	34,000-
208-48000	Other Revenue					
208-96-48199	Other Misc	32,010	0	40,000	40,000	40,000
Total	Other Revenue	32,010	0	40,000	40,000	40,000
208-49000 I	Interest, Transfers & Loan Proceed	S				
208-95-49111 208-95-49112 208-95-49113 208-95-49114	Bank Interest - Senior Fund Interest on Investments Interest on State Tax Interest on Delinquent Tax	3,071 2,431 0 19,077	600 0 680 20,000	300 8,923 0 16,500	300 7,500 0 17,000	300 7,500 0 17,000
Total	Interest, Transfers & Loan Pro	24,579	21,280	25,723	24,800	24,800
Total	Senior Services Fund	2,296,128	2,175,600	2,074,150	2,225,700	2,225,700

Account Number	er	2013 Actuals	2014 Budget	2014 Year End Est.	2015 Recommended	2015 Appropriated
208	Senior Services Fund					
208-661	Senior Board Operations					
208-661-52000	Contractual					
208-55-661-5220	01 Contract Services - Senior Board	4,253	5,000	4,200	5,000	5,000
208-55-661-5221	11 Insurance - Senior Board	2,094	3,000	2,138	3,000	3,000
	25 Telephone - Senior Board	0	600	0	600	600
	28 Website - Senior Board	0	1,000	0	1,000	1,000
	57 Legal Counsel - Senior Board	0	2,000	0	2,000	2,000
208-55-661-5226	65 Rent - Senior Board	0	1,200	0	1,200	1,200
Total	Contractual	6,347	12,800	6,338	12,800	12,800
208-661-53000	Training and Meetings					
208-55-661-5330	71 Training & Meetings - Senior Board	511	2,500	2,442	2,500	2,500
Total	Training and Meetings	511	2,500	2,442	2,500	2,500
208-661-55000	Supplies					
208-55-661-5550	01 Office Supplies - Senior Board	592	1,000	118	500	500
208-55-661-5552	21 Postage - Senior Board	166	1,000	200	200	200
208-55-661-5552	24 Printing - Senior Board	197	1,000	0	500	500
Total	Supplies	955	3,000	318	1,200	1,200
208-661-56000	Capital and Equipment					
208-55-661-5661	11 Office Equipment - Senior Board	0	1,000	0	500	500
Total	Capital and Equipment	0	1,000	0	500	500
208-661-58000	Grants					
208-55-661-5880	01 Grants Awarded - Senior Board	2,132,321	2,306,300	2,313,354	2,208,700	2,208,700
Total	Grants	2,132,321	2,306,300	2,313,354	2,208,700	2,208,700
208-661-59000	Transfers					
208-55-661-5999	99 Unappropriated Contingency - Senior Bd	0	0	0	250,000	250,000
Total	Transfers	0	0	0	250,000	250,000
Total	Senior Board Operations	2,140,134	2,325,600	2,322,452	2,475,700	2,475,700
Total	Senior Services Fund	2,140,134	2,325,600	2,322,452	2,475,700	2,475,700

Miscellaneous Custodial Various Funds



Account Number		2013 Actuals	2014 Budget	2014 Year End Est.	2015 Recommended	2015 Appropriated
	Drug Court Fund Fees & Charges		<u> </u>			
222-91-44511	Drug Court Fees	458,358	375,000	620,000	425,000	425,000
Total	Fees & Charges	458,358	375,000	620,000	425,000	425,000
222-45000	Federal Revenue					
222-92-45221	SAMHSA-TIGERS Grant Receip	30,360	316,772	100,000	0	0
Total	Federal Revenue	30,360	316,772	100,000	0	0
222-49000	Interest, Transfers & Loan Proceeds	;				
222-95-49111	Bank Interest - Drug Court	0	0	100	50	50
Total	Interest, Transfers & Loan Pro	0	0	100	50	50
Total	Drug Court Fund	488,718	691,772	720,100	425,050	425,050
	31st Judicial Circuit Surcharge Fees & Charges					
223-91-44211	Courts Facility Surcharge	0	0	9,000	92,000	92,000
Total	Fees & Charges	0	0	9,000	92,000	92,000
Total	31st Judicial Circuit Surcharge	0	0	9,000	92,000	92,000
	Circuit Court Office Fund Other Revenue					
224-95-48101	Copy Revenue - Cir Crt Office F	15,199	12,000	13,640	12,000	12,000
Total	Other Revenue	15,199	12,000	13,640	12,000	12,000
224-49000	Interest, Transfers & Loan Proceeds	;				
224-95-49111	Bank Interest - Circuit Crt Office	29,333	26,000	8,140	23,000	23,000
Total	Interest, Transfers & Loan Pro	29,333	26,000	8,140	23,000	23,000
Total	Circuit Court Office Fund	44,532	38,000	21,780	35,000	35,000
	Inmate Security Fund Other Revenue					
227-91-48334 227-91-48355	Commissary Sales Inmate Secu Inmate Security Fee	78,594 61,753	262,500 60,000	244,800 67,340	262,500 70,000	262,500 70,000
Total	Other Revenue	140,347	322,500	312,140	332,500	332,500
227-49000	Interest, Transfers & Loan Proceeds	;				
227-95-49111	Bank Interest - Inmate Sec	0	0	50	50	50
Total	Interest, Transfers & Loan Pro	0	0	50	50	50
Total	Inmate Security Fund	140,347	322,500	312,190	332,550	332,550

Account Nun	nber	2013 Actuals	2014 Budget	2014 Year End Est.	2015 Recommended	2015 Appropriated
228 228-48000	Juvenile Incentive Fund Other Revenue		<u> </u>			
228-96-48211	Juvenile Incentive Receipts	5,157	0	360	0	0
Total	Other Revenue	5,157	0	360	0	0
Total	Juvenile Incentive Fund	5,157	0	360	0	0
229 229-48000	Family Dependency Treatment Other Revenue					
229-91-48219	FDTC-Client Fees	3,329	4,000	56,400	0	0
Total	Other Revenue	3,329	4,000	56,400	0	0
229-49000	Interest, Transfers & Loan Proceeds	3				
229-95-49111	Bank Interest - FDTC	0	0	20	10	10
Total	Interest, Transfers & Loan Pro	0	0	20	10	10
Total	Family Dependency Treatmen	3,329	4,000	56,420	10	10
232 232-44000	LEPC Fund Fees & Charges					
232-91-44311	Institute CERT Fees	0	0	680	0	0
Total	Fees & Charges	0	0	680	0	0
232-48000	Other Revenue					
232-92-48412	LEPC-Grants	71,208	74,180	82,000	62,000	62,000
Total	Other Revenue	71,208	74,180	82,000	62,000	62,000
232-49000	Interest, Transfers & Loan Proceeds	3				
232-95-49111	Bank Interest - LEPC	0	0	16	10	10
Total	Interest, Transfers & Loan Pro	0	0	16	10	10
Total	LEPC Fund	71,208	74,180	82,696	62,010	62,010
233 233-48000	Collector Tax Maintenance Fund Other Revenue					
233-96-48152	Collector Penalty Receipts	380,752	384,000	384,000	380,000	380,000
Total	Other Revenue	380,752	384,000	384,000	380,000	380,000
233-49000	Interest, Transfers & Loan Proceeds	3				
233-95-49111	Bank Interest - Collect Tax Mair	622	40	150	100	100
Total	Interest, Transfers & Loan Pro	622	40	150	100	100
Total	Collector Tax Maintenance Fu	381,374	384,040	384,150	380,100	380,100

Account Num	ber	2013 Actuals	2014 Budget	2014 Year End Est.	2015 Recommended	2015 Appropriated
234 234-44000	PA Administrative Handling Cost Fi		200900			
234-91-44231	Prosecuting Attorney Restitution	225	20,000	10,000	0	0
Total	Fees & Charges	225	20,000	10,000	0	0
234-48000	Other Revenue					
	Prosecuting Attorney Bad Chec PA Adm Handling Cost-Other	82,143 0	90,000 5,000	70,000 0	68,590 0	68,590 0
Total	Other Revenue	82,143	95,000	70,000	68,590	68,590
234-49000	Interest, Transfers & Loan Proceeds	S				
234-95-49111	Bank Interest-PA Adm Handling	45	10	30	15	15
Total	Interest, Transfers & Loan Pro	45	10	30	15	15
Total	PA Administrative Handling Cc	82,413	115,010	80,030	68,605	68,605
235 235-48000	Prosecuting Attorney Delinquent Ta Other Revenue	ax Fund				
235-91-48231	PA Delinquent Tax Fees-State (50,907	45,000	40,000	50,962	50,962
Total	Other Revenue	50,907	45,000	40,000	50,962	50,962
235-49000	Interest, Transfers & Loan Proceeds	S				
235-95-49111	Bank Interest - PA Delinquent T	42	10	15	10	10
Total	Interest, Transfers & Loan Pro	42	10	15	10	10
Total	Prosecuting Attorney Delinque	50,949	45,010	40,015	50,972	50,972
236 236-44000	Prosecuting Attorney Training Fund Fees & Charges	d				
236-91-44221	Circuit Clerk Fees	3,353	4,000	4,100	3,770	3,770
Total	Fees & Charges	3,353	4,000	4,100	3,770	3,770
Total	Prosecuting Attorney Training	3,353	4,000	4,100	3,770	3,770
237 237-48000	Recorder's User Fund Other Revenue					
237-91-48153	Recorders User Receipts Recorder's User Daily Receipts Recorder's User-Other	176,015 24,916- 525	180,000 0 0	145,450 20,773 0	163,569 0 0	163,569 0 0
Total	Other Revenue	151,624	180,000	166,223	163,569	163,569
237-49000	Interest, Transfers & Loan Proceeds	S				
237-95-49111 237-95-49112	Bank Interest - Recorder Investment Interest	570 5,787	45 3,000	20 5,000	35 3,500	35 3,500
Total	Interest, Transfers & Loan Pro	6,357	3,045	5,020	3,535	3,535
Total	Recorder's User Fund	157,981	183,045	171,243	167,104	167,104

Account Num	nber	2013 Actuals	2014 Budget	2014 Year End Est.	2015 Recommended	2015 Appropriated
238 238-48000	Courthouse Administration Other Revenue					
238-96-48152	Courthouse Beautification Rece	798	1,000	500	1,000	1,000
Total	Other Revenue	798	1,000	500	1,000	1,000
Total	Courthouse Administration	798	1,000	500	1,000	1,000
239 239-44000	Shelter for Victims Fund Fees & Charges					
239-91-44114 239-91-44211	Recorder of Deeds - Shelter for Circuit Clerk Fees - Shelter for \	22,140 20,417	23,000 20,000	24,000 27,080	20,000 22,000	20,000 22,000
Total	Fees & Charges	42,557	43,000	51,080	42,000	42,000
239-49000	Interest, Transfers & Loan Proceed	s				
239-95-49111	Bank Interest - Shelter for Victin	35	10	10	0	0
Total	Interest, Transfers & Loan Pro	35	10	10	0	0
Total	Shelter for Victims Fund	42,592	43,010	51,090	42,000	42,000
241 241-48000	Sheriff Fee Fund Other Revenue					
241-96-48199 241-96-48354		1,568 50,000	0 50,000	3,525 50,000	1,500 95,000	1,500 95,000
Total	Other Revenue	51,568	50,000	53,525	96,500	96,500
Total	Sheriff Fee Fund	51,568	50,000	53,525	96,500	96,500
242 242-48000	Sheriff's Federal Grants Other Revenue					
	Sheriff Grant Receipts Sale of Surplus Property	145,580 0	162,000 0	162,000 2,382	159,315 0	159,315 0
Total	Other Revenue	145,580	162,000	164,382	159,315	159,315
Total	Sheriff's Federal Grants	145,580	162,000	164,382	159,315	159,315
243 243-48000	Sheriff DARE Project Fund Other Revenue					
243-96-48315	Sheriff DARE Receipts	11,326	16,000	16,000	16,000	16,000
Total	Other Revenue	11,326	16,000	16,000	16,000	16,000
Total	Sheriff DARE Project Fund	11,326	16,000	16,000	16,000	16,000

Account Num	ber	2013 Actuals	2014 Budget	2014 Year End Est.	2015 Recommended	2015 Appropriated
	Sheriff Justice Forfeiture Fund Other Revenue					
244-96-48196 244-96-48313 244-96-48314	Sale of Surplus Property Justice Department Justice Department-Other	0 58,415 8,000	0 255,000 30,000	2,706 55,000 8,000	1,804 60,000 15,895	1,804 60,000 15,895
Total	Other Revenue	66,415	285,000	65,706	77,699	77,699
244-49000 I	Interest, Transfers & Loan Proceeds	3				
244-96-49111	Bank Interest - Shf Justic Forfei	188	15	6	5	5
Total	Interest, Transfers & Loan Pro	188	15	6	5	5
Total	Sheriff Justice Forfeiture Fund	66,603	285,015	65,712	77,704	77,704
	Sheriff K-9 Fund Other Revenue					
245-96-48316	Sheriff K-9 Receipts	0	0	23,000	20,000	20,000
Total	Other Revenue	0	0	23,000	20,000	20,000
Total	Sheriff K-9 Fund	0	0	23,000	20,000	20,000
	Sheriff Training Fund Fees & Charges					
246-91-44221	Circuit Clerk Fees - Shf Training	13,179	20,000	17,279	20,000	20,000
Total	Fees & Charges	13,179	20,000	17,279	20,000	20,000
Total	Sheriff Training Fund	13,179	20,000	17,279	20,000	20,000
	Sheriff POST Commission Fund Other Revenue					
	POST Commission-Dept of Pub POST Commission-Other	6,051 0	7,000 0	0 7,351	4,303 2,333	4,303 2,333
Total	Other Revenue	6,051	7,000	7,351	6,636	6,636
Total	Sheriff POST Commission Fur	6,051	7,000	7,351	6,636	6,636
	Sheriff's Revolving Fund Other Revenue					
	Sheriff's Revolving Receipts Sheriff's Revolving-Instructor Fε	422,865 0	300,000 0	300,990 340	333,260 0	333,260 0
Total	Other Revenue	422,865	300,000	301,330	333,260	333,260
248-49000 I	Interest, Transfers & Loan Proceeds	3				
248-95-49111	Bank Interest - Shf Revolving	277	40	50	35	35
Total	Interest, Transfers & Loan Pro	277	40	50	35	35
Total	Sheriff's Revolving Fund	423,142	300,040	301,380	333,295	333,295

Account Num	ber	2013 Actuals	2014 Budget	2014 Year End Est.	2015 Recommended	2015 Appropriated
	Special Election Fund Other Revenue					
249-91-48127	Election Expenses	310,631	800,000	670,792	0	0
Total	Other Revenue	310,631	800,000	670,792	0	0
Total	Special Election Fund	310,631	800,000	670,792	0	0
	Election Services Fund State Revenue					
251-92-46513	MO - Elections Administration E	0	0	1,116	0	0
Total	State Revenue	0	0	1,116	0	0
251-48000	Other Revenue					
251-91-48127	Election Services Receipts	104,468	200,000	63,000	104,468	104,468
Total	Other Revenue	104,468	200,000	63,000	104,468	104,468
251-49000 I	nterest, Transfers & Loan Proceed	s				
251-91-49111	Bank Interest - Election Service	190	30	75	40	40
Total	Interest, Transfers & Loan Pro	190	30	75	40	40
Total	Election Services Fund	104,658	200,030	64,191	104,508	104,508
	School Fund Taxes					
	Railroad & Utility - School Fund Financial Inst. Tax - School Fun	2,702,496 252,882	2,530,000 360,000	2,660,242 360,000	2,677,000 305,000	2,677,000 305,000
Total	Taxes	2,955,378	2,890,000	3,020,242	2,982,000	2,982,000
254-44000 F	Fees & Charges					
254-91-44218 254-91-44219	Circuit Clerk Fees Civil Forfeitures - School Fund Penal Forfeitures-CAFA Civil Penalty - School Fund	465,377 75,511 5,527 6,555	530,000 20,000 6,000 20,000	570,050 23,000 500 48,000	512,000 66,000 2,000 39,000	512,000 66,000 2,000 39,000
Total	Fees & Charges	552,970	576,000	641,550	619,000	619,000
254-48000	Other Revenue					
254-96-48146	Tax Sales Surplus Rev	60,299	0	0	0	0
Total	Other Revenue	60,299	0	0	0	0
254-49000 I	nterest, Transfers & Loan Proceed	S				
254-95-49111	Bank Interest - School Fund	894	55	175	200	200
Total	Interest, Transfers & Loan Pro	894	55	175	200	200
Total	School Fund	3,569,541	3,466,055	3,661,967	3,601,200	3,601,200

Account Nun	nber	2013 Actuals	2014 Budget	2014 Year End Est.	2015 Recommended	2015 Appropriated
255 255-45000	Pass Thru Grant Fund Federal Revenue					
	CDBG Land Use Planning Gran CDBG-Training for Tomorrow	70,369 35,081	59,690 0	81,251 0	0 0	0 0
Total	Federal Revenue	105,450	59,690	81,251	0	0
Total	Pass Thru Grant Fund	105,450	59,690	81,251	0	0

Account Number	2013 Actuals	2014 Budget	2014 Year End Est.	2015 Recommended	2015 Appropriated
222 Drug Court Fund 222-101 Circuit Courts		<u> </u>			
222-101-52000 Contractual					
222-21-101-52201 Contract Services - Drug Court 222-21-101-52202 Drug Testing-SATOP - Drug Court 222-21-101-52203 Incentive Program - Drug Court 222-21-101-52204 Wraparound - Drug Court 222-21-101-52205 Treatment - Drug Court	81,870 216,540 300 6,837 114,264	80,000 100,000 5,000 5,000 100,000	76,334 151,686 12,499 8,941 247,981	70,000 143,500 5,000 5,000 190,000	70,000 143,500 5,000 5,000 190,000
Total Contractual	419,811	290,000	497,441	413,500	413,500
222-101-53000 Training and Meetings					
222-21-101-53301 Training & Meetings - Drug Court	11,629	10,000	12,809	10,000	10,000
Total Training and Meetings	11,629	10,000	12,809	10,000	10,000
222-101-55000 Supplies					
222-21-101-55501 Office Supplies - Drug Court	260	1,500	1,161	1,500	1,500
Total Supplies	260	1,500	1,161	1,500	1,500
222-101-56000 Capital and Equipment					
222-21-101-56611 Equipment - Drug Court	600	0	0	0	0
Total Capital and Equipment	600	0	0	0	0
Total Circuit Courts	432,300	301,500	511,411	425,000	425,000
222-103 Probate Court					
222-103-52000 Contractual 222-21-103-52201 Contractual SAMHSA-TIGeRS	16,929	232,600	67,763	0	0
	•				
Total Contractual	16,929	232,600	67,763	0	0
222-103-53000 Training and Meetings 222-21-103-53301 Training & Meetings SAMHSA-TIGERS	0	6,896	26,653	0	0
Total Training and Meetings	0	6,896	26,653	0	0
222-103-55000 Supplies					
222-21-103-55501 Office Supplies SAMHSA-TIGERS 222-21-103-55599 Other Supplies SAMHSA-TIGERS	6,721 11,443	4,680 72,596	581- 4,444	0	0
Total Supplies	18,164	77,276	3,863	0	0
Total Probate Court	35,093	316,772	98,279	0	0
Total Drug Court Fund	467,393	618,272	609,690	425,000	425,000
224 Circuit Court Office Fund 224-101 Circuit Courts					
224-101-52000 Contractual					
224-21-101-52201 Contract Labor - Circuit Court Off.	3,346	5,000	0	5,000	5,000
Total Contractual	3,346	5,000	0	5,000	5,000
224-101-53000 Training and Meetings 224-21-101-53301 Training & Meetings - Circuit Court Off	6,773	7,000	2,737	7,000	7,000
Total Training and Meetings	6,773	7,000	2,737	7,000	7,000
224-101-54000 Maintenance	0,113	7,000	2,131	7,000	
227-101-04000 Ividificitation					241

Account Numb	Account Number		2014 Budget		2015 Recommended	2015 Appropriated
224-21-101-544	101 Equip.Repair - Circuit Court Off.	Actuals 6,682	7,000	3,324	7,000	7,000
Total	Maintenance	6,682	7,000	3,324	7,000	7,000
224-101-55000	Supplies					
224-21-101-555	Office Supplies - Circuit Court Off.	17,552	11,000	8,681	11,000	11,000
Total	Supplies	17,552	11,000	8,681	11,000	11,000
224-101-56000	Capital and Equipment					
224-21-101-566	11 Equipment - Circuit Court Off.	6,474	5,000	5,885	5,000	5,000
Total	Capital and Equipment	6,474	5,000	5,885	5,000	5,000
Total	Circuit Courts	40,827	35,000	20,627	35,000	35,000
Total	Circuit Court Office Fund	40,827	35,000	20,627	35,000	35,000
227 227-201	Inmate Security Fund Sheriff					
227-201-51000	Salary and Benefits					
227-31-201-512	02 Salary - Inmate Security Fund 201 FICA - Inmate Security Fund 211 LAGERS - Inmate Security Fund	14,739 1,128 0	47,902 3,664 2,837	51,709 3,956 3,130	49,338 3,774 3,158	7,745 592 496
	221 Group Insurance - Inmate Security Fund	522	2,837	6,471	7,009	834
227-31-201-513	Worker's Compensation - Inmate Security	0	0	1,288	2,457	200
Total	Salary and Benefits	16,389	54,403	66,554	65,736	9,867
227-201-52000	Contractual					
	Trustee Labor - Inmate Security Fund Laundry Service - Inmate Security Fund	0 0	18,435 10,295	0 641	18,435 10,295	18,435 10,295
Total	Contractual	0	28,730	641	28,730	28,730
227-201-53000	Training and Meetings					
	301 Training & Meetings-Inmate Security Fun	0	20,000	8,378	20,000	20,000
227-31-201-533	802 Prisoner Transfer - Inmate Security Fund	0	4,745	1,549	4,745	4,745
Total	Training and Meetings	0	24,745	9,927	24,745	24,745
227-201-54000	Maintenance					
227-31-201-544	101 Repair & Maintenance - Inmate Security	8,428	13,516	18,204	20,000	20,000
Total	Maintenance	8,428	13,516	18,204	20,000	20,000
227-201-55000	Supplies					
227-31-201-555	• • • • • • • • • • • • • • • • • • • •	3,312	2,500	8,991	15,000	15,000
227-31-201-555	5	0	175.000	25,396	0	0
227-31-201-555	663 Commissary Purchases Inmate Security 671 Bedding & Clothing - Inmate Security	0	175,000 18,435	1,781 17,337	0 19,000	0
227-31-201-555	,	0	22,135	7,576	21,000	21,000
	684 Admission/ID Supplies-Inmate Security	0	12,515	13,194	12,000	12,000
227-31-201-555	Other Supplies - Inmate Security Fund	0	4,745	12,082	5,000	5,000
Total	Supplies	3,312	235,330	86,357	72,000	53,000
227-201-56000	Capital and Equipment					
227-31-201-566	Capital - Inmate Security Fund	17,402	60,000	7,239	0	0
Total	Capital and Equipment	17,402	60,000	7,239	0	0
Total	Sheriff	45,531	416,724	188,922	211,211	136,342

Account Numb	per	2013 Actuals	2014 Budget	2014 Year End Est.	2015 Recommended	2015 Appropriated
Total	Inmate Security Fund	45,531	416,724	188,922	211,211	136,342
228 228-108	Juvenile Incentive Fund Juvenile Grants					
228-108-52000	Contractual					
228-22-108-522	203 Juvenile Incentive Program	1,008	0	1,060	0	0
Total	Contractual	1,008	0	1,060	0	0
Total	Juvenile Grants	1,008	0	1,060	0	0
Total	Juvenile Incentive Fund	1,008	0	1,060	0	0
232 232-431	LEPC Fund Emergency Mgmt					
232-431-52000	Contractual					
232-41-431-524	201 Contract Labor - LEPC 14 Regional HAZMAT Planner - LEPC 15 Exercises - LEPC	11,200 21,542 0	11,200 18,500 0	11,200 20,627 0	11,200 18,000 700	11,200 18,000 700
	123 Special Projects - LEPC	1,052	2,700	624	1,900	1,900
Total	Contractual	33,794	32,400	32,451	31,800	31,800
232-431-53000	Training and Meetings					
	101 Training - LEPC 102 Training & Registrations - LEPC	33,393 0	35,650 1,800	28,395 0	33,550 1,500	33,550 1,500
Total	Training and Meetings	33,393	37,450	28,395	35,050	35,050
232-431-55000	Supplies					
232-41-431-555	Office Supplies - LEPCEducation & Media - LEPCLegal Bid Ads - LEPC	444 0 97	2,150 900 100	279 0 97	1,250 900 100	1,250 900 100
Total	Supplies	541	3,150	376	2,250	2,250
232-431-56000	Capital and Equipment					
232-41-431-566 232-41-431-566	11 Equipment - LEPC 113 Computer Software - LEPC	1,000 0	1,080 100	0 0	0 100	0 100
Total	Capital and Equipment	1,000	1,180	0	100	100
Total	Emergency Mgmt	68,728	74,180	61,222	69,200	69,200
Total	LEPC Fund	68,728	74,180	61,222	69,200	69,200
233 233-261	Collector Tax Maintenance Fund Collector					
233-261-51000	Salary and Benefits					
233-11-261-512	02 Salary - Collector Tax Maintenance Fund 101 FICA - Collector Tax Maintenance Fund 111 LAGERS - Collector Tax Maintenance Fu	10,343 789 880	33,010 2,518 2,542	2,394 183 184	80,454 6,155 5,149	82,760 6,324 5,297
233-11-261-512	Group Insurance - Collector Tax Maintenance Full Worker's Comp - Collector Tax Maint	1,707 0	6,085 55	523 82	13,989 93	13,590 93
Total	Salary and Benefits	13,719	44,210	3,366	105,840	108,064
233-261-52000	Contractual					
	201 Contract Labor - Collector Tax Maint 263 Professional Services - Collector Tax	31,979 1,289	0 10,000	56,734 375	0 10,000	0 10,000
Total	Contractual	33,268	10,000	57,109	10,000	10,000 243

Account Number		2013 Actuals	2014 Budget	2014 Year End Est.	2015 Recommended	2015 Appropriated
233-261-53000	Training and Meetings					
233-11-261-53301	Travel & Meetings - Col Tax Maint.	883	0	1,000	0	0
Total 7	raining and Meetings	883	0	1,000	0	0
233-261-54000	Maintenance					
	Equip.Repair/Maint Collector Tax Employee Background Check- Collector	373 0	10,000 1,000	183 0	10,000 1,000	10,000 1,000
Total N	Maintenance	373	11,000	183	11,000	11,000
233-261-55000	Supplies					
233-11-261-55501	Office Supplies - Collector Tax	797	5,000	32	5,000	5,000
	Advertising - Collector Tax	11,993 0	2,000	0 557	2,000 0	2,000 0
233-11-261-55598	Other Expense-Tax Maintenance Fund	U	0	557	U	U
Total S	Supplies	12,790	7,000	589	7,000	7,000
233-261-56000	Capital and Equipment					
233-11-261-56611	Office Equipment - Collector Tax	2,026	40,000	0	40,000	40,000
	2 Computer Hardware Equip Collector Ta	190	50,000	3,943	50,000	50,000
233-11-261-56613	3 Computer Software - Collector Tax	6,482	50,000	1,831	50,000	50,000
Total (Capital and Equipment	8,698	140,000	5,774	140,000	140,000
233-261-59000	Transfers					
233-11-261-59908	3 Transfer to Other Funds - Collector Tax	372,729	290,000	304,546	300,000	300,000
Total 7	ransfers	372,729	290,000	304,546	300,000	300,000
Total (Collector	442,460	502,210	372,567	573,840	576,064
Total (Collector Tax Maintenance Fund	442,460	502,210	372,567	573,840	576,064
234 234-182	PA Administrative Handling Cost Fund Pros. Atty Special Proj					
234-182-51000	Salary and Benefits					
234-23-182-51102	Salary - PA Adm Handling Cost Fund	3,514	0	4,574	20,260	20,260
234-23-182-51111		5,676	14,408	0	0	0
	FICA - PA Adm Handling Cost Fund	703	1,103	350	1,550	1,550
	LAGERS - PA Adm Handling Cost Fund Group Insurance - PA Adm Handling Cos	0 187	0 0	0	1,560 0	1,560 0
	Worker's Comp - PA Adm Handling Cost	110-	0	6	8	8
Total S	Salary and Benefits	9,970	15,511	4,930	23,378	23,378
234-182-52000	Contractual					
	Contract Labor - PA Adm Handling Cost	0	10,200	5,422	0	0
	2 Drug Testing - PA Adm Handling Cost Fu	507	1,000	371	1,000	1,000
234-23-182-52258	B Witness Expense-PA Adm Handling Cost	2,700	500	4,074	3,000	3,000
Total (Contractual	3,207	11,700	9,867	4,000	4,000
234-182-53000	Training and Meetings					
234-23-182-53301 234-23-182-53306	Training & Meetings-PA Adm Handling C Dues&Subscriptions-PA Adm Handling C	4,086 0	10,000 1,000	2,493 0	10,000 0	10,000 0
Total T	raining and Meetings	4,086	11,000	2,493	10,000	10,000
234-182-54000	Maintenance					
	Equipment Maint-PA Adm Handling Cost	0	1,000	1,479	1,500	1,500
	Maintenance	0	1,000	1,479	1,500	1 500
i Otai II	wantenance	U	1,000	1,419	1,500	244

Account Number	2013 Actuals	2014 Budget	2014 Year End Est.	2015 Recommended	2015 Appropriated
234-182-55000 Supplies					
234-23-182-55501 Office Supplies-PA Adm Handling Cost F	5,957	3,000	3,981	3,000	3,000
Total Supplies	5,957	3,000	3,981	3,000	3,000
234-182-56000 Capital and Equipment 234-23-182-56611 Equipment - PA Adm Handling Cost Func	1,660	3,000	1,437	0	0
Total Capital and Equipment	1,660	3,000	1,437	0	0
234-182-58000 Grants					
234-23-182-58899 Community Outreach-PA Adm Handling (400	4,000	1,400	1,500	1,500
Total Grants	400	4,000	1,400	1,500	1,500
Total Pros. Atty Special Proj	25,280	49,211	25,587	43,378	43,378
Total PA Administrative Handling Cost Fund	25,280	49,211	25,587	43,378	43,378
235 Prosecuting Attorney Delinquent Tax Fund 235-182 Pros. Atty Special Proj	d				
235-182-51000 Salary and Benefits					
235-23-182-51102 Salary - PA Delinquent Tax 235-23-182-51201 FICA - PA Delinquent Tax	423 32	0 0	0	0	0 0
235-23-182-51211 LAGERS - PA Delinquent Tax	38	0	0	0	0
235-23-182-51221 Group Insurance - PA Delinquent Tax	41	0	0	0	0
Total Salary and Benefits	534	0	0	0	0
235-182-52000 Contractual					
235-23-182-52201 Contract labor - PA Delinquent Tax 235-23-182-52259 Depositions & Trans PA Delinquent Tax	346 0	10,000 0	7,495 334	10,000 0	10,000 0
Total Contractual	346	10,000	7,829	10,000	10,000
235-182-53000 Training and Meetings					
235-23-182-53301 Training & Meetings - PA Delinquent Tax 235-23-182-53306 Dues & Subscriptions - PA Delinquent Ta	13,292 4,820	15,000 1,000	10,651 5,100	15,000 5,245	15,000 5,245
Total Training and Meetings	18,112	16,000	15,751	20,245	20,245
235-182-54000 Maintenance					
235-23-182-54401 Maintenance - PA Delinquent Tax	0	3,000	0	3,000	3,000
Total Maintenance	0	3,000	0	3,000	3,000
235-182-55000 Supplies					
235-23-182-55501 Office Supplies - PA Delinquent Tax	4,298	2,000	856	2,000	2,000
Total Supplies	4,298	2,000	856	2,000	2,000
235-182-56000 Capital and Equipment					
235-23-182-56611 Misc Equipment - PA Delinquent Tax	0	10,000	0	10,000	10,000
Total Capital and Equipment	0	10,000	0	10,000	10,000
235-182-58000 Grants					
235-23-182-58899 Community Outreach - PA Delinquent Ta	500	3,000	3,000	3,900	3,900
Total Grants	500	3,000	3,000	3,900	3,900
Total Pros. Atty Special Proj	23,790	44,000	27,436	49,145	49,145 245

Account Num	ber	2013 Actuals	2014 Budget	2014 Year End Est.	2015 Recommended	2015 Appropriated
Total	Prosecuting Attorney Delinquent Tax Fund	23,790	44,000	27,436	49,145	49,145
236 236-182	Prosecuting Attorney Training Fund Pros. Atty Special Proj					
236-182-5200	0 Contractual					
236-23-182-52	2204 MOPS Training Fund Distribution	1,981	2,000	2,000	2,000	2,000
Total	Contractual	1,981	2,000	2,000	2,000	2,000
236-182-5300	0 Training and Meetings					
236-23-182-53	3301 Training & Meetings - PA Training	3,469	4,000	4,000	4,000	4,000
Total	Training and Meetings	3,469	4,000	4,000	4,000	4,000
Total	Pros. Atty Special Proj	5,450	6,000	6,000	6,000	6,000
Total	Prosecuting Attorney Training Fund	5,450	6,000	6,000	6,000	6,000
237 237-321	Recorder's User Fund Recorder					
237-321-5200	0 Contractual					
	2201 Contract Services - Recorder	6,365	10,000	0	10,000	10,000
	2225 Telephone - Recorder 2257 Legal Counsel - Recorder	402 75	500 500	530 421	500 2,500	500 2,500
Total	Contractual	6,842	11,000	951	13,000	13,000
237-321-5300	0 Training and Meetings					
	3301 Training & Meetings - Recorder 3306 Dues & Subscriptions - Recorder	4,296 195	10,000 500	5,242 18,805	10,000 500	10,000 500
Total	Training and Meetings	4,491	10,500	24,047	10,500	10,500
237-321-5400	0 Maintenance					
	1401 Equipment Repair/Maint Recorder	6,320	20,000	2,521	20,000	20,000
237-11-321-34	1402 Software License/Maint Recorder	7,606	25,000	7,356	25,000	25,000
Total	Maintenance	13,926	45,000	9,877	45,000	45,000
237-321-5500	0 Supplies					
	5501 Office Supplies - Recorder 5541 Legal Notices - Recorder	8,146 0	18,000 300	5,770 0	18,000 300	18,000 300
Total	Supplies	8,146	18,300	5,770	18,300	18,300
237-321-5600	0 Capital and Equipment					
	6611 Office Equipment - Recorder	0	5,000	260	5,000	5,000
	6612 Computer Equipment - Recorder	1,491	100,000	118,360	20,000	20,000
237-11-321-56	6621 Improvements - Recorder	0	0	0	0	30,000
Total	Capital and Equipment	1,491	105,000	118,620	25,000	55,000
237-321-5700	0 Other					
237-11-321-57	7731 Microfilming - Recorder	290	1,000	2,010	1,000	1,000
Total	Other	290	1,000	2,010	1,000	1,000
Total	Recorder	35,186	190,800	161,275	112,800	142,800
Total	Recorder's User Fund	35,186	190,800	161,275	112,800	142,800

Account Num	ber	2013 Actuals	2014 Budget	2014 Year End Est.	2015 Recommended	2015 Appropriated
238 238-321	Courthouse Administration Recorder	7.00000	244941			7.557.657.444
238-321-58000) Grants					
238-11-321-58	899 Courthouse Administration	910	1,000	910	1,000	1,000
Total	Grants	910	1,000	910	1,000	1,000
Total	Recorder	910	1,000	910	1,000	1,000
Total	Courthouse Administration	910	1,000	910	1,000	1,000
239 239-531	Shelter for Victims Fund Contracts					
239-531-58000) Grants					
239-14-531-58	899 Family Violence Center	44,000	43,010	43,010	42,000	42,000
Total	Grants	44,000	43,010	43,010	42,000	42,000
Total	Contracts	44,000	43,010	43,010	42,000	42,000
Total	Shelter for Victims Fund	44,000	43,010	43,010	42,000	42,000
241 241-202	Sheriff Fee Fund Sheriff Special Proj					
241-202-52000) Contractual					
	224 Storage Facility Cost - Sheriff Fee225 Telephone - Sheriff Fee	7,102 0	5,000 0	1,019 0	1,000 45,000	1,000 45,000
Total	Contractual	7,102	5,000	1,019	46,000	46,000
241-202-53000	Training and Meetings					
241-31-202-53	301 Training & Meetings - Sheriff Fee	13,048	5,000	16,238	5,000	5,000
Total	Training and Meetings	13,048	5,000	16,238	5,000	5,000
241-202-54000) Maintenance					
241-31-202-54	401 Equip.Repair/Maint Sheriff Fee	4,915	5,000	12,444	14,500	14,500
Total	Maintenance	4,915	5,000	12,444	14,500	14,500
241-202-55000) Supplies					
	Office Supplies - Sheriff FeeOther Supplies - Sheriff Fee	497 6,081	500 5,000	38 12,163	500 3,000	500 3,000
Total	Supplies	6,578	5,500	12,201	3,500	3,500
241-202-56000	Capital and Equipment					
241-31-202-56	611 Equipment - Sheriff Fee	30,747	20,000	1,106	20,000	20,000
Total	Capital and Equipment	30,747	20,000	1,106	20,000	20,000
241-202-58000		04.500	7.500	0.004	7.500	7 500
	899 Community Outreach - Sheriff Fee	21,589	7,500	9,321	7,500	7,500
Total	Grants	21,589	7,500	9,321	7,500	7,500
Total	Sheriff Special Proj	83,979	48,000	52,329	96,500	96,500
Total	Sheriff Fee Fund	83,979	48,000	52,329	96,500	96,500

Account Number	r	2013 Actuals	2014 Budget	2014 Year End Est.	2015 Recommended	2015 Appropriated
242 242-202	Sheriff's Federal Grants Sheriff Special Proj		<u> </u>			
242-202-51000	Salary and Benefits					
242-31-202-5111	2 Salary - Sheriff Federal Grants 5 Salary - Grant Overtime	48,787 4,830	60,403 0	59,898 7,219	54,454 3,253	56,261 3,253
	7 Salary - Holiday Pay 9 Salary - DSSSF	2,672 1,739	0 1,738	2,929 1,981	3,136 1,047	3,136 1,047
	1 FICA - Sheriff Federal Grants	4,281	4,499	5,394	4,241	4,365
242-31-202-5121	1 LAGERS - Sheriff Federal Grants	5,342	5,453	6,339	3,964	4,413
	1 Group Insurance - Sheriff Federal Grants1 Worker's Compensation-Sheriff Fed Grar	9,291 2,675	13,161 1,045	12,317 2,567	12,266 1,954	12,266 1,954
Total	Salary and Benefits	79,617	86,299	98,644	84,315	86,695
242-202-53000	Training and Meetings					
242-31-202-5330	1 Training & Meetings - Sheriff Fed Grants	591	0	5,315	0	0
Total	Training and Meetings	591	0	5,315	0	0
242-202-55000	Supplies	5.040	05.000	0.004	05.000	05.000
	9 Other Supplies - Sheriff Grants	5,019	25,000	2,024	25,000	25,000
	Supplies	5,019	25,000	2,024	25,000	25,000
242-202-56000 242-31-202-5661	Capital and Equipment 1 Equipment - Sheriff Grants	91,462	50,000	80,959	50,000	50,000
Total (Capital and Equipment	91,462	50,000	80,959	50,000	50,000
	Sheriff Special Proj	176,689	161,299	186,942	159,315	161,695
	Sheriff's Federal Grants	176,689	161,299	186,942	159,315	161,695
243	Sheriff DARE Project Fund	,	,	,	,	,
243-201	Sheriff					
243-201-55000	Supplies					
243-31-201-55588	8 K-9 Program Expense	0	10,000	0	10,000	10,000
Total	Supplies	0	10,000	0	10,000	10,000
Total	Sheriff	0	10,000	0	10,000	10,000
243-202	Sheriff Special Proj					
243-202-53000	Training and Meetings					
	1 Training & Meetings - DARE 5 Vehicle Maintenance - DARE	668 4,297	500 500	175 80	500 500	500 500
Total	Training and Meetings	4,965	1,000	255	1,000	1,000
243-202-55000	Supplies					
243-31-202-55599	9 Other Supplies - DARE	1,832	5,000	2,127	5,000	5,000
Total	Supplies	1,832	5,000	2,127	5,000	5,000
243-202-58000	Grants	0	0	060	0	^
	9 Community Awareness - DARE	0	0	866	0	0
	Grants	6 707	6,000	866	6,000	6,000
	Sheriff Special Proj	6,797	6,000	3,248	6,000	6,000
Total	Sheriff DARE Project Fund	6,797	16,000	3,248	16,000	16,000 248


Account Numb	per	2013 Actuals	2014 Budget	2014 Year End Est.	2015 Recommended	2015 Appropriated
244 244-202	Sheriff Justice Forfeiture Fund Sheriff Special Proj					
244-202-52000	Contractual					
244-31-202-522	225 Telephone - Sheriff Justice Forfeiture	52,616	45,000	48,259	0	0
Total	Contractual	52,616	45,000	48,259	0	0
244-202-53000	Training and Meetings					
244-31-202-533	301 Training & Meetings-Forfeiture Fund	4,678	5,000	7,826	10,000	10,000
Total	Training and Meetings	4,678	5,000	7,826	10,000	10,000
244-202-54000	Maintenance					
244-31-202-544	Maintenance-Sheriff Justice Forfeiture	23,528	20,000	82	0	0
Total	Maintenance	23,528	20,000	82	0	0
244-202-55000	Supplies					
244-31-202-555	599 Other Supplies - Sheriff Justice Forfeit	16,683	10,000	10,100	5,000	5,000
Total	Supplies	16,683	10,000	10,100	5,000	5,000
244-202-56000	Capital and Equipment					
244-31-202-566	S11 Equipment - Sheriff Justice Forfeiture	177,422	200,000	7,941	10,000	10,000
Total	Capital and Equipment	177,422	200,000	7,941	10,000	10,000
244-202-58000	Grants					
244-31-202-588	399 Community Outreach - Shf.Justice Forfei	1,284	4,000	283	0	0
Total	Grants	1,284	4,000	283	0	0
Total	Sheriff Special Proj	276,211	284,000	74,491	25,000	25,000
Total	Sheriff Justice Forfeiture Fund	276,211	284,000	74,491	25,000	25,000
245 245-202	Sheriff K-9 Fund Sheriff Special Proj					
245-202-53000	Training and Meetings					
245-31-202-533	301 Training - K-9 Fund	0	0	0	10,000	10,000
Total	Training and Meetings	0	0	0	10,000	10,000
245-202-55000	Supplies					
245-31-202-555	588 K-9 Program Expense	0	0	1,894	10,000	10,000
Total	Supplies	0	0	1,894	10,000	10,000
Total	Sheriff Special Proj	0	0	1,894	20,000	20,000
Total	Sheriff K-9 Fund	0	0	1,894	20,000	20,000
246 246-202	Sheriff Training Fund Sheriff Special Proj					
246-202-53000	Training and Meetings					
246-31-202-533	301 Training & Meetings - Shf Training Fund	15,535	20,000	25,865	20,000	20,000
Total	Training and Meetings	15,535	20,000	25,865	20,000	20,000
Total	Sheriff Special Proj	15,535	20,000	25,865	20,000	20,000
	· •					249

Account Numb	er	2013 Actuals	2014 Budget	2014 Year End Est.	2015 Recommended	2015 Appropriated
Total	Sheriff Training Fund	15,535	20,000	25,865	20,000	20,000
247 247-202	Sheriff POST Commission Fund Sheriff Special Proj					
247-202-53000	Training and Meetings					
247-31-202-533	01 Training & Meetings - POST	3,460	7,000	7,357	7,000	7,000
Total	Training and Meetings	3,460	7,000	7,357	7,000	7,000
Total	Sheriff Special Proj	3,460	7,000	7,357	7,000	7,000
Total	Sheriff POST Commission Fund	3,460	7,000	7,357	7,000	7,000
248 248-202	Sheriff's Revolving Fund Sheriff Special Proj					
248-31-202-511 248-31-202-512 248-31-202-512 248-31-202-512	Salary and Benefits 22 Salary - Sheriff Revolving 23 Salary - Holiday Pay Sheriff Revolving 24 FICA - Sheriff Revolving 25 LAGERS - Sheriff Revolving 26 Group Insurance - Sheriff Revolving 27 Worker's Compensation - Sheriff Revolving	93,649 519 7,086 7,068 19,884 189	113,485 500 8,561 8,738 32,407 154	112,507 570 8,536 8,619 24,693 233	122,612 500 9,116 7,884 27,654 266	120,041 500 9,062 7,683 27,240 266
Total	Salary and Benefits	128,395	163,845	155,158	168,032	164,792
248-202-52000	Contractual					
248-31-202-522	26 Mobile Communication Sheriff Revolving	0	0	1,640	0	0
Total	Contractual	0	0	1,640	0	0
248-202-53000	Training and Meetings					
248-31-202-533	01 Training & Meetings - Sheriff Revolving	17,636	50,000	24,204	50,000	50,000
Total	Training and Meetings	17,636	50,000	24,204	50,000	50,000
248-202-55000	Supplies					
	Firing Range Supplies-Sheriff RevolvingOther Supplies - Sheriff Revolving	5,879 12,605	5,000 10,000	5,774 20,012	5,000 5,281	5,000 5,281
Total	Supplies	18,484	15,000	25,786	10,281	10,281
248-202-56000	Capital and Equipment					
248-31-202-566	11 Equipment - Sheriff Revolving	200,627	75,000	43,180	100,000	100,000
Total	Capital and Equipment	200,627	75,000	43,180	100,000	100,000
248-202-57000	Other					
248-31-202-577	01 Criminal Check CCW - Revolving Fund	99,568	100,000	59,872	100,000	100,000
Total	Other	99,568	100,000	59,872	100,000	100,000
Total	Sheriff Special Proj	464,710	403,845	309,840	428,313	425,073
Total	Sheriff's Revolving Fund	464,710	403,845	309,840	428,313	425,073
249 249-282	Special Election Fund Election & Voter Reg					
249-282-55000	Supplies					
249-11-282-555	07 Election Expense - Special Election	316,885	800,000	683,649	0	0
Total	Supplies	316,885	800,000	683,649	0	0
Total	Election & Voter Reg	316,885	800,000	683,649	0	250 O

Account Number	er	2013 Actuals	2014 Budget	2014 Year End Est.	2015 Recommended	2015 Appropriated
Total	Special Election Fund	316,885	800,000	683,649	0	0
251 251-282	Election Services Fund Election & Voter Reg					
251-282-52000	Contractual					
	01 Contract Services - Election Services 25 Telephone - Election Services	409 1,863	500 1,500	1,656 1,950	500 1,500	500 1,500
Total	Contractual	2,272	2,000	3,606	2,000	2,000
251-282-53000	Training and Meetings					
	01 Training & Meetings - Election Services 06 Dues & Subscriptions - Election Services	7,082 800	8,000 900	2,836 100	8,000 900	8,000 900
Total	Training and Meetings	7,882	8,900	2,936	8,900	8,900
251-282-54000	Maintenance					
251-11-282-5440	01 Repair & Maintenance - Election Services	52,085	40,000	44,354	40,000	40,000
Total	Maintenance	52,085	40,000	44,354	40,000	40,000
251-282-55000	Supplies					
	Office Supplies - Election ServicesElection Supplies - Election Services	0 15,773	500 15,000	80 11,100	500 15,000	500 15,000
Total	Supplies	15,773	15,500	11,180	15,500	15,500
251-282-56000	Capital and Equipment					
	Office Equipment - Election ServicesComputer Equipment - Election Services	0 1,940	2,000 10,000	650 0	2,000 10,000	2,000 10,000
Total	Capital and Equipment	1,940	12,000	650	12,000	12,000
Total	Election & Voter Reg	79,952	78,400	62,726	78,400	78,400
Total	Election Services Fund	79,952	78,400	62,726	78,400	78,400
254 254-302	School Fund School Fund					
254-302-57000	Other					
254-85-302-5778	81 Distributions - School Fund	3,660,966	3,466,055	3,451,867	3,601,200	3,601,200
Total	Other	3,660,966	3,466,055	3,451,867	3,601,200	3,601,200
Total	School Fund	3,660,966	3,466,055	3,451,867	3,601,200	3,601,200
Total	School Fund	3,660,966	3,466,055	3,451,867	3,601,200	3,601,200
255 255-541	Pass Thru Grant Fund Community Services					
255-541-58000	Grants					
255-12-541-581 ⁻	15 CDBG-Training for Tomorrow	35,081	0	0	0	0
255-12-541-581	17 CDBG Land Use Planning Grant 14.228	70,369	59,690	81,251	0	0
Total	Grants	105,450	59,690	81,251	0	0
Total	Community Services	105,450	59,690	81,251	0	0
Total	Pass Thru Grant Fund	105,450	59,690	81,251	0	251 ⁰



BondFund -301




Account Nu	mber	2013 Actuals	2014 Budget	2014 Year End Est.	2015 Recommended	2015 Appropriated
301 301-41000	Bond Fund Taxes					
301-94-4161 301-94-4161		64,292 492,584	50,328 254,150	1,408,289 254,207	50,591 254,192	50,591 254,192
Total	Taxes	556,876	304,478	1,662,496	304,783	304,783
301-48000	Other Revenue					
301-91-4812	1 Lease Payments - CBBF	460,765	100,950	100,950	38,000	38,000
301-96-4841	2 Energy Savings from GR	179,599	124,995	124,995	128,995	128,995
Total	Other Revenue	640,364	225,945	225,945	166,995	166,995
301-49000	Interest, Transfers & Loan Proceed	ls				
301-95-4911	1 Bank Interest - Bond Fund	39	200	200	0	0
301-95-49112	2 Interest on Investments - Bond	60,858	0	0	0	0
301-96-4910	O Transfers from Other Funds	2,566,225	2,870,022	2,758,845	2,549,649	2,549,649
Total	Interest, Transfers & Loan Pro	2,627,122	2,870,222	2,759,045	2,549,649	2,549,649
Total	Bond Fund	3,824,362	3,400,645	4,647,486	3,021,427	3,021,427

Account Number		2013 Actuals	2014 Budget	2014 Year End Est.	2015 Recommended	2015 Appropriated
301	Bond Fund					
301-641	Courts Building					
301-641-57000	Other					
	Principal - Courts Building	550,000	570,000	570,000	34,500	34,500
	! Interest - Courts Building	23,900	12,700	12,700	3,500	3,500
301-81-641-57793	3 Trustee Fees - Courts Building	2,500	2,500	2,500	0	0
Total C	Other	576,400	585,200	585,200	38,000	38,000
Total C	Courts Building	576,400	585,200	585,200	38,000	38,000
301-642	Public Service Center Bond					
301-642-57000	Other					
301-81-642-57791	·	460,000	470,000	470,000	480,000	480,000
301-81-642-57792		801,476	742,955	789,648	553,582	553,582
301-81-642-57793	3 Trustee Fees - PSC	2,000	2,000	2,000	2,000	2,000
Total (Other	1,263,476	1,214,955	1,261,648	1,035,582	1,035,582
301-642-59000	Transfers					
301-81-642-59901	Transfer from PSC to Other Funds	1,376,311	0	0	0	0
Total T	ransfers	1,376,311	0	0	0	0
Total F	Public Service Center Bond	2,639,787	1,214,955	1,261,648	1,035,582	1,035,582
301-643	Jamestown NID					
301-643-57000	Other					
301-81-643-57791	Principal - Jamestown NID	360,000	535,000	535,000	540,000	540,000
	Interest - Jamestown NID	645,555	538,348	538,348	528,175	528,175
301-81-643-57793	3 Trustee Fees - Jamestown NID	3,000	3,000	3,000	3,000	3,000
Total C	Other	1,008,555	1,076,348	1,076,348	1,071,175	1,071,175
Total J	amestown NID	1,008,555	1,076,348	1,076,348	1,071,175	1,071,175
301-644	Wilson Creek NID					
301-644-57000	Other					
301-81-644-57791	Principal - Wilson Creek NID	95,000	125,000	125,000	125,000	125,000
	! Interest - Wilson Creek NID	155,238	129,150	129,150	126,650	126,650
301-81-644-57793	3 Trustee Fees - Wilson Creek NID	0	2,500	0	0	0
Total C	Other	250,238	256,650	254,150	251,650	251,650
Total V	Vilson Creek NID	250,238	256,650	254,150	251,650	251,650
301-648	Energy Performance Bond					
301-648-57000	Other					
301-81-648-57791	Principal - Energy Performance	100,000	105,000	105,000	110,000	110,000
301-81-648-57792	! Interest - Energy Performance	19,225	17,995	18,012	16,995	16,995
301-81-648-57793	3 Trustee Fees - Energy Performance	2,000	2,000	2,000	2,000	2,000
Total C	Other	121,225	124,995	125,012	128,995	128,995
Total E	Energy Performance Bond	121,225	124,995	125,012	128,995	128,995

Account Numb	per	2013 Actuals	2014 Budget	2014 Year End Est.	2015 Recommended	2015 Appropriated
301-649	Dan Kinney Park		<u>_</u>			
301-649-57000	Other					
301-81-649-577 301-81-649-577 301-81-649-577	792 Interest - Dan Kinney	385,000 238,651 2,500-	395,000 229,026 2,500	395,000 229,026 2,500	405,000 219,151 2,500	405,000 219,151 2,500
Total	Other	621,151	626,526	626,526	626,651	626,651
301-649-59000	Transfers					
301-81-649-599	701 Transfer from Dan Kinney to Other Funds	372,265	0	0	0	0
Total	Transfers	372,265	0	0	0	0
Total	Dan Kinney Park	993,416	626,526	626,526	626,651	626,651
Total	Bond Fund	5,589,621	3,884,674	3,928,884	3,152,053	3,152,053

Developmentally Disabled Board Fund



GREENE COUNTY, MISSOURI 2015 BUDGET

Developmentally Disabled Fund


Revenues

DESCRIPTION	2014 Estimate	2015 Projected
Property Tax	2,020,000	2,069,397
Other Revenue	269,851	18,000
TOTAL REVENUE:	2,289,851	2,087,397

EXPENDITURES AND APPROPRIATIONS

Description	2014 Budget	2014 Estimate	Request	2015 Recomm	2015 Approp
Grants Awarded	2,289,851	2,289,851	2,186,656	2,186,656	2,186,656
TOTAL	2,289,851	2,289,851	2,186,656	2,186,656	2,186,656

Springfield-Greene County Library Fund



GREENE COUNTY, MISSOURI 2015 BUDGET

Springfield-Greene County Library

REVENUES

2013-2014 Revised						
DESCRIPTION	Estimate	2014-2015 Estimate				
Taxes	12,116,819	12,002,763				
Intergovernmental						
Other Revenue	1,308,897	1,245,075				
TOTAL REVENUE	: 13,425,716	13,247,838				

OPERATIONS

FY 2014 FY 2014 FY 2015 Budge						
Description	Budget	Year End Estimate	Recomm	Approp		
Personnel	8,375,068	8,357,520	8,421,312	8,421,312		
Library Collections	2,359,971	2,361,766	2,351,586	2,351,586		
Operations/Maintenance	770,202	855,339	691,136	691,136		
Charges/Services	2,650,508	2,666,308	2,636,732	2,636,732		
Other						
TOTAL	14,155,749	14,240,932	14,100,766	14,100,766		

CAPITAL OUTLAY

EXPENDITURES AND APPROPRIATIONS								
	FY 2014	FY 2015 Budget						
Description	Budget	Estimate	Recomm	Approp				
Furniture/Equipment	106,125	112,388	87,350	87,350				
Library Center Intersection								
Computer Equipment	197,000	139,693	187,500	187,500				
Special Projects								
Property Acquisition								
Notes Payable (TAN)								
Debt Service Payment	379,600	379,600	379,360	379,360				
Motor Vehicles								
TOTAL	682,725	631,681	654,210	654,210				

SUMMARY

EXPENDITURES AND APPROPRIATIONS FY 2014 FY 2014 FY 2015 Budget								
Description	Budget	Estimate	Recomm	Approp				
Operations	14,155,749	14,240,932	14,100,766	14,100,766				
Capital Outlay	682,725	631,681	654,210	654,210				
TOTAL	14,838,474	14,872,613	14,754,976	14,754,976				